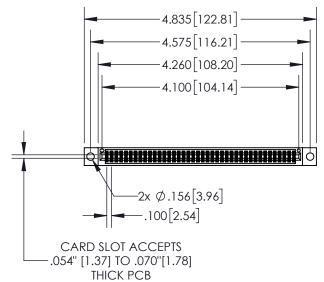
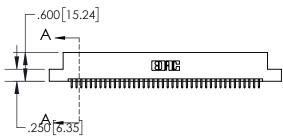
## **Contact Dimensions:** 521-P.C. Tail .025 Sq.(0.64 Sq.) - Tail LG=.150(3.81) .100 (2.54) Contact Spacing x .200 (5.08) Row Spacing





- 845/895 SERIES HIGH TEMP CARD EDGE CONNECTOR PART NUMBER: 895-080-521-204
- YOUR CONNECTION TO QUALITY & SERVICE

	ACAD REFERENCE NO. 845-ENG-MASTER		
	DRAWN: R.STA.MONICA	DATE:MAY.16/2017	
	CHECKED:	DATE:	
	SCALE: 1:2	SHEET 1 OF 2	
)	DRAWING NUMBER	ISSUE	

**-**.200 [5.08]

.330[8.38] **CARD SLOT** 

.370 9.40

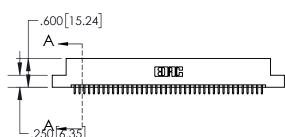
**SECTION A-A** 

.160 4.06

POINT OF CONTACT 1

845-ENG-MASTER

4.835[122.81]
4.575[116.21]
4.260[108.20]
4.100[104.14]
<u> </u>
2x Ø.156[3.96] 100[2.54]
CARD SLOT ACCEPTS054" [1.37] TO .070"[1.78] THICK PCB



INSULATOR MATERIAL: THERMOPLASTIC, UL 94V-0

CONTACT MATERIAL; COPPER TIN ALLOY
CONTACT PLATING: GOLD ON THE MATING AREA, TIN PLATING
ON THE CONTACT TAILS, NICKEL UNDERPLATE







- INSULATOR MATERIAL: THERMOPLASTIC POLYESTER, UL 94V-0 DAP MATERIAL AVAILABLE UPON REQUEST
- CONTACT MATERIAL; COPPER ALLOY

CONTACT PLATING: GOLD ON THE MATING AREA, TIN PLATING ON THE CONTACT TAILS, NICKEL UNDERPLATE

## 845/895 SERIES HIGH TEMP CARD EDGE CONNECTOR CONTACT CODE 555,556,558,559,560 DIMENSIONS

YOUR CONNECTION TO QUALITY & SERVICE

	ACAD REFERENCE NO	. 845-ENG-MASTER
	DRAWN: R.STA.MONICA	DATE:MAY.16/2017
	CHECKED:	DATE:
	SCALE: 1:1	SHEET 2 OF 2
D	DRAWING NUMBER	ISSUE

845-ENG-MASTER