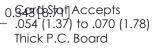
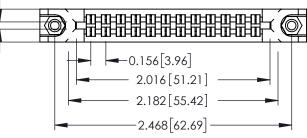
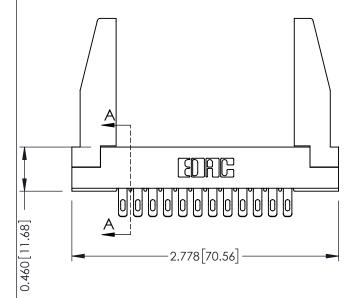
Mounting Option 78-In-Line Card Guides **Contact Detail**

555-Extender Board Bend (Code 500 Contacts) .156 [3.96] Contact Spacing x .140 [3.56] Row Spacing







0.295[7.49] Card Slot 0.090[2.29] Point of Contact

305 ENG MASTER

305 / 315 / 355 Card Edge Connector Part Number: 315-024-555-278

YOUR CONNECTION TO QUALITY & SERVICE

J.LEE DATE: SEPT. 21/09 NTS SHEET 1 OF 2 305 Assembly

See Accompanying Page for:

Mounting Options

