

ASPI-F1010

Request Samples (>)



Check Inventory (>)



11.9 x 11.0 x 9.7 mm **RoHS/RoHS II Compliant** MSL Level = 1

Features

- Shielded construction
- Soft saturation
- Low DCR, High Efficiency
- Designed for switching frequencies between 100KHz-2MHz

Applications

- Body electronics and comfort system
- Infotainment and entertainment
- Electric vehicles
- Lighting
- Solar inverters and power
- Industrial and robotics
- Medium and high power switch mode power supplies.

Electrical Specifications

Part Number	Inductance	Tolerance	DC Resistance	Saturation Current	Temperature Rise Current	Electrode Length
	0.1MHz/0.1V		Max	Max	Тур	±5%
Units	μH	%	m Ω	A	A	mm
Symbol	L		DCR (Max)	Isat	Irms	D
ASPI-F1010-2R2	2.2	M	2.8	29.0	32.0	9.3
ASPI-F1010-3R3	3.3	M	4.10	23.4	25.0	9.3
ASPI-F1010-4R7	4.7	M	5.70	21.4	24.0	9.3
ASPI-F1010-5R6	5.6	M	7.20	19.6	21.2	9.3
ASPI-F1010-6R8	6.8	M	8.90	18.5	18.5	9.0
ASPI-F1010-8R2	8.2	M	12.40	16.3	17.1	9.0
ASPI-F1010-100	10	M	13.75	14.6	15.5	9.0
ASPI-F1010-150	15	M	19.30	12.5	13.8	9.0

Test Conditions

Isat: DC current at which the inductance drops 30% from its value without current.

Irms: DC current that causes the temperature rise (ΔT, approximate 40 °C) from 20 °C ambient

Operating Temperature: $-40^{\circ}\text{C} \sim +125^{\circ}\text{C}$ (including self-temperature rise) **Storage Condition:** $-10^{\circ}\text{C} \sim +40^{\circ}\text{C}$ (in original packaging) and R.H. 60 max

Operating Voltage: 40V (across inductor)

ASPI-F1030 Series is RoHS Compliant and Pb free

MSL level: 1





ASPI-F1010

Request Samples (>)

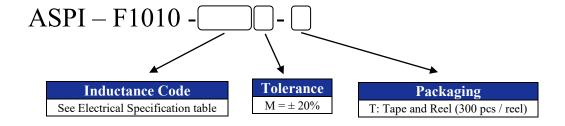


Check Inventory (>)

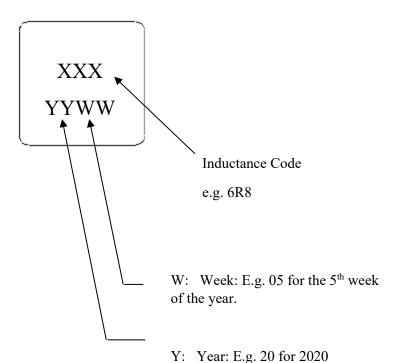


11.9 x 11.0 x 9.7 mm **RoHS/RoHS II Compliant** MSL Level = 1

Part Number Identification



Marking



Marking Method = Ink Marking





ASPI-F1010

Request Samples (>)

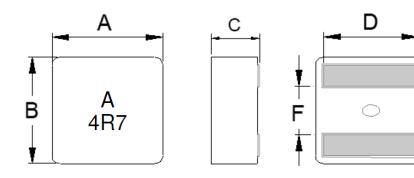


Check Inventory (>)

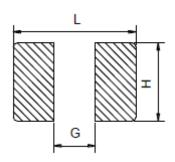


11.9 x 11.0 x 9.7 mm RoHS/RoHS II Compliant MSL Level = 1

Mechanical Dimensions



Series	A	В	C	D	E	F
ASPI-F1010	11.9 ± 0.3	11.0 ± 0.3	9.7 ± 0.3	Refer to Electrical spec table	2.4 ± 0.2	4.4 ± 0.3



L	G	Н	
10.5 Ref.	3.7 Ref.	11.0 Ref.	

Dimensions: mm





ASPI-F1010

Request Samples (>)

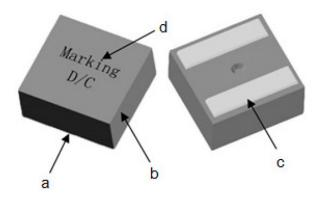


Check Inventory (>)



11.9 x 11.0 x 9.7 mm RoHS/RoHS II Compliant MSL Level = 1

Materials



	Components	Material
a	Core	Alloy powder
b	Wire	220 deg. C Flat Wire
с	Solder	100% Pb free solder
d	Ink	Halogen-free ketone





ASPI-F1010

Request Samples (>)

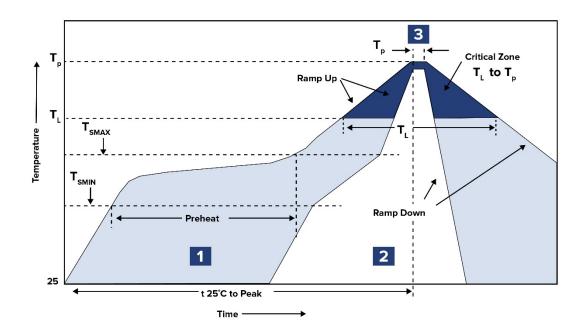


Check Inventory (>)



11.9 x 11.0 x 9.7 mm RoHS/RoHS II Compliant MSL Level = 1

Reflow Profile



Zone	Description	Temperature	Times
1	Preheat	$\begin{split} T_{SMIN} \sim T_{SMAX} \\ 150^{\circ}C \sim 200^{\circ}C \end{split}$	$60 \sim 180 \; \text{sec.}$
2	Reflow	T _L 217°C	$60 \sim 150 \text{ sec.}$
3	Peak heat	Т _Р 260°С	10 sec. MAX





ASPI-F1010

Request Samples (>)



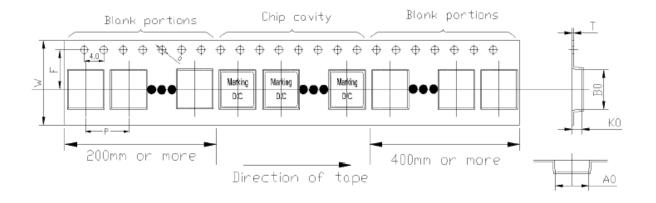
Check Inventory (>)



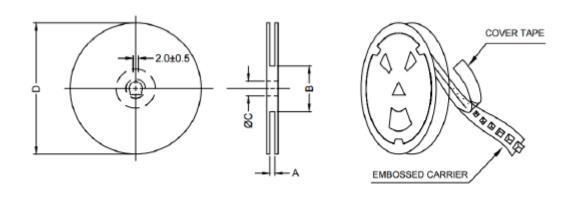
11.9 x 11.0 x 9.7 mm **RoHS/RoHS II Compliant** MSL Level = 1

Packaging

Tape & Reel: 300 pcs/reel



W	F	P	D	\mathbf{A}_0	\mathbf{B}_0	T	\mathbf{K}_0
24.0 ± 0.3	11.5 ± 0.1	16.0 ± 0.1	1.5±0.1	12.4 ± 0.1	11.5 ± 0.1	0.35 ± 0.05	10.3 ± 0.1



A B		C	D
24.4+2/-0	100 ± 2	13.0+0.5/-0.2	330

ATTENTION: Abracon LLC's products are COTS - Commercial-Off-The-Shelf products; suitable for Commercial, Industrial and, where designated, Automotive Applications. Abracon's products are not specifically designed for Military, Aviation, Aerospace, Life-dependent Medical applications or any application requiring high reliability where component failure could result in loss of life and/or property. For applications requiring high reliability and/or presenting an extreme operating environment, written consent and authorization from Abracon LLC is required. Please contact Abracon LLC for more information.

