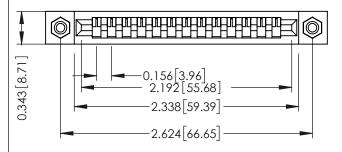
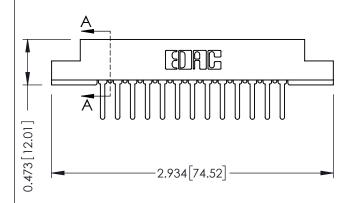
THIS IS A C.A.D. GENERATED DRAWING DO NOT MAKE MANUAL REVISIONS TO MASTER.



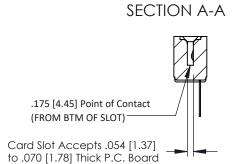
ORIGINAL





See Accompanying Pages for:

- **Contact Bend Details**
- **Mounting Options**



307 / 357 Card Edge Connector Part Number: 357-013-427-108



EDAC INC TORONTO, ONTARIO CANADA

THESE DRAWINGS AND SPECIFICATIONS ARE THE PROPERTY OF EDAC INC.,AND SHALL NOT BE REPRODUCED,OR COPIED OR USED AS THE BASIS FOR THE MANUFACTURE OR SALE OF APPARATUS WITHOUT WRITTEN PERMISSION.

ACAD REFERENCE NO.	307 ENG MASTER	
DRAWN: J.LEE	DATE: AUG. 11/09	
CHECKED:	DATE:	
SCALE: NTS	SHEET	1 OF 3
DRAWING NUMBER		ISSUE
307 Assembly		1



