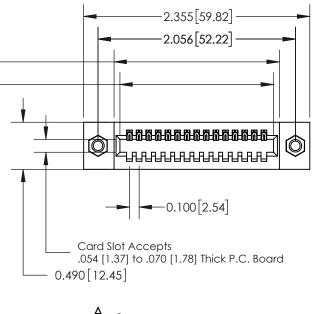
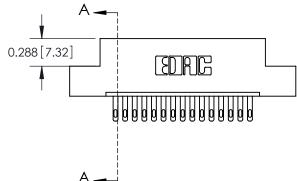
**Mounting Option** 07-M3-0.5 Metric Threaded Inserts **Contact Detail** 

500-Wire Hole .050x.025(1.27x0.64) - Tail LG=.260(6.60) .100 [2.54] Contact Spacing x .300 [7.62] Row Spacing





**See Accompanying Page for: Mounting Options** 

325 Card Edge Connector
Part Number: 325-015-500-107

YOUR CONNECTION TO QUALITY & SERVICE

	ACAD REFERENCE NO	325 ENG MASTER			
	DRAWN: J.LEE	DATE: OCT. 06/09			
	CHECKED:	DATE:			
D ED	SCALE: NTS	SHEET 1 OF 2			
	DRAWING NUMBER	ISSUE			
S	325 Assembly	1			

0.600[15.24] **SECTION A-A** 

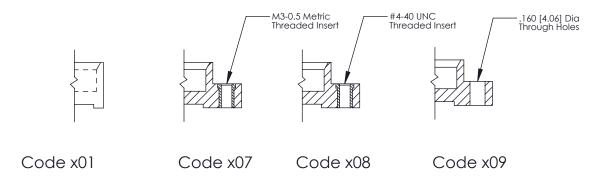
THIS IS A C.A.D. GENERATED DRAWING
DO NOT MAKE MANUAL REVISIONS TO MASTER.



SSUE NUMBER

DRIGINAL

1



	325 Card Edge Connector			ACAD REFERENCE NO. 325 ENG MASTER			
Mounting Options		DRAWN:	J.LEE	DATE: O	CT. 06/09		
	Moorning Ophons		CHECKED:		DATE:		
YOUR CONN	EDAC INC	THESE DRAWINGS AND SPECIFICATIONS	SCALE:	NTS	SHEET 2	2 OF 2	
	TORG	TORONTO, ONTARIO	ARE THE PROPERTY OF EDAC INC.,AND SHALL NOT BE REPRODUCED,OR COPIED OR USED AS THE BASIS FOR THE	DRAWING	NUMBER		ISSUE
	CANADA CANADA	MANUFACTURE OR SALE OF APPARATUS	3	25 Assembly		1	