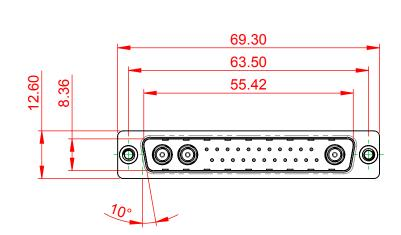


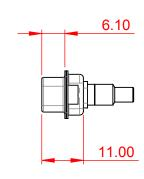
THIS IS A C.A.D. GENERATED DRAWING DO NOT MAKE MANUAL REVISIONS TO MASTER.



ISSUE NUMBER ORIGINAL

(1)



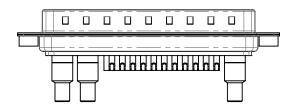


NOTES:

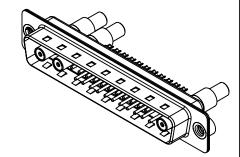
MATERIAL:

HOUSING: THERMOPLASTIC POLYESTER, UL94V-0 SHELL: STEEL, Sn or Ni PLATED CONTACT: COPPER ALLOY SEE ORDERING GUIDE FOR PLATING

OPERATING TEMPERATURE: -55°C ~ 125°C



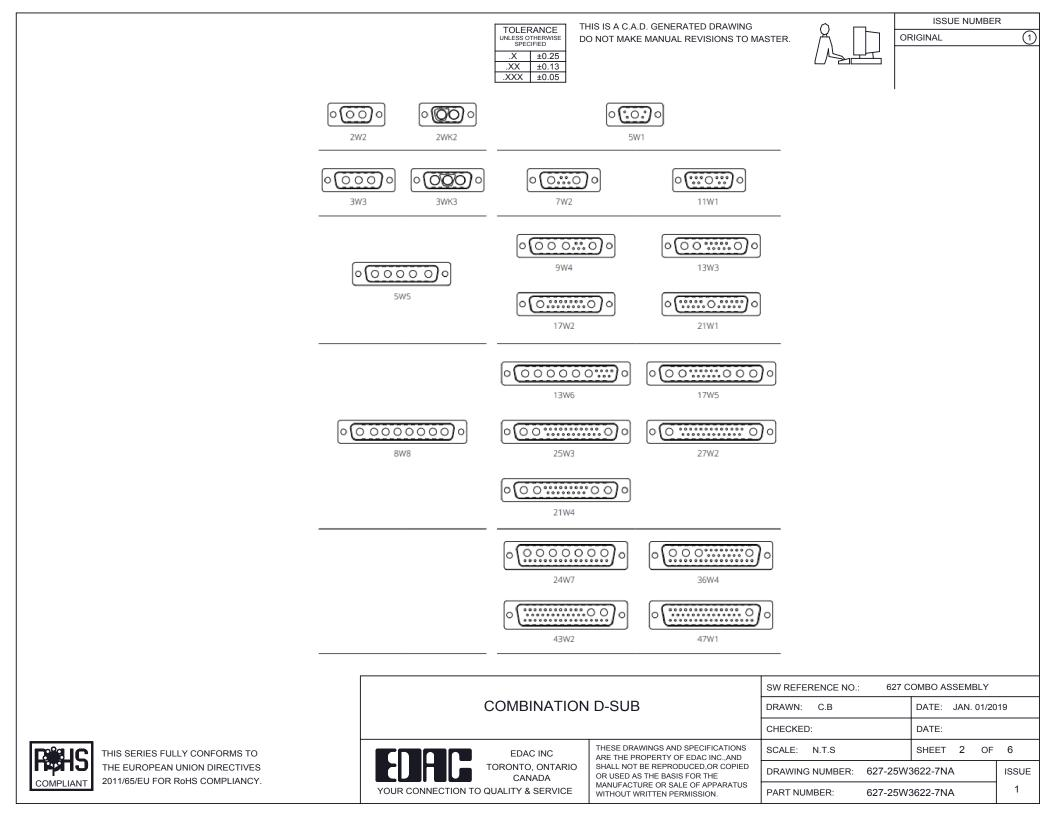
SIGNAL CONTACT CURRENT RATING: 5A PER CONTACT SIGNAL CONTACT RESISTANCE: 10mQ MAX. INSULATOR RESISTANCE: 5000MΩ min. DIELECTRIC WITHSTANDING VOLTAGE: 1000V AC rms



COMBINATION	COMBINATION D-SUB		DATE: JAN. 01/20	19
			DATE:	
EDAC INC TORONTO, ONTARIO CANADA	THESE DRAWINGS AND SPECIFICATIONS ARE THE PROPERTY OF EDAC INC.,AND SHALL NOT BE REPRODUCED,OR COPIED OR USED AS THE BASIS FOR THE MANUFACTURE OR SALE OF APPARATUS WITHOUT WRITTEN PERMISSION.	SCALE: (IN C.A.D. 1:1)	SHEET 1 OF	4
		DRAWING NUMBER: 627-25W3622-7NA		ISSUE
YOUR CONNECTION TO QUALITY & SERVICE		PART NUMBER: 627-25W	3622-7NA	1



THIS SERIES FULLY CONFORMS TO THE EUROPEAN UNION DIRECTIVES 2011/65/EU FOR RoHS COMPLIANCY.



THIS IS A C.A.D. GENERATED DRAWING TOLERANCE UNLESS OTHERWISE SPECIFIED DO NOT MAKE MANUAL REVISIONS TO MASTER. .X ±0.25 .XX ±0.13 .XXX ±0.05



(1)

1

627-25W3622-7NA



5W5 Male

5W5 Female

3W3 / 3WK3

8W8 Male

5W1 Male/Female

7W2 Male/Female





21W4 Male/Female

47.05 23.53 - 14.49 - 14.49		33.30 8.86 1.39 9 9 9 9 9 9 9 		31.75 31.75 31.75 31.75 31.75 4 4 4 4 4 4 4 4 4 4 4 4 4 4 4 4 4 4 4	- Bere
		11W1 Male/Female	27W2 Male/Femal	е	
47.06 23.03 14.48 14.48 90 95 95 95 95 95 95 95 95 95 95	8W8 Female	17W2 Male/Female	2270 16.52 1.05		-
CURRENT RATING 10A / 2.2 20A / 3.3 30A / 3.7 40A / 4.2	<i>β/ Φ</i> Α			47.05 23.05 23.05 23.05 23.05 23.05 23.05 23.05 25.05	•
				OMBO ASSEMBLY	
COMBINATION D-SUB		ATION D-SUB	DRAWN: C.B CHECKED:	DATE: JAN. 01/201 DATE:	9
THIS SERIES FULLY CONFORMS TO		THESE DRAWINGS AND SPECIFICATIONS	SCALE: N.T.S	SHEET 3 OF	4
		NTARIO SHALL NOT BE REPRODUCED, OR COPIED	DRAWING NUMBER: 627-25W	L	ISSUE

2011/65/EU FOR RoHS COMPLIANCY. COMPLIANT



CANADA YOUR CONNECTION TO QUALITY & SERVICE

OR USED AS THE BASIS FOR THE MANUFACTURE OR SALE OF APPARATUS WITHOUT WRITTEN PERMISSION.

PART NUMBER:

THIS IS A C.A.D. GENERATED DRAWING TOLERANCE UNLESS OTHERWISE SPECIFIED DO NOT MAKE MANUAL REVISIONS TO MASTER. .X ±0.25



25W3 Female

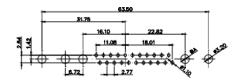
36W4 Female



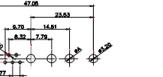
9W4 Male

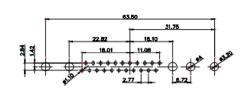


25W3 Male

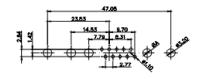


47.02 23.53 14,51 9.70 7.79 김 영



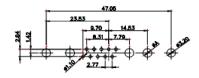


13W3 Male



36W4 Male

20.70 30.50 13.72 16.62 김 원 2.77

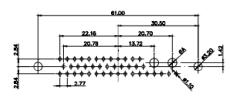




13W6 Male



43W2 Male





.XX ±0.13 .XXX ±0.05

9W4 Female

13W3 Female



43W2 Female

47W1 Female

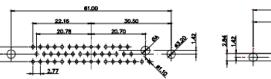


17W5 Male

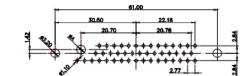
COMPLIANT



47W1 Male







			SW REFERENCE NO.: 627 COMBO ASSEMBLY		
	COMBINATION	DRAWN: C.B	DATE: JAN. 01/20	19	
			CHECKED:	DATE:	
THIS SERIES FULLY CONFORMS TO THE EUROPEAN UNION DIRECTIVES 2011/65/EU FOR RoHS COMPLIANCY.	EDAC INC TORONTO, ONTARIO CANADA YOUR CONNECTION TO QUALITY & SERVICE	THESE DRAWINGS AND SPECIFICATIONS ARE THE PROPERTY OF EDAC INC.,AND SHALL NOT BE REPRODUCED,OR COPIED OR USED AS THE BASIS FOR THE MANUFACTURE OR SALE OF APPARATUS WITHOUT WRITTEN PERMISSION.	SCALE: N.T.S	SHEET 4 OF	4
			DRAWING NUMBER: 627-25W	3622-7NA	ISSUE
			PART NUMBER: 627-25W	3622-7NA	1









