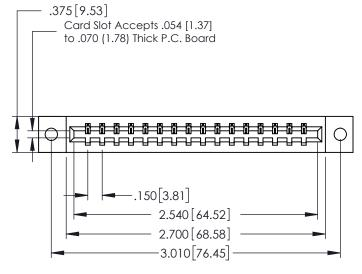
Mounting Option

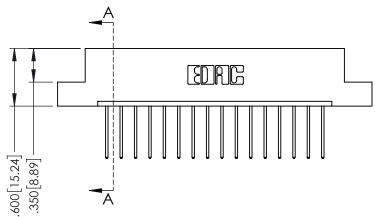
02-.128 (3.25) Dia. Mounting Holes

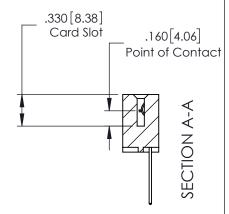
Contact Detail

540-Wire Wrap .025 Sq.(0.64 Sq.) - Tail LG=.560(14.22) .150 [3.81] Contact Spacing x .200 [5.08] Row Spacing









379 Series Card Edge Connector Part Number: 379-016-540-102

See Accompanying Page for: Bend Detail

Mounting Options

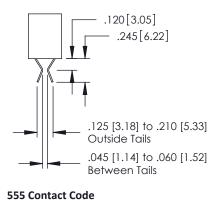
YOUR CONNECTION TO QUALITY & SERVICE

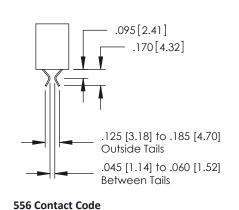
ACAD REFERENCE NO. 379 ENG MASTER						
DRAWN: J.LEE	DATE: OCT. 14/09					
CHECKED:	DATE:					
SCALE: NTS	SHEET 1 OF 3					
DRAWING NUMBER	ISSUE					

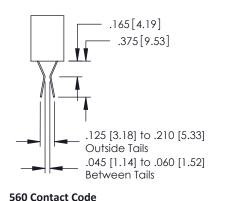
379 Assembly



1







379 Series Card Edge	e Connector
Contact Bend Detai	I

YOUR CONNECTION TO QUALITY & SERVICE

CANADA

WITHOUT WRITTEN PERMISSION.

	ACAD REFERENCE NO	. 379 ENG MASTER			
	DRAWN: J.LEE	DATE: OCT. 14/09			
	CHECKED:	DATE:			
	SCALE: NTS	SHEET 2 OF 3			
D ED	DRAWING NUMBER	ISSUE			

379 Assembly

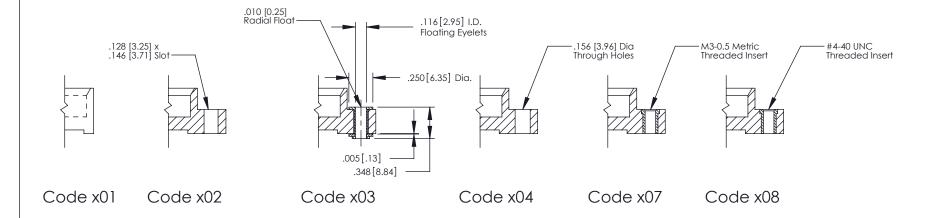
THIS IS A C.A.D. GENERATED DRAWING DO NOT MAKE MANUAL REVISIONS TO MASTER



1220F MOMBER

ORIGINAL

1



379 Series Card Edge Connector Mounting Options		ACAD REFERENCE NO. 379 ENG MASTER				
		DRAWN:	J.LEE	DATE: OCT. 14/09		
		CHECKED:		DATE:		
		THESE DRAWINGS AND SPECIFICATIONS ARE THE PROPERTY OF EDAC INC.,AND SHALL NOT BE REPRODUCED,OR COPIED OR USED AS THE BASIS FOR THE MANUFACTURE OR SALE OF APPARATUS WITHOUT WRITTEN PERMISSION.	SCALE:	NTS	SHEET :	3 OF 3
	TORONTO, ONTARIO		DRAWING	NUMBER		ISSUE
YOUR CONNECTION TO (CANADA		3	379 Assembly		1