#### **Mounting Option**

02-.128 (3.25) Dia. Mounting Holes

#### **Contact Detail**

560-Extender Board Bend (Code 522 Contacts)

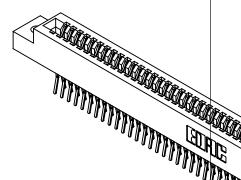
.100 [2.54] Contact Spacing x .140 [3.56] Row Spacing

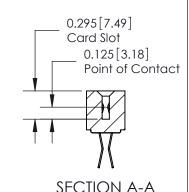
THIS IS A C.A.D. GENERATED DRAWING

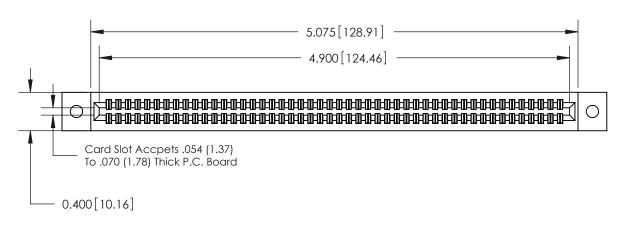


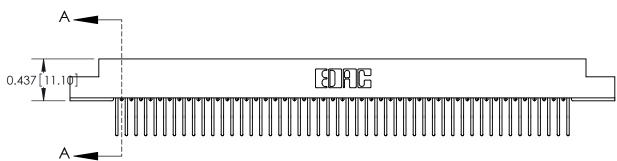
ISSUE NUMBER

ORIGINAL









# See Accompanying Pages for:

- Contact Bend Details
- Mounting Options
- Features and Specifications

341/391 Series Card Edge Connector Part Number: 391-096-560-202

EDAC INC TORONTO, ONTARIO CANADA

YOUR CONNECTION TO QUALITY & SERVICE

THESE DRAWINGS AND SPECIFICATIONS
ARE THE PROPERTY OF EDAC INC.,AND
SHALL NOT BE REPRODUCED,OR COPIE
OR USED AS THE BASIS FOR THE
MANUFACTURE OR SALE OF APPARATUS
WITHOUT WRITTEN PERMISSION.

| ACAD REFERENCE NO. 341 ENG MASTER |                          |  |  |  |
|-----------------------------------|--------------------------|--|--|--|
| DRAWN: J.LEE                      | DATE: <b>SEPT. 03/09</b> |  |  |  |
| CHECKED:                          | DATE:                    |  |  |  |
| SCALE: NTS                        | SHEET 1 OF 3             |  |  |  |
| DRAWING NUMBER                    | ISSUE                    |  |  |  |

VING NUMBER ISSUE

341 Assembly 1

DRIGINAL

1

## **Bend Detail**







## **Mounting Options**



| 341/391 Series Card Edge Connector<br>Bend Detail and Mounting Options |   | ACAD REFERENCE NO. 341 ENG MASTER |          |                          |  |  |
|--|---|-----------------------------------|----------|--------------------------|--|--|
|  |   | DRAWN: J.LEE                      | DATE: SE | DATE: <b>SEPT. 03/09</b> |  |  |
|  |   | CHECKED:                          | DATE:    |                          |  |  |
| EDAC INC   | ARE THE PROPERTY OF EDAC INC.,AND SHALL NOT BE REPRODUCED,OR COPIED OR USED AS THE BASIS FOR THE MANUFACTURE OR SALE OF APPARATUS | SCALE: NTS                        | SHEET 2  | 2 OF 3                   |  |  |
| TORONTO, ONTARIO   |   | DRAWING NUMBER                    |          | ISSUE                    |  |  |
| YOUR CONNECTION TO QUALITY & SERVICE                                   |   | 341 Assembly                      |          | 1                        |  |  |

ISSUE NUME

ORIGINA

### **Features**

- UL Recognized
- .100 (2.54) Contact Spacing x .140 (3.56) Row Spacing
- Accepts .062 (1.57) Nominal Thickness P.C. Board
- Low Profile Insulator Body .437 (12.01)
- Contact Termination Options include P.C. Tail, Wire Hole, and Extender Board Bends
- Single or Dual Row Configurations
- Variety of Mounting Options
- Accepts Between Contact and In-Contact Polarizing Keys

### **Specifications**

- Insulator Material: Thermoplastic Polyester, UL 94V-0
- Contact Material: Copper, Nickel, Tin Alloy CA-725
- Contact Plating: Gold on the Mating Area, Tin on the Contact Tails, Nickel Underplate
- Current Rating: 3 Amperes Continuous
- Contact Resistance: 10 Milliohms Maximum
- Dielectric Withstanding Voltage: 1200 V AC rms at Sea Level Between Adjacent Contacts
- Insulation Resistance: 5000 Megohms Minimum
- Operating Temperature: -65 to +105 Degrees C
- Insertion Force: 16 oz (4.45 N) Maximum per Contact Pair when Tested with a .070 (1.78) Thick Gauge
- Withdrawal Force: 1 oz (0.28 N) Minimum per Contact Pair when Tested with a .054 (1.37) Thick Gauge

| 341/391 Series Card Edge Connector<br>Features and Specifications |   | ACAD REFERENCE NO. 341 ENG MASTER |             |                          |        |
|---|---|-----------------------------------|-------------|--------------------------|--------|
|   |   | DRAWN:                            | J.LEE       | DATE: <b>SEPT. 03/09</b> |        |
|   |   | CHECKED:                          |             | DATE:                    |        |
| COOO EDAC INC   | THESE DRAWINGS AND SPECIFICATIONS ARE THE PROPERTY OF EDAC INC.,AND SHALL NOT BE REPRODUCED,OR COPIED OR USED AS THE BASIS FOR THE MANUFACTURE OR SALE OF APPARATUS WITHOUT WRITTEN PERMISSION. | SCALE:                            | NTS         | SHEET :                  | 3 OF 3 |
| TORONTO, ONTARIO  |   | DRAWING                           | NUMBER      |                          | ISSUE  |
| YOUR CONNECTION TO QUALITY & SERVICE                              |   | 3                                 | 41 Assembly |                          | 1      |