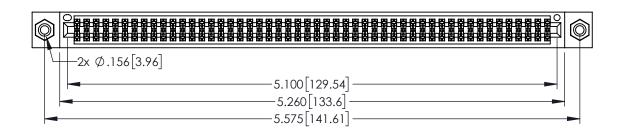
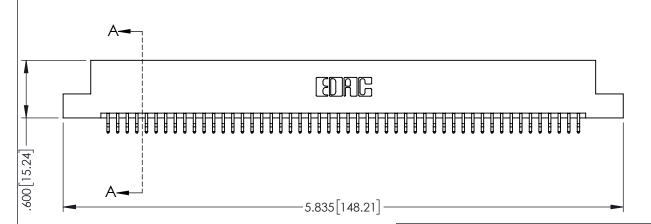
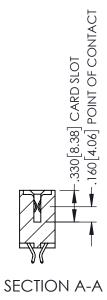
Contact Dimensions: 556-Extender Board Bend (Code 520 Contacts) See Sheet 2 for Contact Code 555, 556, 558, 559, 560 Dimensions

1







INSULATOR MATERIAL: THERMOPLASTIC PBT BLACK, UL 94V-0

CONTACT MATERIAL; COPPER TIN ALLOY CONTACT PLATING: GOLD ON THE MATING AREA, TIN PLATING ON THE CONTACT TAILS, NICKEL UNDERPLATE

345/395 SERIES CARD EDGE CONNECTOR
PART NUMBER: 395-100-556-208



YOUR CONNECTION TO QUALITY & SERVICE WITHOUT WRITTEN PERMISSION.

NNECTOR	ACAD REFERENCE NO. 345-ENG-MASTER			
	DRAWN: R.	STA.MONICA	DATE:MA	Y.16/2017
	CHECKED:		DATE:	
SE DRAWINGS AND SPECIFICATIONS THE PROPERTY OF EDAC INCAND	SCALE:	1:1	SHEET 1	OF 2
L NOT BE REPRODUCED, OR COPIED USED AS THE BASIS FOR THE	DRAWING N	NUMBER		ISSUE
JEACTURE OR SALE OF APPARATUS	345-	-ENG-MASTER		1









**Contact Code 558** 

Contact Code 559

Contact Code 560

INSULATOR MATERIAL: THERMOPLASTIC POLYESTER, UL 94V-0

DAP MATERIAL AVAILABLE UPON REQUEST

CONTACT MATERIAL; COPPER ALLOY CONTACT PLATING: GOLD ON THE MATING AREA, TIN PLATING ON THE CONTACT TAILS, NICKEL UNDERPLATE

345/395 SERIES CARD EDGE CONNECTOR CONTACT CODE 555,556,558,559,560 DIMENSIONS

YOUR CONNECTION TO QUALITY & SERVICE

ACAD REFERENCE NO. 345-ENG-MASTER DATE:MAY.16/2017 DRAWN: R.STA.MONICA 1:1 SHEET 2 OF 2

345-ENG-MASTER