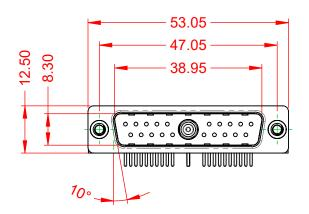
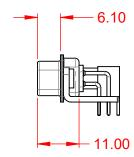
TOLERANCE UNLESS OTHERWISE SPECIFIED .X ±0.25 .XX ±0.13 .XXX ±0.05

THIS IS A C.A.D. GENERATED DRAWING DO NOT MAKE MANUAL REVISIONS TO MASTER.



ISSUE NUMBER ORIGINAL





NOTES:

MATERIAL:

HOUSING: THERMOPLASTIC POLYESTER, UL94V-0

SHELL: STEEL, TIN PLATED

CONTACT: COPPER ALLOY, 30µ" GOLD PLATED

OPERATING TEMPERATURE: -55°C ~ 125°C

POWER/CO-AX CONTACT RATING: 75Ω (IMPEDANCE)

(IF PRESENT)

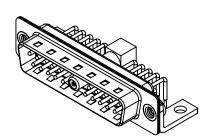
SIGNAL CONTACT CURRENT RATING: 5A PER CONTACT

SIGNAL CONTACT RESISTANCE: 10mΩ MAX.

INSULATOR RESISTANCE: 5000MΩ min.

DIELECTRIC

WITHSTANDING VOLTAGE: 1000V AC rms



| - 10.67 | |
|---------|--|
| | |
| | |

COMBINATION D-SUB



EDAC INC TORONTO, ONTARIO CANADA

THESE DRAWINGS AND SPECIFICATIONS ARE THE PROPERTY OF EDAC INC..AND SHALL NOT BE REPRODUCED, OR COPIED OR USED AS THE BASIS FOR THE MANUFACTURE OR SALE OF APPARATUS WITHOUT WRITTEN PERMISSION.

| SW REFERENCE NO.: 629 C | 629 COMBO ASSEMBLY | | | | |
|-------------------------|--------------------|--|--|--|--|
| DRAWN: C.B | DATE: JAN. 01/2019 | | | | |
| CHECKED: | DATE: | | | | |
| SCALE: (IN C.A.D. 1:1) | SHEET 1 OF 2 | | | | |
| DRAWING NUMBER: 629-21W | 1640-7TC ISSUE | | | | |

629-21W1640-7TC

PART NUMBER:



THIS SERIES FULLY CONFORMS TO THE EUROPEAN UNION DIRECTIVES 2011/65/EU FOR RoHS COMPLIANCY.

TOLERANCE UNLESS OTHERWISE SPECIFIED

.X ±0.25 .XX ±0.13 .XXX ±0.05

THIS IS A C.A.D. GENERATED DRAWING DO NOT MAKE MANUAL REVISIONS TO MASTER.



ISSUE NUMBER (1) ORIGINAL

00 2W2

(OO) o 2WK2

o(:o: 5W1

0000 3W3







11W1

0(00000) 5W5

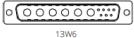




13W3

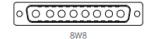


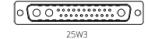






17W5









21W4









43W2

47W1

COMBINATION D-SUB



EDAC INC TORONTO, ONTARIO CANADA

THESE DRAWINGS AND SPECIFICATIONS ARE THE PROPERTY OF EDAC INC..AND SHALL NOT BE REPRODUCED,OR COPIED OR USED AS THE BASIS FOR THE MANUFACTURE OR SALE OF APPARATUS WITHOUT WRITTEN PERMISSION.

| SW REFERENCE NO.: | 629 COMBO ASSEMBLY | | | | | |
|-------------------|--------------------|----------|------|-------|------|----|
| DRAWN: C.B | | DATE: | JAN. | 01/20 | 19 | |
| CHECKED: | DATE: | | | | | |
| SCALE: N.T.S | | SHEET | 2 | OF | 2 | |
| DRAWING NUMBER: | 629-21W/ | 1640-7T0 | ? | | ISSI | IE |

629-21W1640-7TC DRAWING NUMBER: ISSUE PART NUMBER: 629-21W1640-7TC