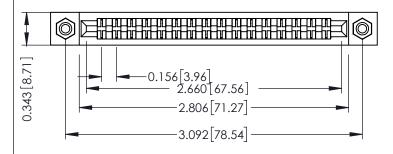
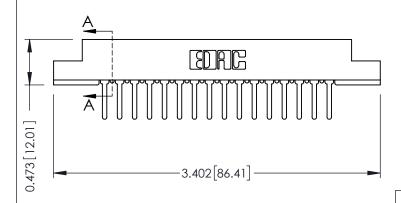
Mounting Option #4-40 Unified Threaded Inserts **Contact Detail**

PC Tail .046x.013(1.17x0.33) - Tail LG=.358(9.09) .156 [3.96] Contact Spacing x .200 [5.08] Row Spacing

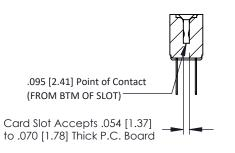




See Accompanying Pages for:

- **Contact Bend Details**
- **Mounting Options**

SECTION A-A



307 / 357 Card Edge Connector
Part Number: 307-032-422-208



307 ENG MASTER J.LEE DATE: AUG. 11/09 SHEET 1 OF 3 NTS 307 Assembly



