

| TOLERANCE UNLESS OTHERWISE SPECIFIED | | |
|--|-------|--|
| .X | ±0.25 | |
| .XX | ±0.13 | |
| .XXX | ±0.05 | |

THIS IS A C.A.D. GENERATED DRAWING DO NOT MAKE MANUAL REVISIONS TO MASTER.



ISSUE NUMBER **ORIGINAL**





MATERIAL:

HOUSING: THERMOPLASTIC POLYESTER, UL94V-0

SHELL: STEEL, Sn or Ni PLATED

CONTACT: COPPER ALLOY SEE ORDERING GUIDE FOR PLATING

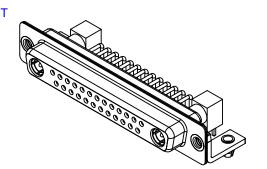
OPERATING TEMPERATURE: -55°C ~ 125°C

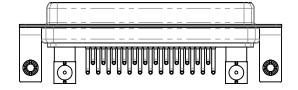


INSULATOR RESISTANCE: $5000M\Omega$ min.

DIELECTRIC

WITHSTANDING VOLTAGE: 1000V AC rms





COMBINATION D-SUB



EDAC INC TORONTO, ONTARIO CANADA

THESE DRAWINGS AND SPECIFICATIONS ARE THE PROPERTY OF EDAC INC..AND SHALL NOT BE REPRODUCED,OR COPIED OR USED AS THE BASIS FOR THE MANUFACTURE OR SALE OF APPARATUS WITHOUT WRITTEN PERMISSION.

| | SW REFERENCE NO.: 630 COMBO ASSEMBLY | | | | | |
|----------|--------------------------------------|--------------------|--|--|--|--|
| | DRAWN: C.B | DATE: JAN. 01/2019 | | | | |
| CHECKED: | | DATE: | | | | |
| | SCALE: (IN C.A.D. 1:1) | SHEET 1 OF 4 | | | | |
| | DRAWING NUMBER: 630-27W2 | 2640-7N3 ISSUE | | | | |

630-27W2640-7N3

PART NUMBER:



THIS SERIES FULLY CONFORMS TO THE EUROPEAN UNION DIRECTIVES 2011/65/EU FOR RoHS COMPLIANCY.

TOLERANCE UNLESS OTHERWISE SPECIFIED

.X ±0.25 .XX ±0.13 .XXX ±0.05

THIS IS A C.A.D. GENERATED DRAWING DO NOT MAKE MANUAL REVISIONS TO MASTER.



ISSUE NUMBER (1) **ORIGINAL**

00000 2W2

(OO) 0 2WK2

0.00

5W1

00000 3W3

000) 0 3WK3

0...0 7W2

(;;;o;;;) o

11W1

000000 5W5

000:::0 9W4

000::::0

13W3

0...... 17W2



000000:::

000:::::000

17W5

00000000 8W8

000:::::0 25W3

13W6



0000000

21W4

0000000 24W7







47W1

COMBINATION D-SUB

YOUR CONNECTION TO QUALITY & SERVICE

EDAC INC TORONTO, ONTARIO CANADA

THESE DRAWINGS AND SPECIFICATIONS ARE THE PROPERTY OF EDAC INC..AND SHALL NOT BE REPRODUCED, OR COPIED OR USED AS THE BASIS FOR THE MANUFACTURE OR SALE OF APPARATUS WITHOUT WRITTEN PERMISSION.

| | SW REFERENCE NO.: 630 COMBO ASSEMBLY | | | |
|---|--------------------------------------|--------------------|--|--|
| | DRAWN: C.B | DATE: JAN. 01/2019 | | |
| | CHECKED: | DATE: | | |
| ; | SCALE: N.T.S | SHEET 2 OF 6 | | |
|) | DRAWING NUMBER: 630-27W2 | 2640-7N3 ISSUE | | |

JΕ PART NUMBER: 630-27W2640-7N3

TOLERANCE UNLESS OTHERWISE SPECIFIED .X ±0.25 .XX ±0.13

.XXX ±0.05

THIS IS A C.A.D. GENERATED DRAWING DO NOT MAKE MANUAL REVISIONS TO MASTER.



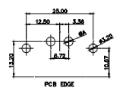
ISSUE NUMBER ORIGINAL

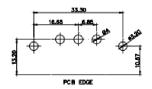
2W2 / 2WK2

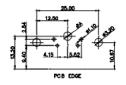
3W3 / 3WK3

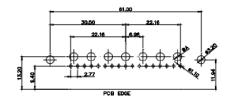
5W1 Male/Female

24W7 Male/Female







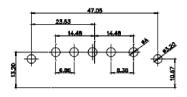


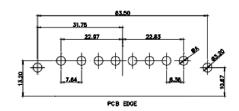
5W5 Male

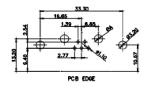
8W8 Male

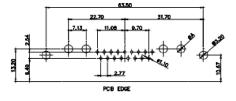
7W2 Male/Female

21W4 Male/Female







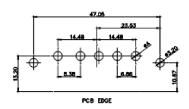


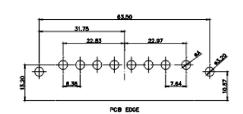
5W5 Female

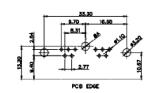
8W8 Female

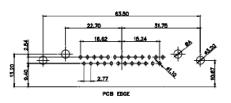
11W1 Male/Female

27W2 Male/Female









17W2 Male/Female

21W1 Male/Female

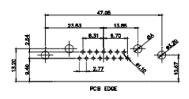


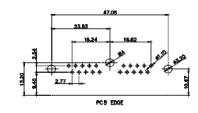
10A / 2.2

20A / 3.3

30A / 3.7

40A / 4.2





COMBINATION D-SUB

EDAC INC TORONTO, ONTARIO CANADA YOUR CONNECTION TO QUALITY & SERVICE

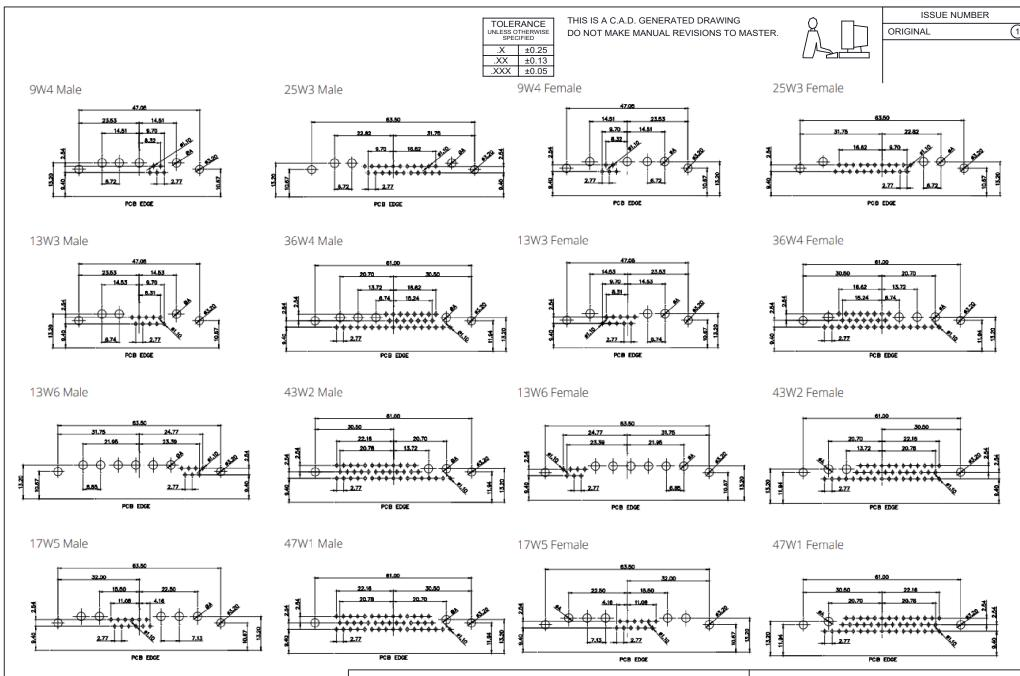
THESE DRAWINGS AND SPECIFICATIONS ARE THE PROPERTY OF EDAC INC..AND SHALL NOT BE REPRODUCED,OR COPIED OR USED AS THE BASIS FOR THE MANUFACTURE OR SALE OF APPARATUS WITHOUT WRITTEN PERMISSION.

| SW REFERENCE NO.: 630 COMBO ASSEMBLY | |
|--------------------------------------|--------------------|
| DRAWN: C.B | DATE: JAN. 01/2019 |
| CHECKED: | DATE: |
| SCALE: N.T.S | SHEET 3 OF 4 |
| DRAWING NUMBER: 620 27M | 22640 7N2 ISSUE |

DRAWING NUMBER: 630-27W2640-7N3 ISSUE PART NUMBER: 630-27W2640-7N3



THIS SERIES FULLY CONFORMS TO THE EUROPEAN UNION DIRECTIVES 2011/65/EU FOR RoHS COMPLIANCY.





THIS SERIES FULLY CONFORMS TO THE EUROPEAN UNION DIRECTIVES 2011/65/EU FOR RoHS COMPLIANCY.

EDAC INC TORONTO, ONTARIO CANADA YOUR CONNECTION TO QUALITY & SERVICE

COMBINATION D-SUB

THESE DRAWINGS AND SPECIFICATIONS ARE THE PROPERTY OF EDAC INC..AND SHALL NOT BE REPRODUCED,OR COPIED OR USED AS THE BASIS FOR THE MANUFACTURE OR SALE OF APPARATUS WITHOUT WRITTEN PERMISSION.

| SW REFERENCE NO.: 630 COMBO ASSEMBLY | | | | | | |
|--------------------------------------|----------|----------|------|-------|-------|---|
| DRAWN: C.B | | DATE: | JAN. | 01/20 | 19 | |
| CHECKED: | | DATE: | | | | |
| SCALE: N.T.S | | SHEET | 4 | OF | 4 | |
| DRAWING NUMBER: | 630-27W2 | 2640-7N3 | 3 | | ISSUE | Ξ |

630-27W2640-7N3

PART NUMBER: