

### GT3-WW

~45° wide beam

### **TECHNICAL SPECIFICATIONS:**

Dimensions Ø 35.0 mm

Height 9 mm

Fastening glue, pin

Colour clear

Box size 300 x 250 x 250 mm

Box weight 4.5 kg

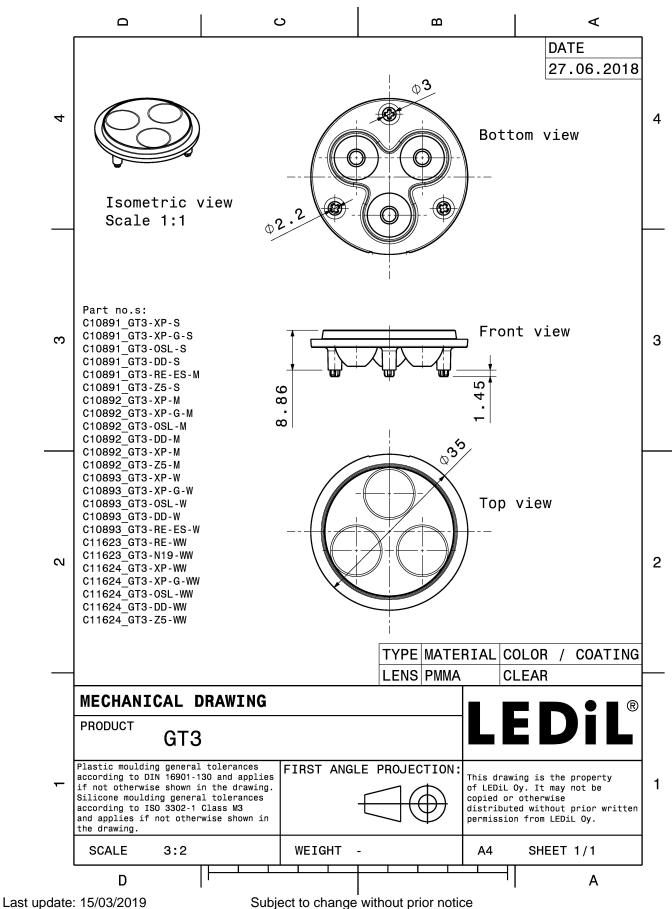
Quantity in Box 864 pcs

ROHS compliant yes 1



#### **MATERIAL SPECIFICATIONS:**

ComponentTypeMaterialColourGT3-WWMulti-lensPMMAclear



### PHOTOMETRIC DATA (MEASURED):

## CREE 💠

LED XB-D
FWHM 38.0°
Efficiency 92 %
Peak intensity 1.400 cd/lm

LEDs/each optic 1 Light colour White Required components:

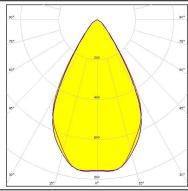


### CREE ÷

LED XP-E
FWHM 61.0°
Efficiency 90 %
Peak intensity 0.760 cd/lm

LEDs/each optic 1
Light colour White
Required components:



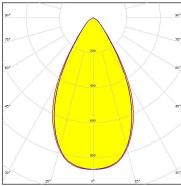


## CREE 💠

LED XP-G
FWHM 59.0°
Efficiency 90 %
Peak intensity 0.860 cd/lm

LEDs/each optic 1 Light colour White Required components:

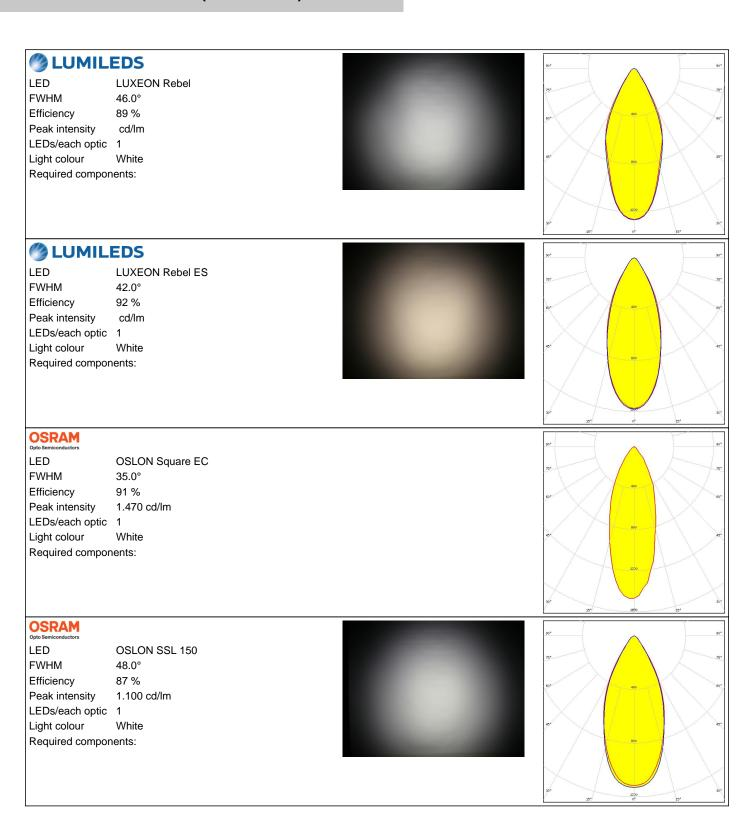




## **DESCRIPTION** LUMILEDS

LED LUXEON A
FWHM 42.0°
Efficiency %
Peak intensity cd/lm
LEDs/each optic 1
Light colour White
Required components:

### PHOTOMETRIC DATA (MEASURED):





### PHOTOMETRIC DATA (MEASURED):



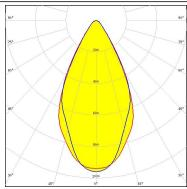
Opto Semiconductors
LED

OSLON SSL 80

FWHM 54.0° Efficiency 91 % Peak intensity 0.940 cd/lm

LEDs/each optic 1 Light colour White Required components:







### PHOTOMETRIC DATA (SIMULATED):

### **WNICHIA**

LED NCSxx19A
FWHM 50.0°
Efficiency 92 %
Peak intensity
LEDs/each optic 1

White

### **WNICHIA**

Required components:

Light colour

LED NVSxx19A
FWHM 50.0°
Efficiency 92 %
Peak intensity cd/lm
LEDs/each optic 1

LEDs/each optic 1
Light colour White
Required components:



#### **GENERAL INFORMATION:**

NOTE: The typical beam angle will be changed by different color, chip size and chip position tolerance. The typical total beam angle is the full angle measured where the luminous intensity is half of the peak value.

#### **MATERIALS:**

As part of our continuous research and improvement processes, and to ensure the best possible quality and availability of our products, LEDiL reserves the right to change material grades without notice.

#### PRODUCT DATA USER AGREEMENT AND DISCLAIMER:

The measured data in the provided downloadable LEDiL Product Datasheets and Mechanical 2D-Drawings is rounded and provided as reference for planning. LEDiL Oy's optical specifications have been verified by conducting performance testing of the products in accordance with the company's quality system. The reported data are averaged results of multiple measurements with typical variation. LEDiL Oy reserves the right to without prior notification make changes and improvements to its products.

LEDiL Oy assumes neither warranty, nor guarantee nor any other liability of any kind for the contents and correctness of the provided data. The provided data has been generated with highest diligence but the provided data may in reality not represent the complete possible variation range of all intrinsic parameters. Therefore, in certain cases a deviation from the provided data could occur.

LEDiL Oy reserves the right to undertake technical changes of its products without further notification which could lead to changes in the provided data. LEDiL Oy assumes no liability of any kind for the possible deviation from any provided data or any other damage resulting from the usage of the provided data.

The user agrees to this disclaimer and user agreement with the download or usage of the provided files.

#### LEDiL Oy

Joensuunkatu 13 FI-24240 SALO Finland

#### LEDiL Inc.

228 West Page Street Suite D Sycamore IL 60178 USA

# Local sales and technical support

www.ledil.com/ where\_to\_buy

#### **Shipping locations**

Salo, Finland Hong Kong, China

#### **Distribution Partners**

www.ledil.com/ where\_to\_buy