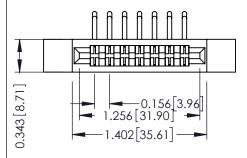
Mounting Option Contact Detail

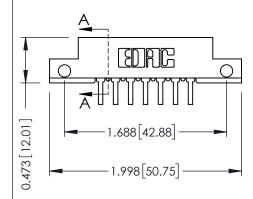
.128 (3.25) Dia. Side Mounting Holes 90 Degree Bend (Code 422 and 440 Contacts)
.156 [3.96] Contact Spacing x .200 [5.08] Row Spacing

THIS IS A C.A.D. GENERATED DRAWING DO NOT MAKE MANUAL REVISIONS TO MAS

.....

ORIGINAL





## **See Accompanying Pages for:**

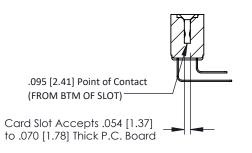
- Contact Bend Details
- Mounting Options

## SECTION A-A

307 ENG MASTER

DATE: AUG. 11/09

SHEET 1 OF 3



J.LEE

307 Assembly

NTS

307 / 357 Card Edge Connector Part Number: 307-014-459-212			ACAD RE
			CHECKE
SDAG.	EDAC INC	THESE DRAWINGS AND SPECIFICATIONS ARE THE PROPERTY OF EDAC INCAND	SCALE:
	TORONTO, ONTARIO	SHALL NOT BE REPRODUCED,OR COPIED OR USED AS THE BASIS FOR THE	DRAWING
	QUALITY & SERVICE	MANUFACTURE OR SALE OF APPARATUS	:



