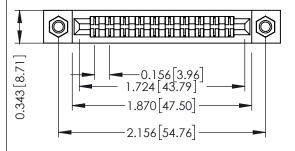
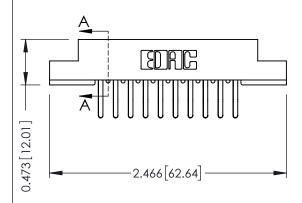
Mounting Option M3-0.5 Metric Threaded Inserts **Contact Detail**

Extender Board Bend (Code 422 Contacts) .156 [3.96] Contact Spacing x .200 [5.08] Row Spacing





See Accompanying Pages for:

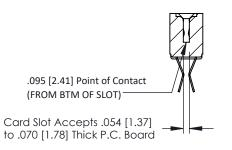
- **Contact Bend Details**
- **Mounting Options**

SECTION A-A

307 ENG MASTER

DATE: AUG. 11/09

SHEET 1 OF 3



307 Assembly

307 / 357 Card Edge Connector			ACAD REFERENCE NO.		
Part Number: 307-020-460-207		DRAWN:	J.LEE	D	
		CHECKED		D	
	EDAC INC	THESE DRAWINGS AND SPECIFICATIONS ARE THE PROPERTY OF EDAC INC.,AND SHALL NOT BE REPRODUCED,OR COPIED OR USED AS THE BASIS FOR THE	SCALE:	NTS	S
			DRAWING	NUMBER	
			۱ .		

YOUR CONNECTION TO QUALITY & SERVICE



