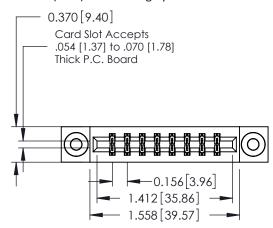
**Mounting Option** 

03-.116 (2.95) I.D. Floating Eyelets



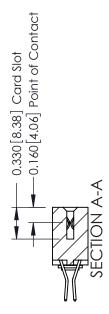
**Contact Detail** 

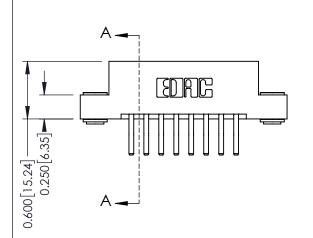
560-Extender Board Bend (Code 523 Contacts) .156 [3.96] Contact Spacing x .200 [5.08] Row Spacing THIS IS A C.A.D. GENERATED DRAWING DO NOT MAKE MANUAL REVISIONS TO MASTER.



ISSUE NUMBER

ORIGINAL





**See Accompanying Pages for:** 

- **Contact Bend Details**
- **Mounting Options**

337 / 387 Series Card Edge Connector Part Number: 337-016-560-203



**EDAC INC** TORONTO, ONTARIO CANADA

THESE DRAWINGS AND SPECIFICATIONS ARE THE PROPERTY OF EDAC INC.,AND SHALL NOT BE REPRODUCED, OR COPIED OR USED AS THE BASIS FOR THE MANUFACTURE OR SALE OF APPARATUS WITHOUT WRITTEN PERMISSION.

	ACAD REFERENCE NO.	337 ENG MASTER		
	DRAWN: J.LEE	DATE: OCT. 06/09		
	CHECKED:	DATE:		
	SCALE: NTS	SHEET 1 OF 3		
	DRAWING NUMBER	ISSUE		
	337 Assembly	1		



ISSUE NUMBER

ORIGINAL

1



337 / 387 Series Card Edge	ACAD REFERENCE NO.	337 ENG MASTER		
Contact Bend Detail	DRAWN: J.LEE	DATE: OCT. 06/09		
Corridor Beria Delaii		CHECKED:	DATE:	
EDAC INC TORONTO, ONTARIO CANADA YOUR CONNECTION TO QUALITY & SERVICE	THESE DRAWINGS AND SPECIFICATIONS ARE THE PROPERTY OF EDAC INC.,AND SHALL NOT BE REPRODUCED,OR COPIED OR USED AS THE BASIS FOR THE MANUFACTURE OR SALE OF APPARATUS WITHOUT WRITTEN PERMISSION.	SCALE: NTS	SHEET	2 <b>OF</b> 3
		DRAWING NUMBER		ISSUE
		337 Assembly		1

