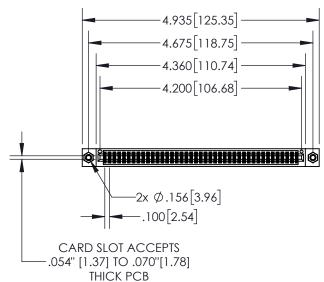
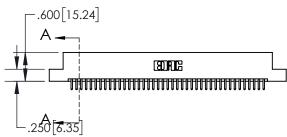
Contact Dimensions:

520-P.C. Tail .030x.018(0.76x0.46) - Tail LG=.175(4.45) .100 (2.54) Contact Spacing x .200 (5.08) Row Spacing





- 845/895 SERIES HIGH TEMP CARD EDGE CONNECTOR PART NUMBER: 895-082-520-208

CANADA

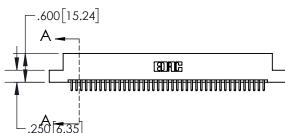
YOUR CONNECTION TO QUALITY & SERVICE

DRAWN: R.STA.MONICA DATE:MAY.16/2017 1:2 SHEET 1 OF 2

ACAD REFERENCE NO. 845-ENG-MASTER

845-ENG-MASTER

4.935[125.35] -4.675[118.75] -4.360[110.74] -4.200[106.68]	_
2x Ø.156[3.96] 100[2.54]	9
CARD SLOT ACCEPTS054" [1.37] TO .070"[1.78] THICK PCB	



INSULATOR MATERIAL: THERMOPLASTIC, UL 94V-0

CONTACT MATERIAL; COPPER TIN ALLOY CONTACT PLATING: GOLD ON THE MATING AREA, TIN PLATING ON THE CONTACT TAILS, NICKEL UNDERPLATE

.330[8.38] **CARD SLOT**

.370 9.40

1

SECTION A-A

.160 4.06

POINT OF CONTACT

-.200 [5.08]







- INSULATOR MATERIAL: THERMOPLASTIC POLYESTER, UL 94V-0 DAP MATERIAL AVAILABLE UPON REQUEST
- CONTACT MATERIAL; COPPER ALLOY

CONTACT PLATING: GOLD ON THE MATING AREA, TIN PLATING ON THE CONTACT TAILS, NICKEL UNDERPLATE

845/895 SERIES HIGH TEMP CARD EDGE CONNECTOR CONTACT CODE 555,556,558,559,560 DIMENSIONS

YOUR CONNECTION TO QUALITY & SERVICE

	ACAD REFERENCE NO	. 845-ENG-MASTER
	DRAWN: R.STA.MONICA	DATE:MAY.16/2017
	CHECKED:	DATE:
	SCALE: 1:1	SHEET 2 OF 2
D	DRAWING NUMBER	ISSUE

845-ENG-MASTER