
#### **Mounting Option**

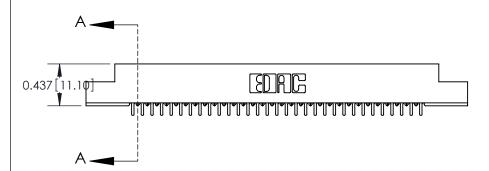
04-.156 (3.96) Dia. Mounting Holes

#### **Contact Detail**

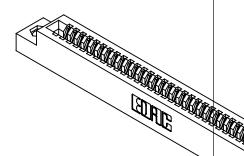
524-P.C. Tail .025x.013(0.64x0.33) - Tail LG.=.100(2.54)

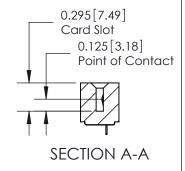
.100 [2.54] Contact Spacing x .140 [3.56] Row Spacing











# **See Accompanying Pages for:**

- **Contact Bend Details**
- **Mounting Options**
- **Features and Specifications**

| 341/391 S | eries Card Edge Connector |
|-----------|---------------------------|
| Part Num  | per: 391-031-524-104      |



| ACAD REFERENCE NO | . 341 ENG MASTER         |
|-------------------|--------------------------|
| DRAWN: J.LEE      | DATE: <b>SEPT. 03/09</b> |
| CHECKED:          | DATE:                    |
| SCALE: NTS        | SHEET 1 OF 3             |
| DRAWING NUMBER    | ISSUE                    |

341 Assembly

ORIGINAL

1

## **Bend Detail**







# **Mounting Options**



| 341/391 Series Card Edge C           | ACAD REFERENCE NO. 341 ENG MASTER   |                |                          |        |  |
|--------------------------------------|---|----------------|--------------------------|--------|--|
| Bend Detail and Mounting             | DRAWN: J.LEE  | DATE: SE       | DATE: <b>SEPT. 03/09</b> |        |  |
| bend Derdii dha Moorning Ophons      |   | CHECKED:       | DATE:                    |        |  |
| EDAC INC                             | THESE DRAWINGS AND SPECIFICATIONS ARE THE PROPERTY OF EDAC INC.,AND SHALL NOT BE REPRODUCED,OR COPIED OR USED AS THE BASIS FOR THE MANUFACTURE OR SALE OF APPARATUS WITHOUT WRITTEN PERMISSION. | SCALE: NTS     | SHEET 2                  | 2 OF 3 |  |
| TORONTO, ONTARIO                     |   | DRAWING NUMBER |                          | ISSUE  |  |
| YOUR CONNECTION TO QUALITY & SERVICE |   | 341 Assembly   |                          | 1      |  |

ISSUE NUME

ORIGINA

### **Features**

- UL Recognized
- .100 (2.54) Contact Spacing x .140 (3.56) Row Spacing
- Accepts .062 (1.57) Nominal Thickness P.C. Board
- Low Profile Insulator Body .437 (12.01)
- Contact Termination Options include P.C. Tail, Wire Hole, and Extender Board Bends
- Single or Dual Row Configurations
- Variety of Mounting Options
- Accepts Between Contact and In-Contact Polarizing Keys

## **Specifications**

- Insulator Material: Thermoplastic Polyester, UL 94V-0
- Contact Material: Copper, Nickel, Tin Alloy CA-725
- Contact Plating: Gold on the Mating Area, Tin on the Contact Tails, Nickel Underplate
- Current Rating: 3 Amperes Continuous
- Contact Resistance: 10 Milliohms Maximum
- Dielectric Withstanding Voltage: 1200 V AC rms at Sea Level Between Adjacent Contacts
- Insulation Resistance: 5000 Megohms Minimum
- Operating Temperature: -65 to +105 Degrees C
- Insertion Force: 16 oz (4.45 N) Maximum per Contact Pair when Tested with a .070 (1.78) Thick Gauge
- Withdrawal Force: 1 oz (0.28 N) Minimum per Contact Pair when Tested with a .054 (1.37) Thick Gauge

| 341/391 Series Card Edge Connector   |  |          | ACAD REFERENCE NO. 341 ENG MASTER |           |           |  |
|--------------------------------------|--|----------|-----------------------------------|-----------|-----------|--|
| Features and Specifications          |  | DRAWN:   | J.LEE                             | DATE: SEF | PT. 03/09 |  |
|                                      |  | CHECKED: |                                   | DATE:     |           |  |
| EDAC INC                             | THESE DRAWINGS AND SPECIFICATIONS  | SCALE:   | NTS                               | SHEET :   | 3 OF 3    |  |
| TORONTO, ONTARIO                     | ARE THE PROPERTY OF EDAC INC.,AND SHALL NOT BE REPRODUCED,OR COPIED OR USED AS THE BASIS FOR THE | DRAWING  | NUMBER                            |           | ISSUE     |  |
| YOUR CONNECTION TO QUALITY & SERVICE | MANUFACTURE OR SALE OF APPARATUS   | 3        | 41 Assembly                       |           | 1         |  |