

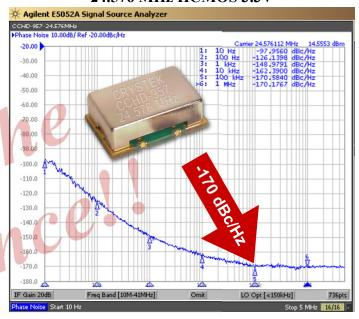
CCHD-957 Model 9×14 mm SMD, **3.3V, HCMOS** 

## CCHD-957 FEMTO Clock Ultra-Low Phase Noise Oscillator with Standby Mode

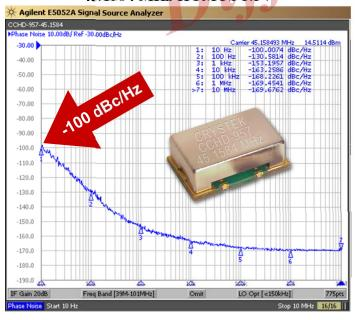
#### 22.5792 MHz HCMOS 3.3V



24.576 MHz HCMOS 3.3V



#### 45.1584 MHz HCMOS 3.3V



49.152 MHz HCMOS 3.3V



Crystek's Model CCHD-957 HCMOS CLOCK oscillator family has been designed specifically for High Definition Audio (HD Audio). It features a typical low close-in phase noise of -100 dBc/Hz @ 10 Hz offset, and a noise floor of -169 dBc/Hz. With this extreme low phase noise performance, you will "Hear the Difference". It also features a "Standby Function", that is, when placed in disable mode, the internal oscillator is completely shut down in addition to its output buffer being placed in Tri-State. This family is housed in a 9×14 mm SMT package and operates with a +3.3V power supply.

**Applications include:** 

Digital Audio Broadcasting (DAB) Professional CD audio equipment DACs and ADCs for HD audio

Rev: M Date: 25-Jan-2023 Page 1 of 2





# CCHD-957 FEMTO Clock Ultra-Low Phase Noise Oscillator with Standby Mode

#### CCHD-957 Model 9×14 mm SMD, 3.3V, HCMOS

Frequency Range: 10 MHz to 50 MHz

Temperature Range: 0°C to +70°C (Option M) -20°C to +70°C

(Option M) -20°C to +70°C (Option X) -40°C to +85°C Storage: -45°C to 90°C

Input Voltage:  $3.3V \pm 0.3V$ 

Input Current: 15mA Typical, 25mA Max

Input Current (Disabled Mode): 1.5mA Max Output: HCMOS

> Symmetry: 45/55% Max @ 50%Vcc Rise/Fall Time: 3ns Max @ 20% to 80% Vcc

Logic: "0" = 10% Vcc Max "1" = 90% Vcc Min

Load: 15pF

Output Current: ±24mA Max
Disable Time: ±200ns Max

Start-up Time: 1ms Typical, 2ms Max

Pin 1 Disable Current: -350µA Max

Phase Noise: -100 dBc/Hz Typical, -95 dBc/Hz Max at 10Hz offset

Phase Noise Floor: -169 dBc/Hz Typical, -165 dBc/Hz Max

**Sub-harmonics:** None

Aging: <3ppm 1<sup>st</sup> year, <1ppm thereafter

**CCHD-957 Options:** 

Temperature Range: 0°C to +70°C (±20ppm, ±25ppm, ±50ppm)

-20°C to +70°C (±25ppm, ±50ppm) -40°C to +85°C (±25ppm, ±50ppm)

**Part Number Example:** 

CCHD-957X-25-49.152 = 3.3V, 45/55,  $-40^{\circ}$ C to  $+85^{\circ}$ C ( $\pm 25$ ppm), 49.152 MHz



Compliant

Shock: MIL-STD-883, Method 2002, Condition B

Solderability: MIL-STD-883, Method 2003

Vibration: MIL-STD-883, Method 2007, Condition A

Solvent Resistance: MIL-STD-202, Method 215

Resistance to Soldering Heat: MIL-STD-202, Method 210, Condition I or J

**Environmental:** 

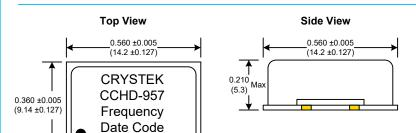
Thermal Shock: MIL-STD-883, Method 1011, Condition A

Moisture Resistance: MIL-STD-883, Method 1004

#### **Developed Frequencies**

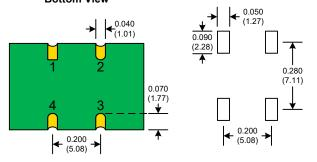
10.000 MHz 24.576 MHz 40.000 MHz 20.000MHz 25.000 MHz 45.1584 MHz 22.5792 MHz 27.000 MHz 49.152 MHz 24.000 MHz 28.000 MHz

CRYSTEK CORPORATION



#### **Bottom View**

#### SUGGESTED PAD LAYOUT



PAD FINISH: Immersion Gold (ENIG); 5 micro inches maximum

### RECOMMENDED REFLOW SOLDERING PROFILE 900034 (See App Note listed on website)

http://www.crystek.com/specification/reflow/900034.pdf

Tri-State/Standby Function	
Function pin 1	Output pin
Open "1" level 0.7×Vcc Min "0" level 0.3×Vcc Max	Active Active High Z

Pad	Connection
1	E/D
2	GND
3	OUT
4	Vcc

Crystek Corporation reserves the right to make changes to its products and/or information contained herein without notice. No liability is assumed as a result of its use or application.

Rev: M Date: 25-Jan-2023

Page 2 of 2

