



SUMMARY

Wires

Low voltage 5



Image is for illustrative purpose only

Series 1B

Termination type Female crimp

IP rating 50

AWG wire size 24.00 - 20.00

Cable Ø 0.00 - 0.00 mm

Status active

Matching parts FGC.1B.305.CYCD52

Download

Request a quote

Catalog

TECHNICAL DETAILS

Mechanics

Shell Style/Model EE*: Fixed receptacle, nut fixing (back panel mounting)

Keying 2 keys (alpha=90, plug: male contacts, receptacle: female contacts)

Housing Material

Brass (chrome plated [SAE AMS 2460]) shell and collet nut, nickel plated [SAE AMS QQ N 290]

brass latch sleeve and mid pieces

Weight 11.60 g

Performance

Configuration 1B.305 : 5 Low Voltage

Insulator Y: PEEK for crimp contacts

Rated Current 9 Amps

Specifications

Contact Type: Crimp Contact Retention: 30 N Contact Dia.: 0.9 mm (0.035in)

Bucket Dia.: 1.1 mm (0.043in)

Min. Conductor: 0.25 mm² (AWG 24) Max. Conductor: 0.5 mm² (AWG 20)

R (max): 4.8 mOhm

Vtest (contact-shell): 1550 V (AC), 2200 V (DC)

LEMO products and services are provided "as is". LEMO makes no warranties or representations with regard to LEMO product & services or use of them, express, implied or statutory, including for accuracy, completeness, or security. The user is fully responsible for his products and applications using LEMO components.

Vtest (contact-contact): 1300 V (AC), 1840 V (DC)

Others

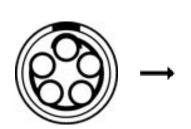
Endurance (Shell): 5000

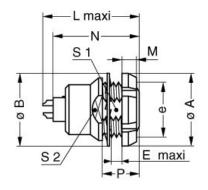
Temp (min / max): -55°C / +250°C

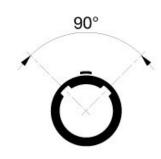
Humidity (max): <=95% [at 60 deg C /140 F]

Vibration: 15 g [10 Hz - 2000 Hz] Shock Resistance: 100 g [6 ms] Climatical Category: 50/175/21 Shielding (min): 75 dB (10 MHz) Shielding (min): 40 dB (1 GHz) Salt Spray Corrosion: >1000 hr

DRAWINGS







Dimensions

	А	В	E	L	М	N	Р	S 1	S2	e
mm.	16	16	6.5	23	3.5	21.1	11	10.5	13	M12x1.0
in.	0,63	0,63	0,26	0,91	0,14	0,83	0,43	0,41	0,51	

RECOMMENDED BY LEMO

Tools

LEMO products and services are provided "as is". LEMO makes no warranties or representations with regard to LEMO product & services or use of them, express, implied or statutory, including for accuracy, completeness, or security. The user is fully responsible for his products and applications using LEMO components.

Crimp Tool: <u>DPC.91.701.V</u>

Crimp settings: AWG/Selector = 20-22-24/6-5-5

Positionner: DCE.91.091.BVM
Extractor: DCF.91.090.2LT
Replacement contact: EGG.1B.660.ZZM

Cables

CMN.05.T20.057PGZE		Grey	> ——€
CMN.05.T20.057PNZE			>—
CMN.05.T20.057QGZE	TPR (medical)	Grey	>—-€
CMN.05.T22.051QGZE	TPR (medical)	Grey	>€
CMN.05.T28.029PGCE	PVC	GREY	
CMN.05.T28.029PGZE		Grey	>€
CMN.05.T28.029PNCE	PVC	Black	
CMN.05.T28.029PNZE			>€
150250	PVC	Grey	
250500	PVC	Grey	
50090	PVC	Black	
50140	PVC	Grey	
5050	PVC	Black	

LEMO products and services are provided "as is". LEMO makes no warranties or representations with regard to LEMO product & services or use of them, express, implied or statutory, including for accuracy, completeness, or security. The user is fully responsible for his products and applications using LEMO components.