REVISION E

RECOMMENDED PCB LAYOUT FOR ET60T-XXX-X-XX-XXX-X-RX-X-X

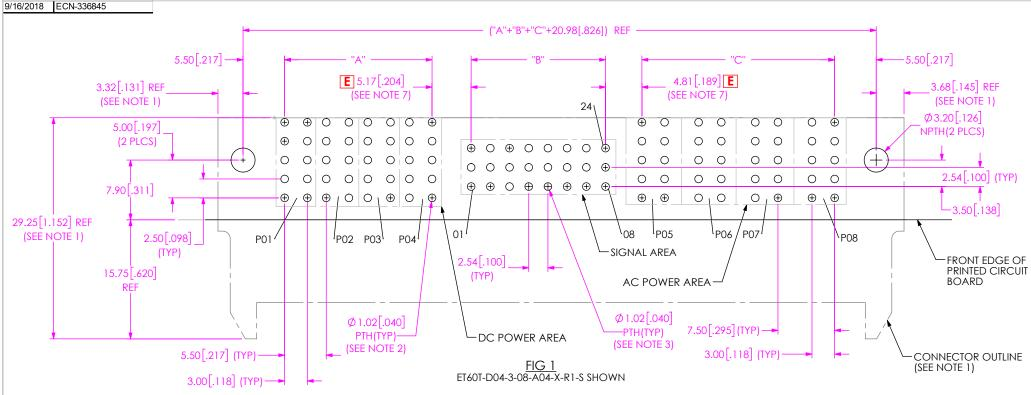


TABLE 2			
(SEE NOTE 6)			
SIGNAL POS	"B"		
(-3 ROWS)			
*-02	2.54 [.100]		
*-04	7.62 [.300]		
*-06	12.70 [.500]		
-08	17.78 [.700]		
*-10	22.86 [.900]		
*-12	27.94 [1.100]		
(*= NOT TOOLED)			

TABLE 1				
(SEE NOTE 5)				
POWER POS	"A"			
(LEFT)	DC POWER	AC POWER		
*-01	N/A	N/A		
-02	8.50 [.335]	10.50 [.413]		
-03	14.00 [.551]	18.00 [.709]		
-04	19.50 [.768]	25.50 [1.004]		
-05	25.00 [.984]	33.00 [1.299]		
-06	30.50 [1.201]	40.50 [1.594]		
-07	36.00 [1.417]	N/A		
-08	41.50 [1.634]	N/A		
-09	47.00 [1.850]	N/A		
-10	52.50 [2.067]	N/A		
(*= NOT TOOLED)				

	TABLE 3		
(SEE NOTE 5)			
"C"			
POWER POS		<u> </u>	
(RIGHT)	DC POWER	AC POWER	
*-01	N/A	N/A	
-02	8.50 [.335]	10.50 [.413]	
-03	14.00 [.551]	18.00 [.709]	
-04	19.50 [.768]	25.50 [1.004]	
-05	25.00 [.984]	33.00 [1.299]	
-06	30.50 [1.201]	40.50 [1.594]	
-07	36.00 [1.417]	N/A	
-08	41.50 [1.634]	N/A	
-09	47.00 [1.850]	N/A	
-10	52.50 [2.067]	N/A	
(*= NOT TOOLED)			

E NOTES:

1. CONNECTOR ENVELOPE DIMENSIONS.

OTHER COMPONENTS PLACED ON PCB SHALL AVOID THIS ZONE.

2. EACH POWER POSITION USES 10 PTH'S (2 ROWS OF 5) PER POSITION.

3. FOR SIGNAL POSITIONS.

4. SEE PRODUCT SPECIFICATION FOR CONNECTOR PRESS FIT INSTRUCTIONS AND REQUIRED FIXTURES.

5. -AC POWER: -02, -03, -04, -05, -06;

-DC POWER: *-01, -02, -03, -04, -05, -06, -07, -08, -09, -10

(* = NOT TOOLED)

6. -3 ROWS: -00, *-02, *-04, *-06, -08, *-10, *-12; -5 ROWS: -00, -01, -02, -03, -04, -05, -06, -07, -08.

(* = NOT TOOLED)

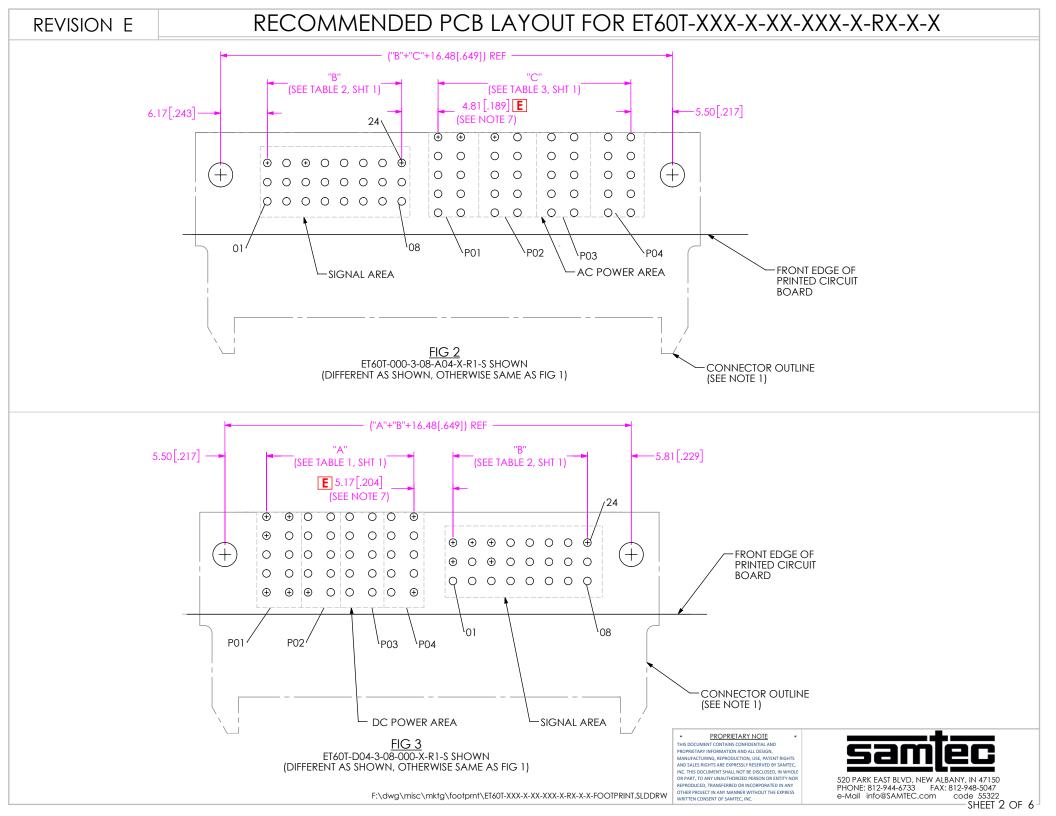
7. DIMENSION WORKS WITH -AXX & -DXX ON BOTH SIDES.

* PROPRIETARY NOTE
THIS DOCUMENT CONTAINS CONFIDENTIAL AND

THO DUCUMENT LOUIS HINS CURPICIPAL STATES HE PROPRETARY INFORMATION AND LESION, MANUFACTURING, REPRODUCTION, USE PREVAIL BY AND SALES RIGHTS ARE EXPRESS VIA SERVED BY SAMITEC, INC. THIS DOCUMENT SHALL NOT BE DISCLODE OR INTITY OF PRAYED TO ANY UNAUTHORIZED PERSONS OR, IN WITHOUT NOR PROPRODUCED, TRANSFERRED OR INCORPORATE DIN ANY THEORY PROPRESS OF THE SPRESS OF THE PROPRESS OF THE SPRESS OF

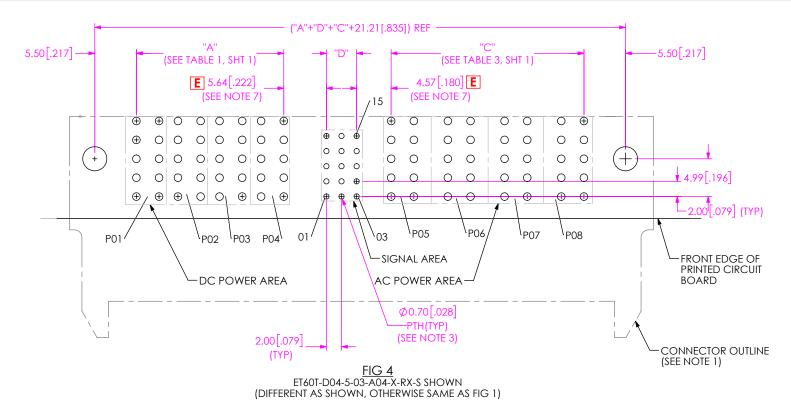


520 PARK EAST BLVD, NEW ALBANY, IN 47150 PHONE: 812-944-6733 FAX: 812-948-5047 e-Mail info@SAMTEC.com code 55322



RECOMMENDED PCB LAYOUT FOR ET60T-XXX-X-XX-XXX-X-RX-X-X

TABLE 4		
(SEE NOTE 6)		
SIGNAL POS		
(-5 ROWS)	"D"	
-01	N/A	
-02	2.00 [.079]	
-03	4.00 [.157]	
-04	6.00 [.236]	
-05	8.00 [.315]	
-06	10.00 [.394]	
-07	12.00 [.472]	
-08	14.00 [.551]	



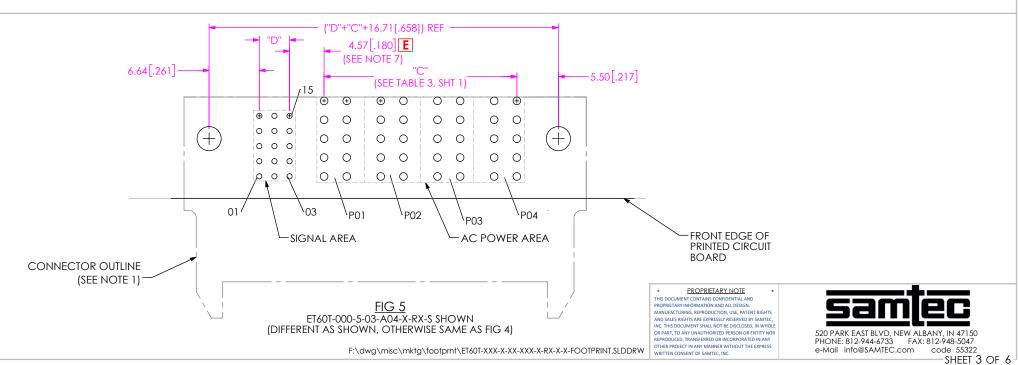


FIG 7 ET60T-D04-0-00-A04-X-RX-S SHOWN (DIFFERENT AS SHOWN, OTHERWISE SAME AS FIG 1)

F:\dwg\misc\mktg\footprnt\ET60T-XXX-X-XXX-X-RX-X-FOOTPRINT.SLDDRW

THIS DOCUMENT CONTAINS CONFIDENTIAL AND PROPRIETARY NOTE

THIS DOCUMENT CONTAINS CONFIDENTIAL AND PROPRIETARY INFORMATION AND ALL DESIGN, MANUFACTURING, REPRODUCTION, USE, PATENT RIGHTS AND SALES RIGHTS AND EXPRESSLY RESERVED BY SAMTEC, INC. THIS DOCUMENT SHALL NOT BE DISCLOSED, IN WHOLE OR PART, TO ANY UNAUTHORIZED PERSON OR ENTITY NOR REPRODUCED, TRANSFERRED OR MICORPORATED IN ANY OTHER PROJECT IN ANY MANNER WITHOUT THE EXPRESS WRITTER CORSENT OF SAMTEC.

520 PARK EAST BLVD, NEW ALBANY, IN 47150 PHONE: 812-944-6733 FAX: 812-948-5047 e-Mail info@SAMTEC.com code 55322 SHEET 4 OF 6

RECOMMENDED PCB LAYOUT FOR ET60T-XXX-X-XX-XXX-X-RX-X-X

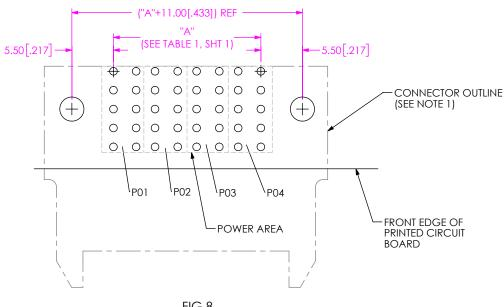
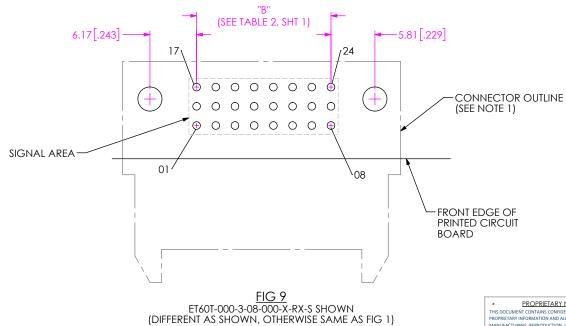


FIG 8 ET60T-D04-0-00-000-X-RX-S SHOWN (DIFFERENT AS SHOWN, OTHERWISE SAME AS FIG 1)



F:\dwg\misc\mktg\footprnt\ET60T-XXX-X-XXX-XX-RX-X-FOOTPRINT.SLDDRW

PROPRIETARY NOTE THIS DOCUMENT CONTAINS CONFIDENTIAL AND

PROPRIETARY INFORMATION AND ALL DESIGN MANUFACTURING, REPRODUCTION, USE, PATENT RIGHTS AND SALES RIGHTS ARE EXPRESSLY RESERVED BY SAMTEC, INC. THIS DOCUMENT SHALL NOT BE DISCLOSED, IN WHOLE OR PART, TO ANY UNAUTHORIZED PERSON OR ENTITY NOR REPRODUCED, TRANSFERRED OR INCORPORATED IN ANY OTHER PROJECT IN ANY MANNER WITHOUT THE EXPRESS WRITTEN CONSENT OF SAMTEC, INC.



-SHEET 5 OF 6

FIG 11 ET60T-D04-5-03-A04-X-RP-S SHOWN (DIFFERENT AS SHOWN, OTHERWISE SAME AS FIG 4)

<u>SECTION "A"-"A"</u> <u>SCALE: 10:1</u>

(SEE NOTE 3)

PROPRIETARY INFORMATION AND ALL DESIGN MANUFACTURING, REPRODUCTION, USE, PATENT RIGHTS AND SALES RIGHTS ARE EXPRESSLY RESERVED BY SAMTEC, INC. THIS DOCUMENT SHALL NOT BE DISCLOSED, IN WHOLE OR PART, TO ANY UNAUTHORIZED PERSON OR ENTITY NOR REPRODUCED, TRANSFERRED OR INCORPORATED IN ANY OTHER PROJECT IN ANY MANNER WITHOUT THE EXPRESS WRITTEN CONSENT OF SAMTEC, INC. F:\dwg\misc\mktg\footprnt\ET60T-XXX-X-XXX-XX-RX-X-FOOTPRINT.SLDDRW

THIS DOCUMENT CONTAINS CONFIDENTIAL AND

PROPRIETARY NOTE

520 PARK EAST BLVD, NEW ALBANY, IN 47150 PHONE: 812-944-6733 FAX: 812-948-5047 e-Mail info@SAMTEC.com code 55322

SHEET 6 OF 6