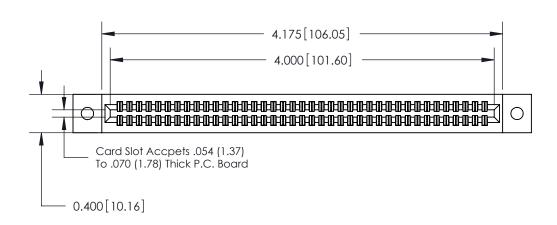
#### **Mounting Option**

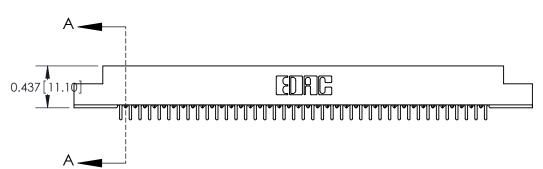
02-.128 (3.25) Dia. Mounting Holes

#### **Contact Detail**

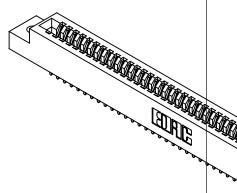
520-P.C. Tail .025x.013(0.64x0.33) - Tail LG.=.125(3.18)

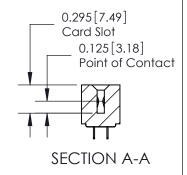
.100 [2.54] Contact Spacing x .140 [3.56] Row Spacing











## **See Accompanying Pages for:**

- **Contact Bend Details**
- **Mounting Options**
- **Features and Specifications**

341/391 Series Card Edge Connector Part Number: 391-078-520-202



| ACAD REFERENCE NO | 341 ENG MASTER           |
|-------------------|--------------------------|
| DRAWN: J.LEE      | DATE: <b>SEPT. 03/09</b> |
| CHECKED:          | DATE:                    |
| SCALE: NTS        | SHEET 1 OF 3             |
| DRAWING NUMBER    | ISSUE                    |

341 Assembly

DRIGINAL

1

## **Bend Detail**







# **Mounting Options**



| 341/391 Series Card Edge Connector<br>Bend Detail and Mounting Options |                              | ACAD REFERENCE NO. 341 ENG MASTER |          |                          |  |
|--|------------------------------|-----------------------------------|----------|--------------------------|--|
|  |                              | DRAWN: J.LEE                      | DATE: SE | DATE: <b>SEPT. 03/09</b> |  |
|  |                              | CHECKED:                          | DATE:    |                          |  |
| EDAC INC   | OR USED AS THE BASIS FOR THE | SCALE: NTS                        | SHEET 2  | 2 OF 3                   |  |
| TORONTO, ONTARIO   |                              | DRAWING NUMBER                    |          | ISSUE                    |  |
| YOUR CONNECTION TO QUALITY & SERVICE                                   |                              | 341 Assembly                      |          | 1                        |  |

ISSUE NUME

ORIGINA

### **Features**

- UL Recognized
- .100 (2.54) Contact Spacing x .140 (3.56) Row Spacing
- Accepts .062 (1.57) Nominal Thickness P.C. Board
- Low Profile Insulator Body .437 (12.01)
- Contact Termination Options include P.C. Tail, Wire Hole, and Extender Board Bends
- Single or Dual Row Configurations
- Variety of Mounting Options
- Accepts Between Contact and In-Contact Polarizing Keys

### **Specifications**

- Insulator Material: Thermoplastic Polyester, UL 94V-0
- Contact Material: Copper, Nickel, Tin Alloy CA-725
- Contact Plating: Gold on the Mating Area, Tin on the Contact Tails, Nickel Underplate
- Current Rating: 3 Amperes Continuous
- Contact Resistance: 10 Milliohms Maximum
- Dielectric Withstanding Voltage: 1200 V AC rms at Sea Level Between Adjacent Contacts
- Insulation Resistance: 5000 Megohms Minimum
- Operating Temperature: -65 to +105 Degrees C
- Insertion Force: 16 oz (4.45 N) Maximum per Contact Pair when Tested with a .070 (1.78) Thick Gauge
- Withdrawal Force: 1 oz (0.28 N) Minimum per Contact Pair when Tested with a .054 (1.37) Thick Gauge

| 341/391 Series Card Edge Connector<br>Features and Specifications |  | ACAD REFERENCE NO. 341 ENG MASTER |                               |         |        |
|---|--|-----------------------------------|-------------------------------|---------|--------|
|   |  | DRAWN:                            | RAWN: J.LEE DATE: SEPT. 03/09 |         |        |
|   |  | CHECKED:                          |                               | DATE:   |        |
| EDAC INC  | THESE DRAWINGS AND SPECIFICATIONS  | SCALE:                            | NTS                           | SHEET : | 3 OF 3 |
| TORONTO, ONTARIO  | ARE THE PROPERTY OF EDAC INC.,AND SHALL NOT BE REPRODUCED,OR COPIED OR USED AS THE BASIS FOR THE | DRAWING                           | NUMBER                        |         | ISSUE  |
| YOUR CONNECTION TO QUALITY & SERVICE                              | MANUFACTURE OR SALE OF APPARATUS   | 3                                 | 41 Assembly                   |         | 1      |