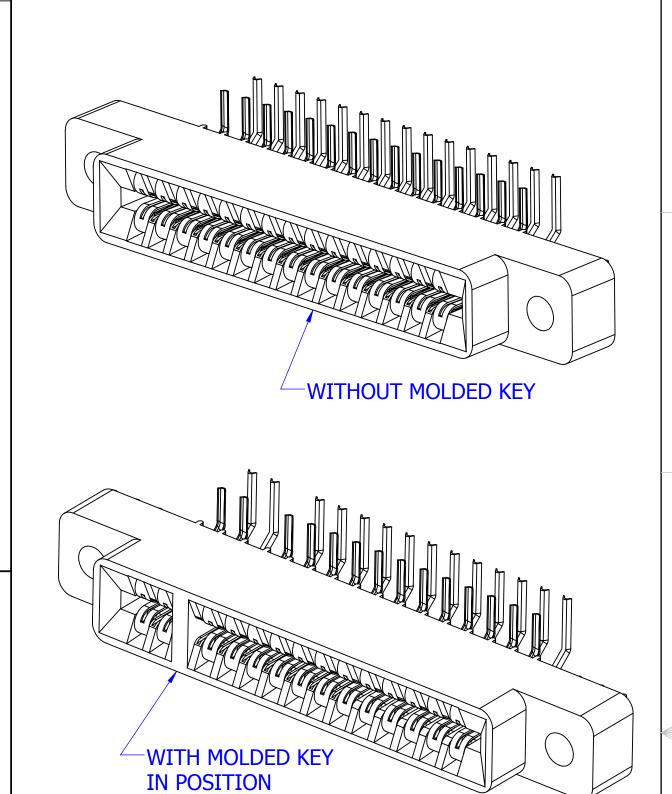


3

FILE NAME: C10876, __C__DRA_-OMIT,S38,S81,S328, S____, STD KEY IN POSITION, KEY BETWEEN POSITIONS

	8	8 7			6				5			4		
	PA RT	NO. OF	A±.008[0.20]		B±.008[0.20]		C±.015[0.38]		D±.010[0.25]		E±.020[0.51]		F+.005/015[+0.13/-0.38]	
	NUMBER	POS.	IN	MM	IN	MM	IN	MM	IN	MM	IN	MM	IN	MM
	C02DRAB-S	2	0.100	2.54	'B' MOUNTING ONLY									
	C03DRAB-S	3	0.200	5.08										
	C04DRAS	4	0.300	7.62	0.500	12.70	0.675	17.15	0.975	24.77	1.275	32.39	1	
F	C05DRAS	5	0.400	10.16	0.600	15.24	0.775	19.69	1.075	27.31	1.375	34.93	1	
Ī	C06DRAS	6	0.500	12.70	0.700	17.78	0.875	22.23	1.175	29.85	1.475	37.47	1	
	C07DRAS	7	0.600	15.24	0.800	20.32	0.975	24.77	1.275	32.39	1.575	40.01	1	
	C08DRAS	8	0.700	17.78	0.900	22.86	1.075	27.31	1.375	34.93	1.675	42.55	1	
	C10DRAS	10	0.900	22.86	1.100	27.94	1.275	32.39	1.575	40.01	1.875	47.63	1	
_	C12DRAS	12	1.100	27.94	1.300	33.02	1.475	37.47	1.775	45.09	2.075	52.71	1	
	C13DRAS	13	1.200	30.48	1.400	35.56	1.575	40.01	1.875	47.63	2.175	55.25	1	
	C14DRAS	14	1.300	33.02	1.500	38.10	1.675	42.55	1.975	50.17	2.275	57.79	1	
	C15DRAS	15	1.400	35.56	1.600	40.64	1.775	45.09	2.075	52.71	2.375	60.33	1	
	C17DRAS	17	1.600	40.64	1.800	45.72	1.975	50.17	2.275	57.79	2.575	65.41	0.330	8.38
E	C18DRAS	18	1.700	43.18	1.900	48.26	2.075	52.71	2.375	60.33	2.675	67.95		
	C19DRAS	19	1.800	45.72	2.000	50.80	2.175	55.25	2.475	62.87	2.775	70.49	1	
	C20DRAS	20	1.900	48.26	2.100	53.34	2.275	57.79	2.575	65.41	2.875	73.03	1	
	C22DRAS	22	2.100	53.34	2.300	58.42	2.475	62.87	2.775	70.49	3.075	78.11	1	
	C23DRAS	23	2.200	55.88	2.400	60.96	2.575	65.41	2.875	73.03	3.175	80.65	1	
	C25DRAS	25	2.400	60.96	2.600	66.04	2.775	70.49	3.075	78.11	3.375	85.73]	
Ī	C26DRAS	26	2.500	63.50	2.700	68.58	2.875	73.03	3.175	80.65	3.475	88.27	1	
	C28DRAS	28	2.700	68.58	2.900	73.66	3.075	78.11	3.375	85.73	3.675	93.35	1	
	C30DRAS	30	2.900	73.66	3.100	78.74	3.275	83.19	3.575	90.81	3.875	98.43	1	
	C31DRAS	31	3.000	76.20	3.200	81.28	3.375	85.73	3.675	93.35	3.975	100.97		
	C35DRAS	35	3.400	86.36	3.600	91.44	3.775	95.89	4.075	103.51	4.375	111.13		
D	C36DRAS	36	3.500	88.90	3.700	93.98	3.875	98.43	4.175	106.05	4.475	113.67]	
	C40DRAS	40	3.900	99.06	4.100	104.14	4.275	108.59	4.575	116.21	4.875	123.83]	
	C43DRAS	43	4.200	106.68	4.400	111.76	4.575	116.21	4.875	123.83	5.175	131.45	1	
	C44DRAS	44	4.300	109.22	4.500	114.30	4.675	118.75	4.975	126.37	5.275	133.99]	
	C45DRAS	45	4.400	111.76	4.600	116.84	4.775	121.29	5.075	128.91	5.375	136.53	0.400	10.16
	C49DRAS	49	4.800	121.92	5.000	127.00	5.175	131.45	5.475	139.07	5.775	146.69]	
	C50DRAS	50	4.900	124.46	5.100	129.54	5.275	133.99	5.575	141.61	5.875	149.23]	
	C52DRAS	52	5.100	129.54	5.300	134.62	5.475	139.07	5.775	146.69	6.075	154.31]	
	C60DRAS	60	5.900	149.86	6.100	154.94	6.275	159.39	6.575	167.01	6.875	174.63		
	C65DRAS	65	6.400	162.56	6.600	167.64	6.775	172.09	7.075	179.71	7.375	187.33		
T		·		-				-			-		·	



(SEE PAGE 4)

WITH MOLDED KEY

(SEE PAGE 4)

BETWEEN POSITIONS

MATERIAL (INSULATOR/CONTACT)

E = BLUE PBT/PHOSPHOR BRONZE

OPERATING TEMP: -65°C TO +125°C PROCESSING TEMP: WAVE/MANUAL SOLDERING ONLY

R = GREEN PPS/PHOSPHOR BRONZE

OPERATING TEMP: -65°C TO +125°C PROCESSING TEMP: 260°C MAX FOR 20 SECS

G = BLACK PA9T/PHOSPHOR BRONZE

OPERATING TEMP: -65°C TO +125°C PROCESSING TEMP: 260°C MAX FOR 20 SECS

H = BLUE PBT/BERYLLIUM COPPER

OPERATING TEMP: -65°C TO +125°C PROCESSING TEMP: WAVE/MANUAL SOLDERING ONLY

A = GREEN PPS/BERYLLIUM COPPER

OPERATING TEMP: -65°C TO +150°C PROCESSING TEMP: 260°C MAX FOR 20 SECS

J = BLACK PA9T/BERYLLIUM COPPER

OPERATING TEMP: -65°C TO +150°C PROCESSING TEMP: 260°C MAX FOR 20 SECS

F = GREEN PPS/SPINODAL (CONSULT FACTORY)

OPERATING TEMP: -65°C TO +200°C PROCESSING TEMP: 260°C MAX FOR 20 SECS (CONSULT FACTORY FOR SPECIAL SOLDERING GUIDELINES)

AVAILABLE IN OVERALL GOLD ONLY (S OR M PLATING CODE) C = GREEN PPS/BERYLLIUM NICKEL (CONSULT FACTORY)

OPERATING TEMP: -65°C TO +200°C PROCESSING TEMP: 260°C MAX FOR 20 SECS

AVAILABLE IN OVERALL GOLD ONLY (S OR M PLATING CODE) W = TAN PEEK/ BERYLLIUM NICKEL (CONSULT FACTORY)

OPERATING TEMP: -65°C TO +250°C PROCESSING TEMP: 260°C MAX FOR 20 SECS AVAILABLE IN OVERALL GOLD ONLY (M PLATING CODE)

MODIFICATION

OMIT FOR STANDARD, EX: EBC15DRAH S38 = BLACK PBT (MATERIAL CODES E AND H ONLY) S81 = GREEN PBT (MATERIAL CODES E AND H ONLY) S328 = BROWN PPS (MATERIAL CODES R, A, F, C ONLY) SEE PAGE 4 FOR MOLDED KEY OPTION

MOUNTING STYLE

H = .125" DIA. CLEARANCE HOLES NUMBER OF POSITIONS

I = #4-40 THREADED INSERT

S = .125" DIA. SIDE MOUNTING

N = NO MOUNTING EARS

F = FLOATING BOBBIN

B = OPEN CARD SLOTA = #4-40 THREADED INSERT IN SIDE HOLES

-PLATING

6

PART NUMBER CODING

. C _ _ DRA _ -S_

ALL PLATINGS ARE LEAD FREE AND HAVE .000050" NICKEL UNDERPLATE

(CONTACTS PER ROW)

CONTACT SURFACE TERMINATION

.000100" PURE TIN, MATTE B = .000010" GOLD C = .000030" GOLD .000100" PURE TIN, MATTE

G = .000010" GOLD.000005" GOLD Y = .000030" GOLD.000005" GOLD

**E = .000100" PURE TIN, MATTE .000100" PURE TIN, MATTE, OVERALL

S = .000010" GOLD .000010" GOLD OVERALL M = .000030" GOLD .000010" GOLD OVERALL

** OVERALL TIN ONLY AVAILABLE ON MATERIAL CODES E, R AND G





3

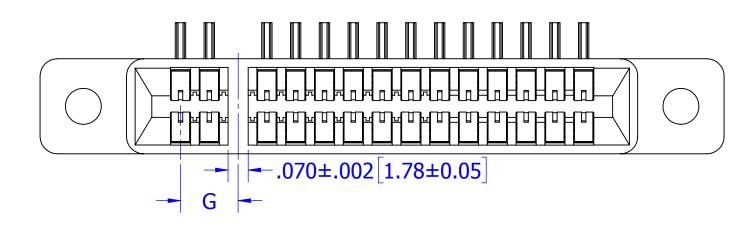
THE INFORMATION HEREIN CONTAIN: PROPRIETARY INFORMATION OF SULLINS ELECTRONICS AND IS NOT EDGECARD, .100 CC LP TO BE REPRODUCED, USED OR DISCLOSED TO OTHERS FOR ANY PURPOSE EXCEPT AS SPECIFICALLY AUTHORIZED IN WRITING BY AN OFFICER OF SULLINS ELECTRONICS `_DRA_(S38,S81,S328, S_ CAGE CODE DWG. NO. 54453 C10876 SCALE: 3:1 SHEET 3 OF 4

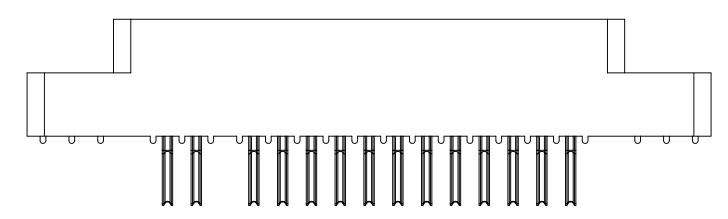
FILE NAME: C10876, __C__DRA_-OMIT,S38,S81,S328, S____, STD KEY IN POSITION, KEY BETWEEN POSITIONS

REV

SEE DRAWING C13556 FOR MODIFICATION NUMBER (S#), 'G' & 'H' DIMENSIONS

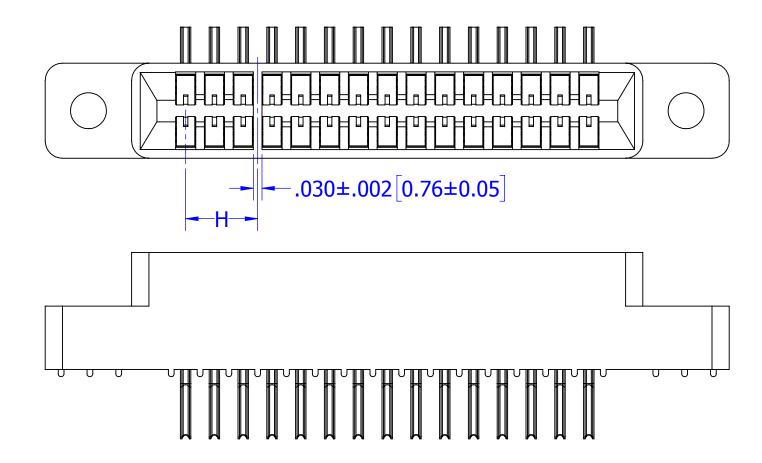
KEY IN POSITION





('H' MOUNTING AS SHOWN FOR EXAMPLE)

KEY BETWEEN POSITIONS



('H' MOUNTING AS SHOWN FOR EXAMPLE)

CUSTOMER COPY



UNLESS OTHERWISE SPECIFIED: DRAWN DATE NAME DIMENSIONS ARE IN INCHES [MM] THE INFORMATION HEREIN CONTAINS TOLERANCES: PROPRIETARY INFORMATION OF SULLINS ELECTRONICS AND IS NOT TO BE REPRODUCED, USED OR DISCLOSED TO OTHERS FOR ANY ANGULAR: ± 1° DECIMALS AUTHORIZED IN WRITING BY AN OFFICER OF SULLINS ELECTRONICS. .XX=± .02 [.5] .XXX=± .005 [.13] .XXXX=± .0005 [.013]

3

EDGECARD, .100 CC LP PURPOSE EXCEPT AS SPECIFICALLY PART NUMBER _C__DRA_-S_ CAGE CODE | DWG. NO. 54453 C10876 SCALE: 3:1

FILE NAME: C10876, __C__DRA_-OMIT,S38,S81,S328, S____, STD KEY IN POSITION, KEY BETWEEN POSITIONS

REV

SHEET 4 OF 4