**Mounting Option** 

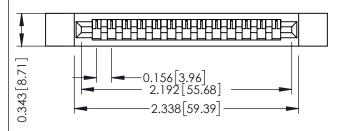
**Contact Detail** 

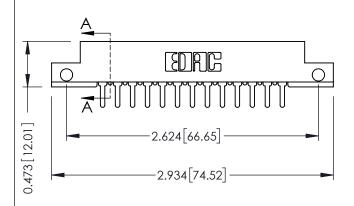
.128 (3.25) Dia. Side Mounting Holes PC Tail .046x.013(1.17x0.33) - Tail LG=.213(5.41) .156 [3.96] Contact Spacing x .200 [5.08] Row Spacing THIS IS A C.A.D. GENERATED DRAWING DO NOT MAKE MANUAL REVISIONS TO MASTER.



ISSUE NUMBER ORIGINAL

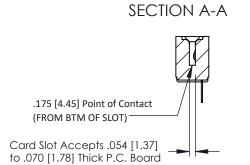






## **See Accompanying Pages for:**

- **Contact Bend Details**
- **Mounting Options**



ACAD REFERENCE NO.

307 / 357 Card Edge Connector Part Number: 357-013-425-112 **EDAC INC** ARE THE PROPERTY OF EDAC INC.,AND TORONTO, ONTARIO CANADA OR USED AS THE BASIS FOR THE YOUR CONNECTION TO QUALITY & SERVICE

THESE DRAWINGS AND SPECIFICATIONS SHALL NOT BE REPRODUCED, OR COPIED MANUFACTURE OR SALE OF APPARATUS WITHOUT WRITTEN PERMISSION.

DRAWN: J.LEE DATE: AUG. 11/09 CHECKED: DATE: OF 3 SCALE: NTS SHEET DRAWING NUMBER **ISSUE** 307 Assembly

307 ENG MASTER



