

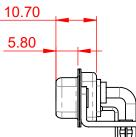
TOLERANCE UNLESS OTHERWISE SPECIFIED .X ±0.25 .XX ±0.13 .XXX ±0.05

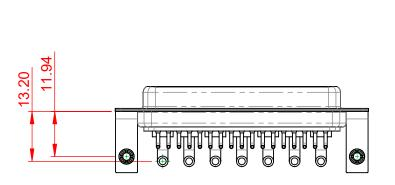
THIS IS A C.A.D. GENERATED DRAWING DO NOT MAKE MANUAL REVISIONS TO MASTER.



**ISSUE NUMBER** ORIGINAL

(1)





## NOTES:

MATERIAL: HOUSING: SHELL: CONTACT:

THERMOPLASTIC POLYESTER, UL94V-0 STEEL, TIN PLATED COPPER ALLOY, 30µ GOLD PLATED

**OPERATING TEMPERATURE:** 

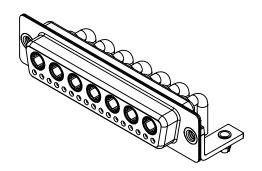
**POWER/CO-AX CONTACT RATING:** 20A (CURRENT) (IF PRESENT) SIGNAL CONTACT CURRENT RATING: 5A PER CONTACT SIGNAL CONTACT RESISTANCE:  $10m\Omega$  MAX.

**INSULATOR RESISTANCE:** DIELECTRIC WITHSTANDING VOLTAGE:

5000MΩ min.

-55°C ~ 125°C

1000V AC rms



| ŗ | COMBINATION D-SUB                    |   | SW REFERENCE NO.: 630 COMBO ASSEMBLY |                   |       |
|---|--------------------------------------|---|--------------------------------------|-------------------|-------|
| ļ |                                      |   | DRAWN: C.B                           | DATE: JAN. 01/201 | 19    |
| ļ |                                      |   | CHECKED:                             | DATE:             |       |
| ſ | EDAC INC                             | THESE DRAWINGS AND SPECIFICATIONS<br>ARE THE PROPERTY OF EDAC INCAND  | SCALE: (IN C.A.D. 1:1)               | SHEET 1 OF        | 2     |
|   | YOUR CONNECTION TO QUALITY & SERVICE | SHALL NOT BE REPRODUCED, OR COPIED<br>OR USED AS THE BASIS FOR THE<br>MANUFACTURE OR SALE OF APPARATUS<br>WITHOUT WRITTEN PERMISSION. | DRAWING NUMBER: 630-24W7640-2T3      |                   | ISSUE |
|   |                                      |   | PART NUMBER: 630-24W7                | 7640-2T3          | 1     |



THIS SERIES FULLY CONFORMS TO THE EUROPEAN UNION DIRECTIVES 2011/65/EU FOR RoHS COMPLIANCY.

