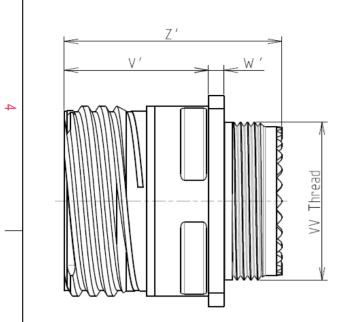
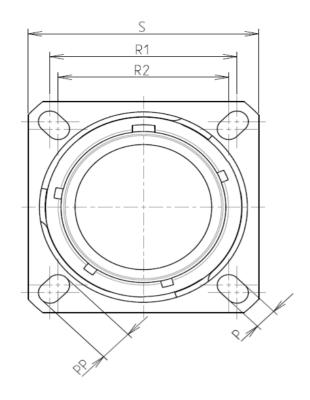
т	۵	п –	m	0







LAYOUT SHOWN AS

Keying Shown as example

CHARACTERISTICS

ယ

 \sim

-Mass

BASIC SERIES:

SHELL SIZE : 11

Н

SHELL TYPE : Square Flange Receptacle

CONTACT TYPE : Standard Crimp Contact

PLATING : J = Olive drab Cadmium

-Standard : Based on MIL-DTL-38999 Series III

-Shell Material	: Composite				
-Shell Plating	: Olive drab Cadmium				
-Insulator	: Thermoplastic				
-Contacts	: Copper Alloy				
-Seals & Grommet	: Silicon Elastomer				
-Contact Plating	: Gold over copper Alloy $0.8 \mu m$ minimum				
-Durability	: 500 Mating cycles				
-Delivered with Souriau contacts and Accessories					
-Temperature Range	65℃ to +175℃				
-Salt Spray	: 2000 hours				

: 10.1 g ± 10%

8D 0

G

11

J

35

Ρ

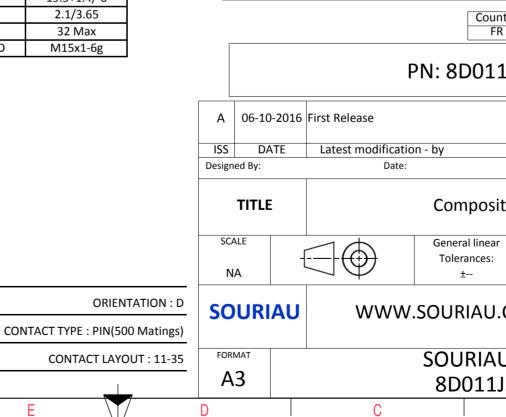
F

D

Connector dimension			
Dim	Nominal		
Р	3.25±0.2		
PP	4.93±0.2		
R1	20.62		
R2	18.26		
S	26.2±0.3		
V'	19.5+1.4/-0		
W'	2.1/3.65		
Ζ'	32 Max		
VV THREAD	M15x1-6g		

Е

SOURIAU shall not be liable for due to a use of the Products the Specifications issued by either (professional recommend



	Ξ		A		
					4
					3
S EXA	AMPLE				3
any non-conformity or damage which does not comply with or of the Parties or by a third party adation, technical notice.)					
untry FR	/ Jurisdiction & Control List Not Listed				
.1J35PD					
		CUSTOME		MOD N°	
site	ite Receptacle 8D series				
ar :			PROJECT		
			59 sument is the prop	perty of	1
SOURIAU it must not be reproduced or communicated without permission					
				SHEET 1/2	
713;	5PD-C B		A	1/2	J

ſ		ര	וד	m	D	0
		Contact Layout				Panel Cutout
4	-3	$ \begin{array}{c} & & & & & \\ & & & & \\ & & & & \\ & & & \\ & & & \\ & & & \\ & & & \\ & & & \\ & & & \\ & & & \\ & & & \\ & & & \\ & & & \\ & & & \\ & & & & \\ & & & \\ & & & \\ & & & \\ & & & \\ & & & \\ & & & \\ & & & \\ & & $			A	SQUARE FLANGE RECEPTACLE (TYPE 0) REAR MOUNTING
	2 +.085 (2.16) 3 +.138 (3.51) 4 +.138 (3.51) 5 +.085 (2.16) 6 +.000 (0.00)	Contacts Location Vaxis (mm) Contact position ID (mm) Location Y-axis (mm) contact position ID X-axis (mm) Y-axis (mm) +.146 (3.71) 8 138 (3.51) 045 (1.14) +.118 (3.00) 9 138 (3.51) 045 (1.14) 045 (1.14) 10 008 (2.16) +.118 (3.00) 045 (1.14) 11 +.009 (0.00) +.056 (1.42) 118 (3.00) 12 +.049 (1.24) 035 (0.89) 118 (3.00) - - -			۸ ۲	
	Shell Arrangement Nu size no. co	pplicable to MIL-DTL-38999 only) mber of Size Service Contact Supersedes natacts contacts rating location 13 22D M All MS27526-35				\øa_
ω						Dim ØA ØAA R1 ØT
						SOURIAU shall not be liable for any due to a use of the Products whi the Specifications issued by either of (professional recommendati
N						Country FR
						PN: 8D011J
					ISS DATE	
					Designed By:	Date: Composite
_					SCALE NA	General linear Tolerances:
					SOURIA	WWW.SOURIAU.C
					FORMAT A3	SOURIAU 8D011J3
l	Н	G	F	E	D	C

