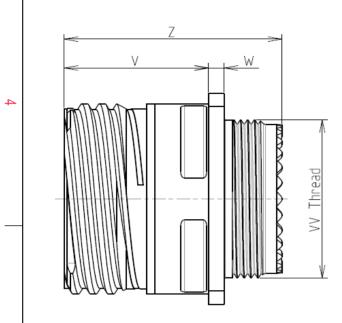
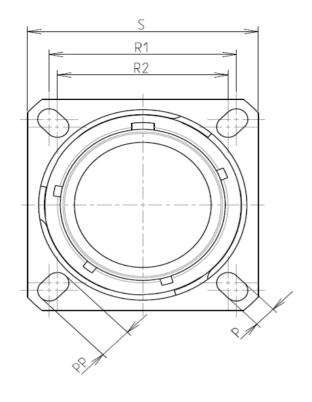
	T	D D	нт — — — — — — — — — — — — — — — — — — —	m	0
ſ	Г				







LAYOUT SHOWN AS

Keying Shown as example

CHARACTERISTICS

BASIC SERIES:

SHELL SIZE : 25

SHELL TYPE : Square Flange Receptacle

PLATING : Z = Black Zinc Nickel

Н

CONTACT TYPE : Standard Crimp Contact

ယ

 \sim

-Standard : Based on MIL-DTL-38999 Series III

-Shell Material	: Aluminium			
-Shell Plating	: Black Zinc Nickel			
-Insulator	: Thermoplastic			
-Contacts	: Copper Alloy			
-Seals & Grommet	: Silicon Elastomer			
-Contact Plating	: Gold over copper Alloy 0.8µm minimum			
-Durability	: 500 Mating cycles			
-Delivered without Souriau contacts				
-Temperature Range	: -65°C to +175°C			
-Salt Spray	: 500 hours			

8D 0

G

25

Ζ

90

Ρ

F

D

L

Connector dimension			
Dim	Nominal		
Р	3.91±0.2		
PP	6.15±0.2		
R1	38.1		
R2	34.93		
S	46±0.3		
V	20.07+0/-1.25		
W	2.1/3.2		
Z	31.5 Max		
VV THREAD	M37x1-6g		

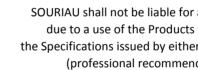
Delivered W/O Contacts


CONTACT LAYOUT : 25-90

CONTACT TYPE : PIN(500 Matings)

Е

ORIENTATION : D





	ω		A			
		I				
					4	
	1 7					
	1000					
		1				
	-					
S EXA	AMPLE				3	
	non-conformit		2			
	h does not co: he Parties or b		ty			
	on, technical n					
untry	Jurisd	liction & Con]		
FR		Not Listed]	2	
5Z90PDL						
		CLISTONAS		MOD N°		
		CUSTOME	R DRAWING			
um	Receptacl	e 8D ser	ies			
ar	NPRDS / PROJECT					
			359		1	
		This do	cument is the prop	perty of		
J.CC	.COM SOURIAU it must not be reproduced or					
	DRG N°	commur	nicated without pe	SHEET		
)PDL-C			1/2		
<u>_</u> J(B		A	,	J	
	2	I				

-	<u>т</u>	۵	н г	m	D	0	
		Contact Layout				Pa	anel Cutout
4		$ \begin{array}{c} \begin{array}{c} \begin{array}{c} \begin{array}{c} \begin{array}{c} \end{array} \\ \end{array} \\ \end{array} \\ \end{array} \\ \begin{array}{c} \end{array} \\ \end{array} \\ \begin{array}{c} \end{array} \\ \end{array} \\ \end{array} \\ \end{array} \\ \begin{array}{c} \end{array} \\ \end{array} $			Å	SQUARE FLANGE RECEPTACLE (TYPE 0)	
	Contact position ID Locatic (mm) A +.065 (1.65) B +.275 (6.99) C +.430 (10.67) D +.430 (12.45) E +.531 (13.49) G +.430 (12.45) H +.420 (10.67)	Y-axis (mm) Contact position ID X-axis (mm) Y-axis (mm) +.533 (13.54) a +.404 (10.26) +.125 (3.18) +.466 (11.84) b +.407 (11.10) +.000 (0.00) +.337 (18.56) c +.404 (10.26) 125 (3.18) +.227 (5.77) d +.314 (7.98) 221 (5.61) +.093 (2.26) e +.245 (6.22) 337 (8.56) 933 (2.36) f +.136 (3.45) 424 (10.77) 227 (5.77) g +.000 (0.00) 395 (10.03) 337 (8.56) h 136 (3.45) 424 (10.77)				ØA	ŏ <u>T_</u>
ယ	$\begin{array}{c} {\sf K} & + 0.65(1.65) \\ {\sf L} & - 0.65(1.85) \\ {\sf M} &275(6.99) \\ {\sf N} &275(6.99) \\ {\sf P} &490(12.45) \\ {\sf R} &531(13.49) \\ {\sf S} &531(13.49) \\ {\sf T} &490(12.45) \\ {\sf U} &200(12.45) \\ {\sf U} &275(6.99) \\ {\sf W} &065(1.85) \\ {\sf X} & + .136(3.45) \\ {\sf Y} & + .245(6.22) \\ {\sf Y} & + .245(6.22) \end{array}$	$\begin{array}{c c c c c c c c c c c c c c c c c c c $				Dim ØA ØAA R1 ØT	
	size ment no. contacts co contacts co 25 -90 4	Size ontacts Service rating Contact location Standard contact 8 e note) Twinax W. Ž M39029/90-529 M39029/91-53 16 I Y. X. X. AA M39029/58-364 M39029/56-355 20 I All others M39029/58-363 M39029/56-355	2			SOURIAU shall not be lia due to a use of the Pr the Specifications issued b (professional reco	oducts whi y either of
N						PN: 80	Country FR
					A 10-10-20 ISS DATE Designed By:	16 First Release	
					TITLE SCALE NA	Gener Gener	minium ral linear trances: ±
					SOURIA	U WWW.SOUF	RIAU.C
					FORMAT A3		JRIAU 025Z9
	Н	G	F	E	D	С	

