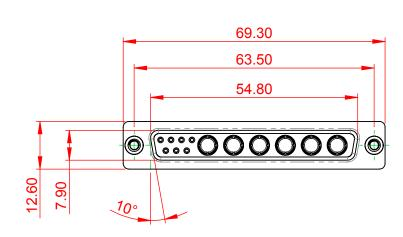
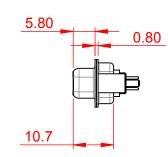


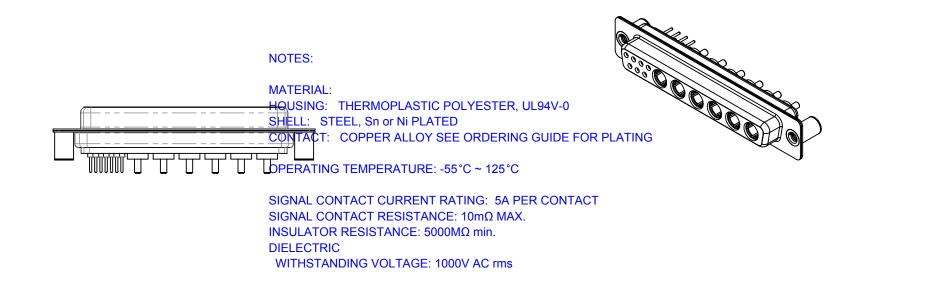
THIS IS A C.A.D. GENERATED DRAWING DO NOT MAKE MANUAL REVISIONS TO MASTER.

ISSUE NUMBER ORIGINAL

(1)



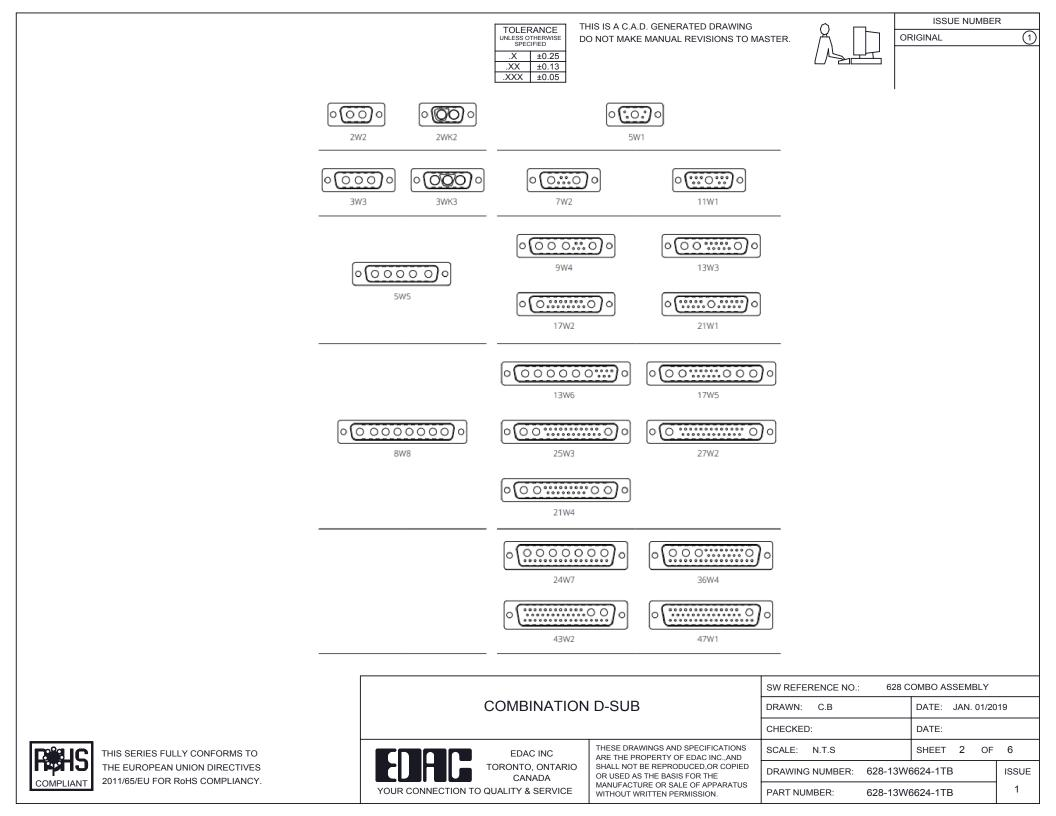




	COMBINATION D-SUB		SW REFERENCE NO.: 628 COMBO ASSEMBLY			
			DRAWN: C.B	DATE: JAN. 01/20	19	
			CHECKED:	DATE:		
	EDAC INC	THESE DRAWINGS AND SPECIFICATIONS ARE THE PROPERTY OF EDAC INC.,AND	SCALE: (IN C.A.D. 1:1)	SHEET 1 OF	4	
	TORONTO, ONTARIO CANADA	MANUFACTURE OR SALE OF APPARATUS	DRAWING NUMBER: 628-13W	6624-1TB	ISSUE	
	YOUR CONNECTION TO QUALITY & SERVICE		PART NUMBER: 628-13W	6624-1TB	1	



THIS SERIES FULLY CONFORMS TO THE EUROPEAN UNION DIRECTIVES 2011/65/EU FOR RoHS COMPLIANCY.



THIS IS A C.A.D. GENERATED DRAWING TOLERANCE UNLESS OTHERWISE SPECIFIED DO NOT MAKE MANUAL REVISIONS TO MASTER. .X ±0.25 .XX ±0.13 .XXX ±0.05





3W3 / 3WK3

33.30

5W1 Male/Female

7W2 Male/Female





(1)

1

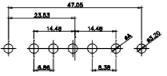
21W4 Male/Female



47.05 23.53 		33.30 33.50 35.50 35		63.50 31.75 98 9.70 04 9 0 0 0 0 0 0 0 0 0 0 0 0 0 0 0 0 0 0	5328
		11W1 Male/Female	27W2 Male/Femal	e	
47.06 23.03 14.45 14.45 90 90 90 90 90 90 90 90 90 90	8W8 Female			63.50 31.75 15.24 +++++++ ++++++++++++++++++++++++++++	<u>5578</u>
		17W2 Male/Female	21W1 Male/Femal	e	
CURRENT RATING 10A / 2.2 20A / 3.3 30A / 3.7 40A / 4.2	ΓΨΑ			47.05 23.03 23.03 23.03 23.03 23.05 23.05 23.05 25 25 25 25 25 25 25 25 25 25 25 25 25	
		COMBINATION D-SUB		SW REFERENCE NO.: 628 COMBO ASSEMBLY	
	COMBIN			DATE: JAN. 01/2019	
		THESE DRAWINGS AND SPECIFICATIONS	CHECKED: SCALE: N.T.S	DATE: SHEET 3 OF 4	
THIS SERIES FULLY CONFORMS TO THE EUROPEAN UNION DIRECTIVES	EDAC IN TORONTO, ON CANADA	ARE THE PROPERTY OF EDAC INC.,AND NTARIO SHALL NOT BE REPRODUCED,OR COPIED	DRAWING NUMBER: 628-13W		4 SSUE

5W5 Male

5W5 Female



8W8 Male

2011/65/EU FOR RoHS COMPLIANCY. COMPLIANT

			COMBO ASSEMBL		
COMBINATION D-SUB		DRAWN: C.B	DATE: JAN. 01		
		CHECKED:	DATE:		
EDAC INC	THESE DRAWINGS AND SPECIFICATIONS ARE THE PROPERTY OF EDAC INC.,AND	SCALE: N.T.S	SHEET 3 (		
TORONTO, ONT CANADA	OR USED AS THE BASIS FOR THE	DRAWING NUMBER: 628-13W	628-13W6624-1TB		
YOUR CONNECTION TO QUALITY & SER	/ICE MANUFACTURE OR SALE OF APPARATUS WITHOUT WRITTEN PERMISSION.	PART NUMBER: 628-13W	/6624-1TB		

 
 TOLERANCE UNLESS OTHERWISE
 THIS IS A C.A.D. GENERATED DRAWING DO NOT MAKE MANUAL REVISIONS TO MASTER.

 .X
 ±0.25





9W4 Male



25W3 Male



47.00 23.53 23.53 47.00 9.70 14.51 9.32 14.51 9.32 14.51 9.70 14.51 9.70 14.51 9.70 14.51 9.70 9.



36W4 Female



13W3 Male





51.00 30.50 13.72 16.62 5.74 15.24 1





13W6 Male



43W2 Male





.XX ±0.13 .XXX ±0.05

9W4 Female

13W3 Female



43W2 Female

47W1 Female

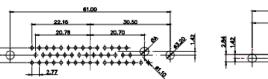


17W5 Male

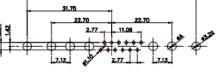
COMPLIANT

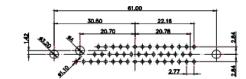












	SW REFERENCE N			V REFERENCE NO.: 628 COMBO ASSEMBLY	
	COMBINATION D-SUB		DRAWN: C.B	DATE: JAN. 01/20	)19
			CHECKED:	DATE:	
THIS SERIES FULLY CONFORMS TO	EDAC INC	THESE DRAWINGS AND SPECIFICATIONS ARE THE PROPERTY OF EDAC INC.,AND SHALL NOT BE REPRODUCED,OR COPIED OR USED AS THE BASIS FOR THE MANUFACTURE OR SALE OF APPARATUS WITHOUT WRITTEN PERMISSION.	SCALE: N.T.S	SHEET 4 OF	4
THE EUROPEAN UNION DIRECTIVES 2011/65/EU FOR RoHS COMPLIANCY.	TORONTO, ONTARIO CANADA		DRAWING NUMBER: 628-13W	6624-1TB	ISSUE
	YOUR CONNECTION TO QUALITY & SERVICE		PART NUMBER: 628-13W	6624-1TB	1