
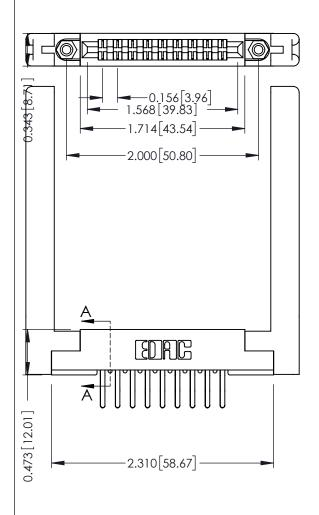
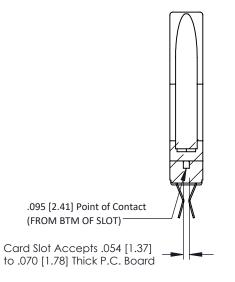
Mounting Option In-Line Card Guides **Contact Detail**

Extender Board Bend (Code 422 Contacts)





SECTION A-A



307 / 357 Card Edge Connector Part Number: 307-018-460-278

YOUR CONNECTION TO QUALITY & SERVICE

NTS

J.LEE

307 Assembly

307 ENG MASTER

DATE: AUG. 11/09

SHEET 1 OF 3

See Accompanying Pages for:

- **Contact Bend Details**
- **Mounting Options**



