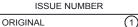
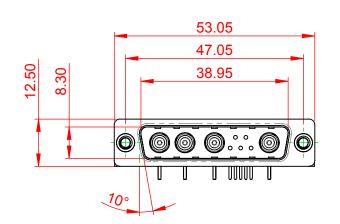
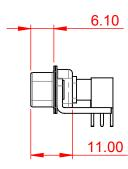


THIS IS A C.A.D. GENERATED DRAWING DO NOT MAKE MANUAL REVISIONS TO MASTER.







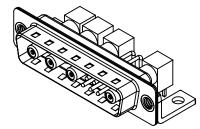


NOTES:

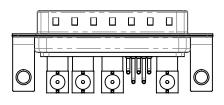
MATERIAL: HOUSING: THERMOPLASTIC POLYESTER, UL94V-0 SHELL: STEEL, Sn or Ni PLATED CONTACT: COPPER ALLOY SEE ORDERING GUIDE FOR PLATING

OPERATING TEMPERATURE: -55°C ~ 125°C

SIGNAL CONTACT CURRENT RATING: 5A PER CONTACT SIGNAL CONTACT RESISTANCE: 10mQ MAX. INSULATOR RESISTANCE: 5000MΩ min. DIELECTRIC WITHSTANDING VOLTAGE: 1000V AC rms

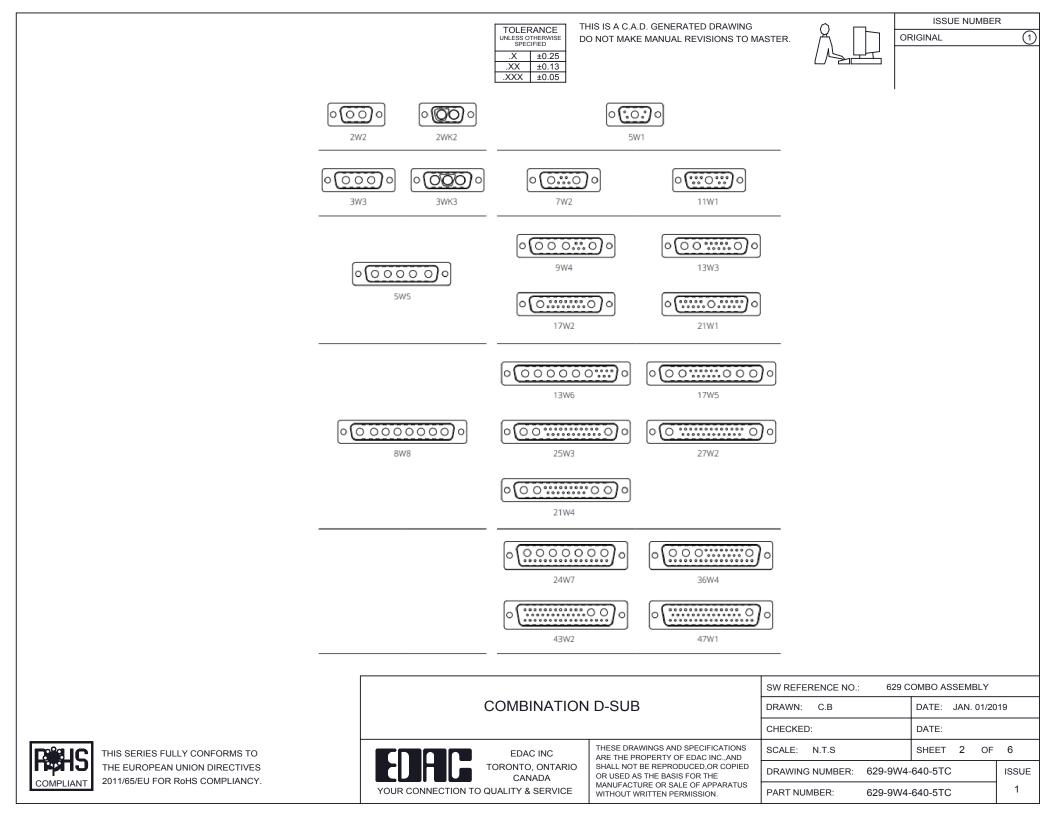


| | | SW REFERENCE NO.: 629 COMBO ASSEMBLY | | | |
|--------------------------------------|--|--------------------------------------|------------|-------|--|
| COMBINATION | DRAWN: C.B | DATE: JAN. 01/20 | 19 | | |
| | CHECKED: | DATE: | | | |
| EDAC INC | THESE DRAWINGS AND SPECIFICATIONS ARE THE PROPERTY OF EDAC INC.,AND SHALL NOT BE REPRODUCED,OR COPIED OR USED AS THE BASIS FOR THE MANUFACTURE OR SALE OF APPARATUS WITHOUT WRITTEN PERMISSION. | SCALE: (IN C.A.D. 1:1) | SHEET 1 OF | 4 | |
| TORONTO, ONTARIO CANADA | | DRAWING NUMBER: 629-9W4-640-5TC | | ISSUE | |
| YOUR CONNECTION TO QUALITY & SERVICE | | PART NUMBER: 629-9W4 | -640-5TC | 1 | |





THIS SERIES FULLY CONFORMS TO THE EUROPEAN UNION DIRECTIVES 2011/65/EU FOR RoHS COMPLIANCY.





THIS IS A C.A.D. GENERATED DRAWING DO NOT MAKE MANUAL REVISIONS TO MASTER.



2W2 / 2WK2

3W3 / 3WK3

5W1 Male/Female

7W2 Male/Female

11W1 Male/Female





ISSUE NUMBER

ORIGINAL

 $\overline{(1)}$

5W5 Male



PCB EDGE

8W8 Male



PCB EDGE



PCB EDGE

PCB EDGE

2.77

PCB EDGE

27W2 Male/Female

21W4 Male/Female

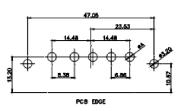


21W1 Male/Female



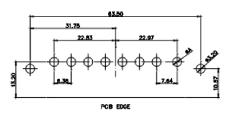
| | | SW REFERENCE NO.: 629 COMBO ASSEMBLY | | | |
|--------------------------------------|---|--------------------------------------|-------------|-------|--|
| COMBINATION | DRAWN: C.B | DATE: JAN. 01/20 |)19 | | |
| | | | | DATE: | |
| EDAC INC | ARE THE PROPERTY OF EDAC INC., AND SHALL NOT BE REPRODUCED, OR COPIED VADA OR USED AS THE BASIS FOR THE MANUFACTURE OR SALE OF APPARATUS | SCALE: N.T.S | SHEET 3 OF | 4 | |
| TORONTO, ONTARIO CANADA | | DRAWING NUMBER: 629- | 9W4-640-5TC | ISSUE | |
| YOUR CONNECTION TO QUALITY & SERVICE | | PART NUMBER: 629- | 9W4-640-5TC | 1 | |





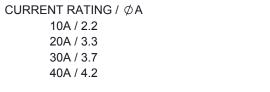


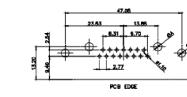
10A / 2.2 20A / 3.3 30A / 3.7 40A / 4.2





17W2 Male/Female



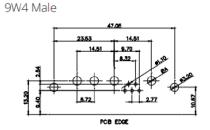


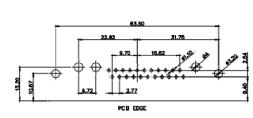



THIS SERIES FULLY CONFORMS TO THE EUROPEAN UNION DIRECTIVES 2011/65/EU FOR RoHS COMPLIANCY. TOLERANCE UNLESS OTHERWISE SPECIFIED DO NOT MAKE MANUAL REVISIONS TO MASTER.



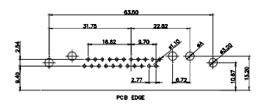








25W3 Female



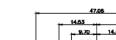
13W3 Male





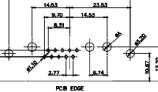
25W3 Male





24.77

23.36



31.75

32.00

15.50

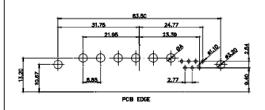
21.9

PCB EDGE

36W4 Female



13W6 Male





0.50

2.77

22,16

20.78

20.70

13.72

PCB EDGE

13W6 Female

13W3 Female

 .X
 ±0.25

 .XX
 ±0.13

 .XXX
 ±0.05

9W4 Female

43W2 Female

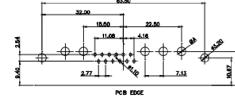


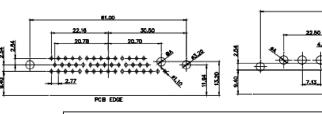
17W5 Male

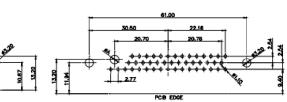












| PCB EDGE | PCB EDGE | · • | PCB EDGE | * t PCB EDGE | 1 | - | |
|--|--------------------------------------|--|---|---------------------------------|------------|-------|--|
| | COMBINATION D-SUB | | SW REFERENCE NO.: 629 COMBO ASSEMBLY | | | | |
| | | | DRAWN: C.B | DATE: JAN. 01/20 | 19 | | |
| | | | CHECKED: | DATE: | | | |
| THIS SERIES FULLY CONFORMS TO THE EUROPEAN UNION DIRECTIVES | | EDAC INC TORONTO, ONTARIO CANADA | THESE DRAWINGS AND SPECIFICATIONS ARE THE PROPERTY OF EDAC INC., AND SHALL NOT BE REPRODUCED, OR COPIED OR USED AS THE BASIS FOR THE | SCALE: N.T.S | SHEET 4 OF | 4 | |
| | | | | DRAWING NUMBER: 629-9W4-640-51C | | ISSUE | |
| COMPLIANT 2011/65/EU FOR RoHS COMPLIANCY. | YOUR CONNECTION TO QUALITY & SERVICE | | MANUFACTURE OR SALE OF APPARATUS WITHOUT WRITTEN PERMISSION. | PART NUMBER: 629-9W4 | -640-5TC | 1 | |