Mounting Option 112-.128 (3.25) Dia. Side Mounting Holes 0.343[8.71] Card Slot Accepts .054 (1.37) to .070 (1.78) Thick P.C. Board 0.156 3.96

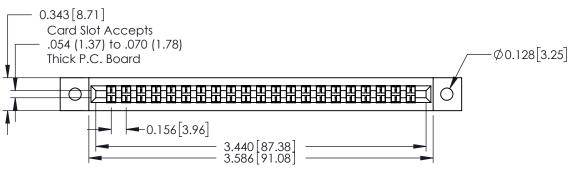
Contact Detail

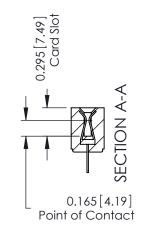
520-P.C. Tail .046x.015(1.17x0.38) - Tail LG.=.213(5.41) .156 [3.96] Contact Spacing with Single Centreline Row

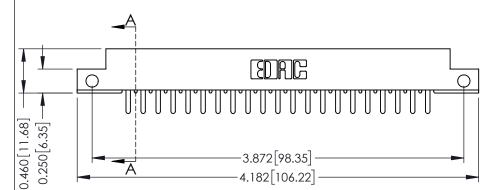
THIS IS A C.A.D. GENERATED DRAWING DO NOT MAKE MANUAL REVISIONS TO MASTER.



ISSUE NUMBER ORIGINAL







See Accompanying Pages for: Mounting Options

306 / 316 / 356 Card Edge Connector Part Number: 306-021-520-112

YOUR CONNECTION TO QUALITY & SERVICE

EDAC INC TORONTO, ONTARIO CANADA

THESE DRAWINGS AND SPECIFICATIONS ARE THE PROPERTY OF EDAC INC., AND SHALL NOT BE REPRODUCED, OR COPIED OR USED AS THE BASIS FOR THE MANUFACTURE OR SALE OF APPARATUS WITHOUT WRITTEN PERMISSION.

	ACAD REFERENCE NO.	306 ENG MASTER	
	DRAWN: J.LEE	DATE: SEPT. 14/09	
	CHECKED:	DATE:	
	SCALE: NTS	SHEET 1	OF 2
	DRAWING NUMBER		ISSUE
	306 Assembly		1

