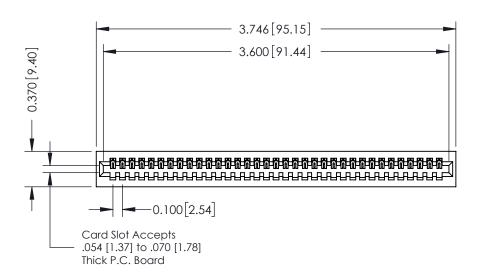
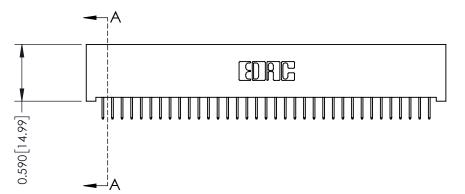
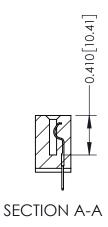
**Mounting Option** 01-No Mounting Lugs

**Contact Detail** 

524-P.C. Tail .018 Sq.(0.46 Sq.) - Tail LG=.185(4.70) .100 [2.54] Contact Spacing x .200 [5.08] Row Spacing







## **See Accompanying Pages for:**

- **Contact Bend Details**
- **Mounting Options**

| 342 / 392 Card Edge Connector |
|-------------------------------|
| Part Number: 342-035-524-101  |

YOUR CONNECTION TO QUALITY & SERVICE

|   | ACAD REFERENCE NO | 342 ENG MASTER   |
|---|-------------------|------------------|
|   | DRAWN: J.LEE      | DATE: OCT. 06/09 |
|   | CHECKED:          | DATE:            |
|   | SCALE: NTS        | SHEET 1 OF 3     |
| ) | DRAWING NUMBER    | ISSUE            |

342 Assembly

THIS IS A C.A.D. GENERATED DRAWING DO NOT MAKE MANUAL REVISIONS TO MASTER. ISSUE NUMBER

ORIGINAL

1



| 342 / 392 Series Card Edge Connector |   |          | ACAD REFERENCE NO. 342 ENG MASTER |                  |        |  |
|--------------------------------------|---|----------|-----------------------------------|------------------|--------|--|
| Contact Bend Detail                  |   | DRAWN:   | J.LEE                             | DATE: OCT. 06/09 |        |  |
|                                      |   | CHECKED: |                                   | DATE:            |        |  |
| I A II A II A IORONIO, ONIARIO       | THESE DRAWINGS AND SPECIFICATIONS ARE THE PROPERTY OF EDAC INC.,AND SHALL NOT BE REPRODUCED,OR COPIED OR USED AS THE BASIS FOR THE MANUFACTURE OR SALE OF APPARATUS WITHOUT WRITTEN PERMISSION. | SCALE:   | NTS                               | SHEET :          | 2 OF 3 |  |
|                                      |   | DRAWING  | NUMBER                            |                  | ISSUE  |  |
| YOUR CONNECTION TO QUALITY & SERVICE |   | 3        | 42 Assembly                       |                  | 1      |  |

THIS IS A C.A.D. GENERATED DRAWING DO NOT MAKE MANUAL REVISIONS TO MASTER



ISSUE NUMBER

ORIGINAL

1



| 342 / 392 Card Edge Conne            | ACAD REFERENCE NO. 342 ENG MASTER                             |                |         |           |
|--------------------------------------|---|----------------|---------|-----------|
| Mounting Options                     |   | DRAWN: J.LEE   | DATE: O | CT. 06/09 |
|                                      |   | CHECKED:       | DATE:   |           |
| EDAC INC                             | OR USED AS THE BASIS FOR THE MANUFACTURE OR SALE OF APPARATUS | SCALE: NTS     | SHEET : | 3 OF 3    |
| TORONTO, ONTARIO                     |   | DRAWING NUMBER | •       | ISSUE     |
| YOUR CONNECTION TO QUALITY & SERVICE |   | 342 Assembly   |         | 1         |