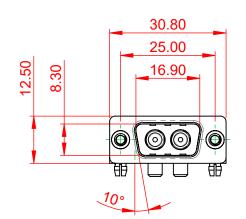
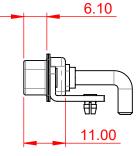


THIS IS A C.A.D. GENERATED DRAWING DO NOT MAKE MANUAL REVISIONS TO MASTER.



| ISSUE NUMBER |     |
|--------------|-----|
| ORIGINAL     | (1) |





## NOTES:

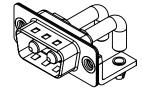
MATERIAL: HOUSING: THERMOPLASTIC POLYESTER, UL94V-0 SHELL: STEEL, NICKEL PLATED CONTACT: COPPER ALLOY, 30µ GOLD PLATING

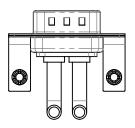
OPERATING TEMPERATURE: -55°C ~ 125°C

SIGNAL CONTACT CURRENT RATING: 5A PER CONTACT SIGNAL CONTACT RESISTANCE: 10mQ MAX. INSULATOR RESISTANCE: 5000MΩ min. DIELECTRIC WITHSTANDING VOLTAGE: 1000V AC rms

CONTACT CODE 40 POWER CONTACT FOOTPRINT - 13.20mm 40 IS STANDARD AS SHOWN ON SHEETS 3 & 4 CONTACT CODE 50 POWER CONTACT FOOTPRINT - 20.33mm

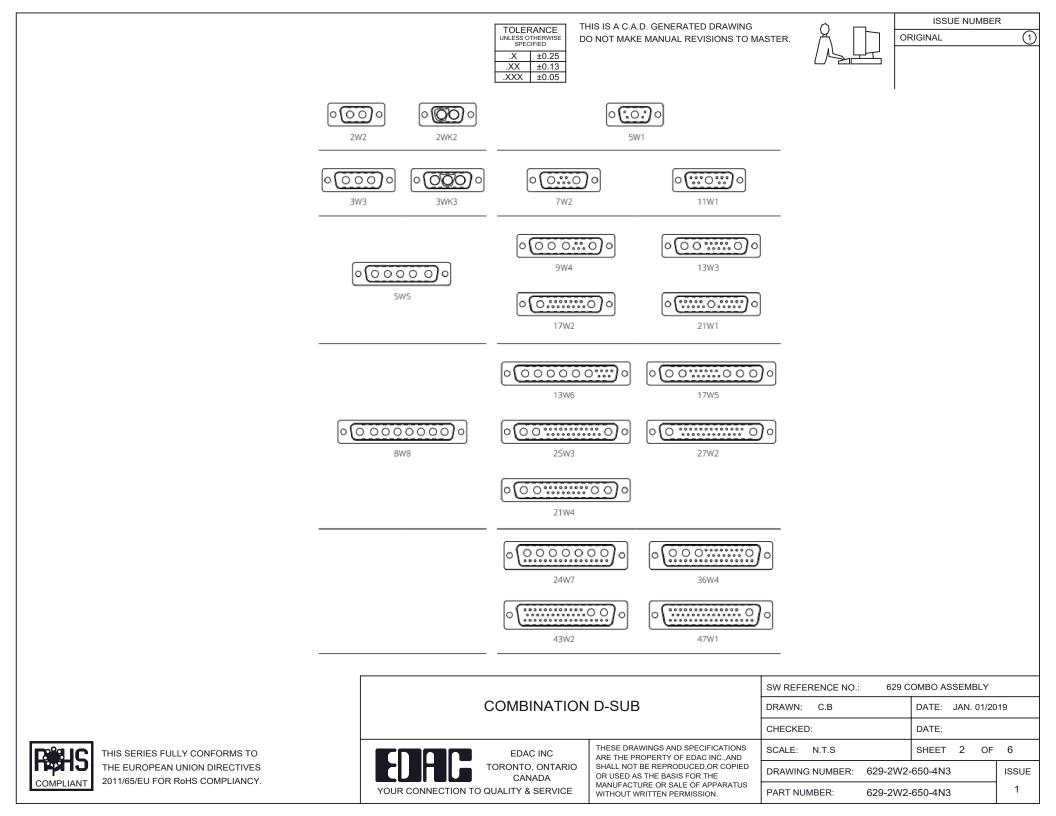
|  |                                      | SW REFERENCE NO.: 629 COMBO ASSEMBLY                                   |                                 |                  |       |
|--|--------------------------------------|--|---------------------------------|------------------|-------|
|  |                                      |  | DRAWN: C.B                      | DATE: JAN. 01/20 | 19    |
|  |                                      |  | CHECKED:                        | DATE:            |       |
|  | EDAC INC                             | THESE DRAWINGS AND SPECIFICATIONS<br>ARE THE PROPERTY OF EDAC INC.,AND | SCALE: (IN C.A.D. 1:1)          | SHEET 1 OF       | 4     |
|  | YOUR CONNECTION TO QUALITY & SERVICE | SHALL NOT BE REPRODUCED, OR COPIED OR USED AS THE BASIS FOR THE        | DRAWING NUMBER: 629-2W2-650-4N3 |                  | ISSUE |
|  |                                      | MANUFACTURE OR SALE OF APPARATUS<br>WITHOUT WRITTEN PERMISSION.        | PART NUMBER: 629-2W2            | -650-4N3         | 1     |







THIS SERIES FULLY CONFORMS TO THE EUROPEAN UNION DIRECTIVES 2011/65/EU FOR RoHS COMPLIANCY.





THIS IS A C.A.D. GENERATED DRAWING DO NOT MAKE MANUAL REVISIONS TO MASTER.



ISSUE NUMBER ORIGINAL

 $\overline{(1)}$ 

2W2 / 2WK2

3W3 / 3WK3

5W1 Male/Female

7W2 Male/Female

11W1 Male/Female





5W5 Male



PCB EDGE

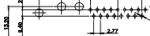
8W8 Male



PCB EDGE



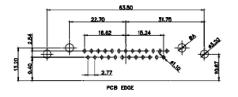
PCB EDGE



21W4 Male/Female

PCB EDGE

27W2 Male/Female

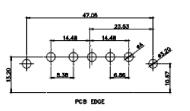


21W1 Male/Female



|           |                  |   | SW REFERENCE NO.: 629 COMBO ASSEMBLY |                  |       |
|-----------|------------------|---|--------------------------------------|------------------|-------|
|           | COMBINATION      | D-SUB   | DRAWN: C.B                           | DATE: JAN. 01/20 | 19    |
|           |                  |   | CHECKED:                             | DATE:            |       |
| 0         | EDAC INC         | THESE DRAWINGS AND SPECIFICATIONS<br>ARE THE PROPERTY OF EDAC INCAND  | SCALE: N.T.S                         | SHEET 3 OF       | 4     |
| ES<br>CY. | TORONTO, ONTARIO | SHALL NOT BE REPRODUCED, OR COPIED<br>OR USED AS THE BASIS FOR THE<br>MANUFACTURE OR SALE OF APPARATUS<br>WITHOUT WRITTEN PERMISSION. | DRAWING NUMBER: 629-2W2              | -650-4N3         | ISSUE |
|           |                  |   | PART NUMBER: 629-2W2                 | -650-4N3         | 1     |



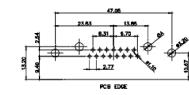


8W8 Female



17W2 Male/Female





THIS SERIES FULLY CONFORMS TO THE EUROPEAN UNION DIRECTIVES COMPLIANT 2011/65/EU FOR RoHS COMPLIANCY

THIS IS A C.A.D. GENERATED DRAWING TOLERANCE UNLESS OTHERWISE SPECIFIED DO NOT MAKE MANUAL REVISIONS TO MASTER.















13W3 Male





25W3 Male





2.77

24.77

23.3

PCB EDGE

PCB EDGE

31.75

21.9

36W4 Female



13W6 Male





30.50

2.77

22.16

20.76

13W6 Female

.X ±0.25 .XX ±0.13 .XXX ±0.05

## 43W2 Female

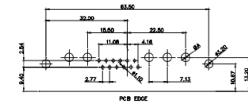


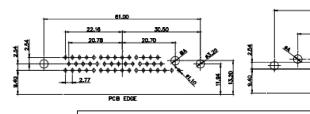
17W5 Male







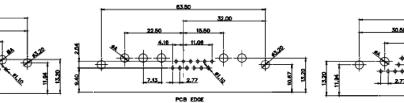


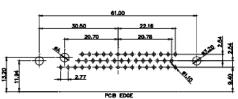


20.7

13.72

PCB EDGE





|  |  | SW REFERENCE NO.: 629  | SW REFERENCE NO.: 629 COMBO ASSEMBLY |  |  |
|--|--|------------------------|--------------------------------------|--|--|
|  | COMBINATION D-SUB  | DRAWN: C.B             | DATE: JAN. 01/2019                   |  |  |
|  |  | CHECKED:               | DATE:                                |  |  |
| THIS SERIES FULLY CONFORMS TO<br>THE EUROPEAN UNION DIRECTIVES | EDAC INC THESE DRAWINGS AND SPEC   | I JOALL. N.I.J         | SHEET 4 OF 4                         |  |  |
|  | TORONTO, ONTARIO<br>CANADA OR USED AS THE BASIS FOR                                      | DRAWING NUMBER: 629-2W | 2-650-4N3 ISSUE                      |  |  |
| COMPLIANT 2011/65/EU FOR RoHS COMPLIANCY.                      | YOUR CONNECTION TO QUALITY & SERVICE MANUFACTURE OR SALE OF A<br>WITHOUT WRITTEN PERMISS |                        | 2-650-4N3 1                          |  |  |





13W3 Female