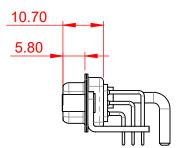


| TOLERANCE<br>UNLESS OTHERWISE<br>SPECIFIED |       |  |  |
|--|-------|--|--|
| .X   | ±0.25 |  |  |
| .XX  | ±0.13 |  |  |
| .XXX                                       | ±0.05 |  |  |

THIS IS A C.A.D. GENERATED DRAWING DO NOT MAKE MANUAL REVISIONS TO MASTER.



ISSUE NUMBER ORIGINAL



NOTES:

MATERIAL:

**HOUSING:** THERMOPLASTIC POLYESTER, UL94V-0

SHELL: STEEL, NICKEL PLATED

CONTACT: COPPER ALLOY, GOLD FLASH PLATED

**OPERATING TEMPERATURE:** -55°C ~ 125°C

POWER/CO-AX CONTACT RATING: 20A (CURRENT)

(IF PRESENT)

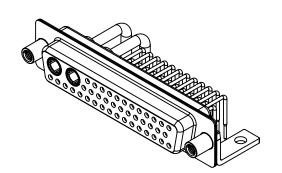
SIGNAL CONTACT CURRENT RATING: 5A PER CONTACT

SIGNAL CONTACT RESISTANCE:  $10m\Omega$  MAX.

**INSULATOR RESISTANCE:** 5000MΩ min.

**DIELECTRIC** 

WITHSTANDING VOLTAGE: 1000V AC rms



| 20.33 | 11.94 |   |  |          |
|-------|-------|---|--|----------|
|       |       | 1 |  | <b>(</b> |

## **COMBINATION D-SUB**



EDAC INC TORONTO, ONTARIO CANADA

THESE DRAWINGS AND SPECIFICATIONS ARE THE PROPERTY OF EDAC INC., AND SHALL NOT BE REPRODUCED, OR COPIED OR USED AS THE BASIS FOR THE MANUFACTURE OR SALE OF APPARATUS WITHOUT WRITTEN PERMISSION.

|   | SW REFERENCE NO.: 630 COMBO ASSEMBLY |                    |  |  |  |
|---|--------------------------------------|--------------------|--|--|--|
|   | DRAWN: C.B                           | DATE: JAN. 01/2019 |  |  |  |
|   | CHECKED:                             | DATE:              |  |  |  |
|   | SCALE: (IN C.A.D. 1:1)               | SHEET 1 OF 2       |  |  |  |
| ĺ | DRAWING NUMBER: 630-43W/             | 2250-2NE ISSUE     |  |  |  |

DRAWING NUMBER 03U-43VVZZ3U-ZIVE PART NUMBER: 630-43W2250-2NE

THIS SERIES FULLY CONFORMS TO THE EUROPEAN UNION DIRECTIVES 2011/65/EU FOR RoHS COMPLIANCY.

TOLERANCE UNLESS OTHERWISE SPECIFIED

.X ±0.25 .XX ±0.13 .XXX ±0.05

THIS IS A C.A.D. GENERATED DRAWING DO NOT MAKE MANUAL REVISIONS TO MASTER.



ISSUE NUMBER (1) **ORIGINAL** 

00 2W2

2WK2

o (°:⊙:°

5W1

00000 3W3

0000) 3WK3

0...0 7W2

...0...

11W1

00000 5W5

9W4

000::::0

13W3

0:::::::0 17W2

..... 21W1

(00:::::000 000000:::

17W5

00000000 8W8

000::::::0 25W3

13W6

O :::::::::::: O 27W2


0000000

21W4

00000000 24W7







**COMBINATION D-SUB** 

YOUR CONNECTION TO QUALITY & SERVICE

EDAC INC TORONTO, ONTARIO CANADA

THESE DRAWINGS AND SPECIFICATIONS ARE THE PROPERTY OF EDAC INC..AND SHALL NOT BE REPRODUCED,OR COPIED OR USED AS THE BASIS FOR THE MANUFACTURE OR SALE OF APPARATUS WITHOUT WRITTEN PERMISSION.

| SW REFERENCE NO.:       | 630 COMBO ASSEMBLY |         |      |       |      |    |
|-------------------------|--------------------|---------|------|-------|------|----|
| DRAWN: C.B              |                    | DATE:   | JAN. | 01/20 | 19   |    |
| CHECKED:                |                    | DATE:   |      |       |      |    |
| SCALE: N.T.S            |                    | SHEET   | 2    | OF    | 2    |    |
| DRAWING NUMBER: 630-43W |                    | 2250-2N | E    |       | ISSL | JE |

630-43W2250-2NE

PART NUMBER:

COMPLIANT