# **DA Series** Miniature Single Pole Rocker Switches

### Features/Benefits

- Nice actuator styling with multiple options
- Guards to prevent accidental actuation
- Momentary and maintained functions
- IP65 splash proof rubber boot option
- RoHS compliant

c **Fl**us UL 61058-1

## Typical Applications

- Small appliances
- Computers and peripherals
- Medical instrumentation



### **Specifications**

CONTACT RATING:

16 AMPS @ 125 VAC, 1/3 HP;

10 AMPS @ 250 VAC, 1/2 HP. 10 AMPS @ 125 VAC, 6 AMPS @ 250 VAC.

ELECTRICAL LIFE: 10,000 make and break cycles at full load.

INSULATION RESISTANCE:  $10^8 \Omega$  min.

DIELECTRIC STRENGTH: 1,500 VRMS @ sea level. OPERATING TEMPERATURE: -20°C to +85°C

### **Materials**

HOUSING AND ACTUATOR: 6/6 nylon (UL94V-2), black, matte finish.

ILLUMINATED ACTUATOR: Polycarbonate, matte finish.

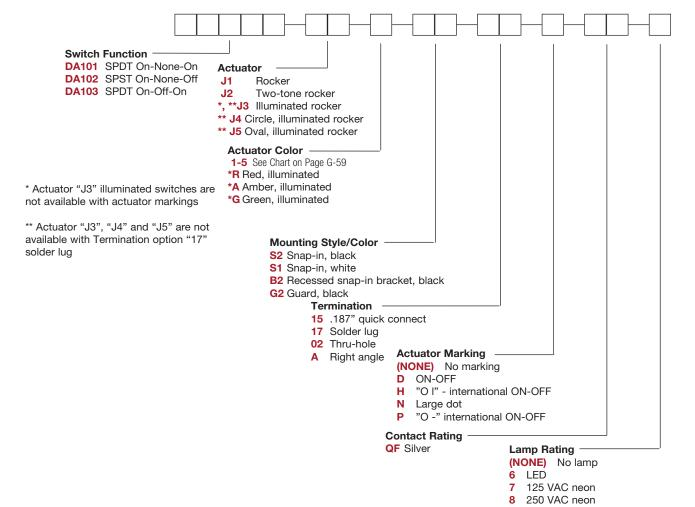
CENTER CONTACTS: Silver plated, copper alloy.

END CONTACTS: Silver plated. ALL TERMINALS: Silver plated, copper alloy.

NOTE: Specifications and materials listed above are for switches with standard options. For information on specific and custom switches, consult Customer Service Center.

## **Build-A-Switch**

To order, simply select desired option from each category and place in the appropriate box. Available options are shown and described on pages G-57 through G-59. For additional options not shown in catalog, consult Customer Service Center.



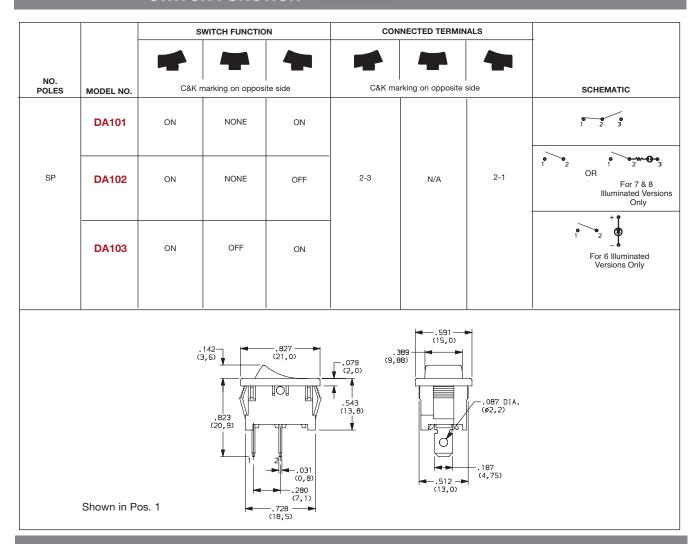


www.ckswitches.com



# **DA Series** Miniature Single Pole Rocker Switches

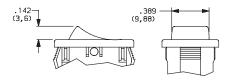
#### **SWITCH FUNCTION** -----



### **ACTUATOR** -0-00-00-0-00-0

J1 ROCKER

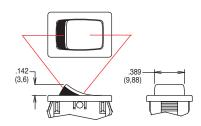
\*J3 ILLUMINATED ROCKER



NOTE: J3 actuator available with DA102 switch functions, 7&8 lamp ratings and not available with O2 and A termination options.

\* J3 actuator not available with markings or Termination option "17" solder lug





### NOTE:

G-58

- 1. Available with DA102 switch function only.
- 2. Available with None or P actuator marking options only.



Dimensions are shown: Inches (mm) Specifications and dimensions subject to change

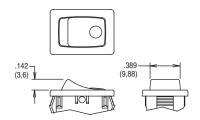


# **DA Series**

# Miniature Single Pole Rocker Switches

### ACTUATOR -0-00-00-0

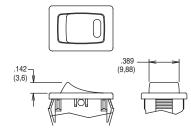
J4 CIRCLE, ILLUMINATED ROCKER



NOTE: Available with DA102 switch function and

- 7 & 8 lamp ratings combinations only. Not available with O2 and A termination options.
- \* J4 actuator not available with Termination option "17" solder lug


J5 OVAL, ILLUMINATED ROCKER



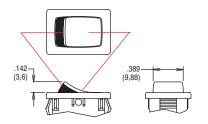
NOTE: Available with DA102 switch function and

- 6 lamp rating combinations only. Not available with O2 and A termination options.
- J5 actuator not available with Termination option "17" solder lug

# **ACTUATOR COLOR**



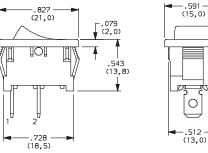
J2 only	OPTION CODE	TOP	IATOR COLOR BOTTOM
	1	WHITE	RED
	2	WHITE	BLACK
	3	RED	WHITE
	4	BLACK	WHTE
	5	BLACK	RED



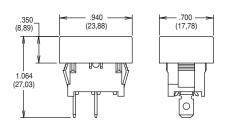
### **MOUNTING STYLE/COLOR** -----

**S2** SNAP-IN, BLACK

\$1 SNAP-IN, WHITE

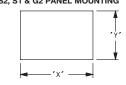






NOTE: Available with DA10X switch functions only.

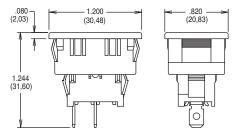
S2, S1 & G2 PANEL MOUNTING



	PANEL THICKNESS	"X"	"Y"
	0.030-0.049 (0,75-1,25)	0.756004 (19,2-0,1)	0.512+.004 (13,0+0,1)
0.049-0.079 (1,25-2,0)		0.764004 (19,4-0,1)	0.512+.004 (13,0+0,1)
	0.079-0.118 (2,0-3,0)	0.779004 (19,8-0,1)	0.512+.004 (13,0+0,1)

Actuator shown in Pos. 1

## **B2** RECESSED SNAP-IN BRACKET, BLACK



NOTE: Available with DA10X switch functions only.

### **B2 PANEL MOUNTING**

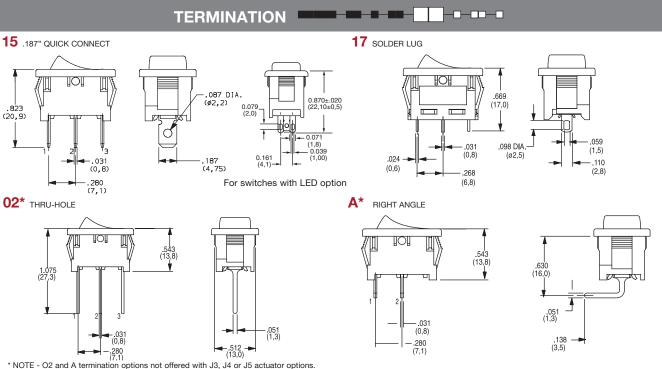


PANEL THICKNESS	"Y"
0.030-0.049 (0,75-0,25)	1.068 (27,13)
0.049-0.079 (1,25-2,0)	1.076 (27,33)
0.079-0.118 (2.0-3.0)	1.092 (27.74)



Dimensions are shown: Inches (mm) Specifications and dimensions subject to change





### **ACTUATOR MARKING** N LARGE DOT **P** o -**NONE** NO MARKING **H** 01 D ON-OFF ON 0 OFF 0

All models shown in Pos. 1 Markings not available with J3 actuator

NOTE: Orientation of actuator marking and terminals.

# **CONTACT MATERIAL**

OPTION CODE	CONTACT AND TERMINAL MATERIAL	RATINGS	
QF	SILVER	POWER	16 AMPS @ 125 VAC; 1/3 HP; 10 AMPS @ 250 VAC; 1/2 10 AMPS @ 125 VAC, 6 AMPS @ 250 VAC

<sup>\*</sup> Note: See Technical Data section of this catalog for RoHS compliant and compatible definitions and specifications.

# **ACCESSORIES LAMP RATING** 216C00000 IP65 SPLASH PROOF RUBBER BOOT (NONE) NO LAMP 6 LED RATING @ 10 mA V<sub>f</sub>=1.85V **7** 125 VAC 33kΩ NEON 8 250 VAC 150kΩ NEON .551 (14,0) -.787 (20,0) .142 (3,6) -.957 (24,3) Third Angle Projection Dimensions are shown: Inches (mm)

G-60

Specifications and dimensions subject to change