SIEMENS

Data sheet

3VA5120-4EC36-1AA0



circuit breaker 3VA5 UL frame 125 breaking capacity class S 25kA @ 480 V 3-pole, line protection TM230, FTAM, In=20A overload protection Ir=20A fixed short-circuit protection Ii=7.5...15 x In UL489 SB (naval), 50 deg. cel. cable connection on both sides

Model	
product brand name	SENTRON
product designation	Molded-case circuit breaker
product designation / according to UL file	SEAM
Product version	System protection
design of the load switch / according to UL 489 / Heating, Air Conditioning, and Refrigeration circuit breaker (HACR Type)	Yes
design of the load switch / according to UL 489 / High- Intensity-Discharge circuit breaker (HID Type)	Yes
design of the load switch / according to UL 489 / Switching Duty circuit breaker (SWD Type)	Yes
design of the overcurrent release	TM230
protection function of the overcurrent release	LI
number of poles	3
General technical data	
operating voltage / at AC / rated value	690 V
power loss [W] / maximum	12.2 W
Active power loss / for rated value of the current / at AC / in hot operating state / per pole	4.07 W
mechanical service life (switching cycles) / typical	20 000
Electrical endurance (switching cycles) / at AC-1 / at 380/415 V 50/60 Hz	8 000
Electrical endurance (switching cycles) / at AC-1 / at 690 V 50/60 Hz	4 000
electrical endurance (switching cycles) / at 480 V	8 000
electrical endurance (switching cycles) / at 600 V	4 000
Neutral conductors / upgradeable/retrofittable	No
ground-fault monitoring version	without
product function	
 communication function 	No
 other measurement function 	No
Net Weight	0.934 kg
Current	
marking / according to UL 489 / 100%-rated breaker	No
operational current	
• at 40 °C	20 A
● at 45 °C	20 A
● at 50 °C	19 A
● at 55 °C	19 A
• at 60 °C	19 A
● at 65 °C	18 A
● at 70 °C	18 A

Switching capacity according to IEC 60947	
switching capacity class of the circuit breaker	S
design of short-circuit protection	For switching power values in DC networks, see the 3VA molded case circuit breaker device manual; link to be found under Service & Support in the last chapter
switching capacity according to UL 489	
breaking capacity current	
• at 240 V	65 kA
● at 480 V	25 kA
● at 600 Y/347 V	14 kA
djustable parameters	
product feature / for L-tripping / selectable characteristic function	No
type of value list setting current (Ir) / for L-tripping / with I2t characteristic	Fest
reference value setting current (Ir) / for L-tripping / with I2t characteristic	x In
set values setting current (Ir) / for L-tripping / with I2t characteristic	1
adjustable response factor setting current (Ir) / for L- tripping / with I2t characteristic / minimum	1
adjustable response factor setting current (Ir) / for L-tripping / with I2t characteristic / maximum adjustable response value setting current (Ir) / of the L-trip	1 20 A
/ with I2t characteristic / minimum adjustable response value setting current (Ir) / of the L-trip	20 A
/ with I2t characteristic / maximum type of value list delay time (tr) / for L-tripping / with I2t	Fest
characteristic reference value delay time (tr) / for L-tripping / with I2t	S
characteristic set values delay time (tr) / for L-tripping / with I2t	1
characteristic adjustable response value delay time (tr) / for L-tripping /	1 s
with I2t characteristic / minimum adjustable response value delay time (tr) / for L-tripping / with I2t characteristic / maximum	1 s
product feature / for S-tripping / independent of direction / selectable characteristic function	No
product feature / for I-tripping / can be switched on/off design of I-trip / adjustable	No Yes
reference value setting current (li) / for I-tripping	x In
set values setting current (II) / for I-tripping	7.5;9;10.5;12;13.5;15
adjustable response factor setting current (II) / for I-tripping / minimum	7.5
adjustable response factor setting current (li) / for I-tripping / maximum	15
adjustable response value setting current (li) / for l-tripping / minimum	150 A
adjustable response value setting current (li) / for I-tripping / maximum	300 A
product feature / for G-tripping / selectable characteristic function	No
product feature / with neutral conductor protection / can be switched on/off	
product feature / with neutral conductor protection / adjustable type of value list setting current /IpN\ / for N tripping	Yes
type of value list setting current (InN) / for N-tripping	
reference value setting current (InN) / for N-tripping adjustable absolute value setting current (InN) / for N- tripping / minimum	x In 0 A
adjustable absolute value setting current (lnN) / for N-tripping / maximum	0 A
tripping characteristic / of the lower tolerance band	AK_3VA5_1_20A_TM2_SuMuH_uT
tripping characteristic / of the upper tolerance band	AK_3VA5_1_20A_TM2_SuMuH_oT
let-through energy characteristic / at 240 V	DE_3VA5_1_20A_TM_line u starter_3u4p_240V
let-through energy characteristic / at 415 V	DE_3VA5_1_20A_TM_line u starter_3u4p_415V
let-through energy characteristic / at 690 V	DE_3VA5_1_20A_TM_line u starter_3u4p_690V

type of value list setting current (li) / for I-tripping tripping characteristic / of the let-through current DS_3VA5_1_20A_TM_line u starter_3u4p_240V characteristic / at 240 V tripping characteristic / of the let-through current DS_3VA5_1_20A_TM_line u starter_3u4p_415V characteristic / at 415 V tripping characteristic / of the let-through current DS_3VA5_1_20A_TM_line u starter_3u4p_690V characteristic / at 690 V Adjustable response value current / lg min. 20 A adjustable current response value current / of the current-20 A dependent overload release / full-scale value Ground fault protection / tripping switchable / I2t=ON/OFF No product component • undervoltage release No voltage trigger No trip indicator No

Mechanical Design 5.51 in height [in] Height 140 mm width [in] 3 in Type of connectable conductor cross-section, round 1 x (8 AWG - 3/0) conductor terminal, stranded Width 76.2 mm depth [in] 3.01 in depth 76.5 mm Connections arrangement of electrical connectors / for main current Front connection circuit type of electrical connection / for main current circuit circular conductor terminal on both sides Auxiliary circuit number of CO contacts / for auxiliary contacts 0 Accessories product extension / optional / motor drive Yes **Environmental conditions** protection class IP / on the front IP40 ambient temperature • during operation / minimum -25 °C • during operation / maximum 70 °C • during storage / minimum -40 °C 80 °C • during storage / maximum certificate of suitability / as approval for NAVAL (no Yes combat vessels) / supplement SB

General Product Approval

Confirmation









Miscellaneous

EMC Declaration of Conformity Marine / Shipping other











<u>Miscellaneous</u>

Further information

Information- and Downloadcenter (Catalogs, Brochures,...)

http://www.siemens.com/lowvoltage/catalogs

Industry Mall (Online ordering system)

https://mall.industry.siemens.com/mall/en/en/Catalog/product?mlfb=3VA5120-4EC36-1AA0

Service&Support (Manuals, Certificates, Characteristics, FAQs,...) https://support.industry.siemens.com/cs/ww/en/ps/3VA5120-4EC36-1AA0

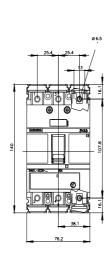
Image database (product images, 2D dimension drawings, 3D models, device circuit diagrams, ...) http://www.automation.siemens.com/bilddb/cax en.aspx?mlfb=3VA5120-4EC36-1AA0

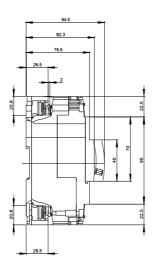
CAx-Online-Generator

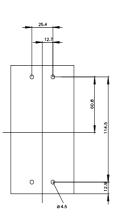
http://www.siemens.com/cax

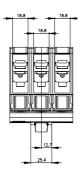
Tender specifications

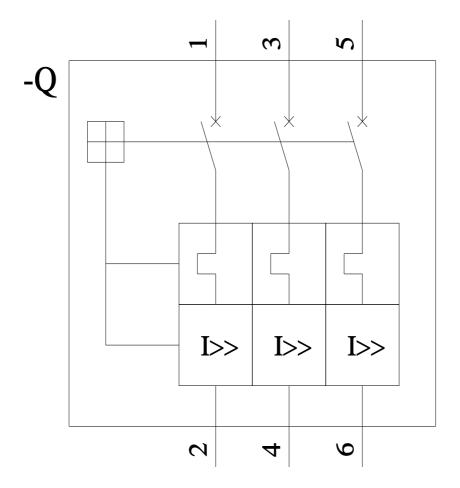
http://www.siemens.com/specifications

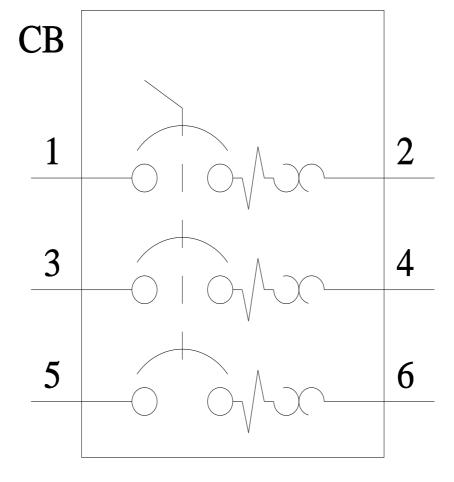












last modified: 7/14/2022 🖸