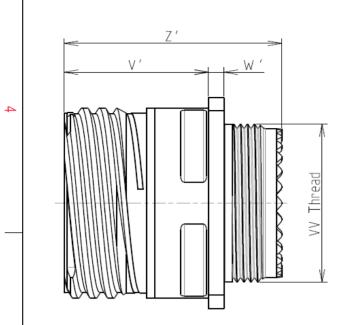
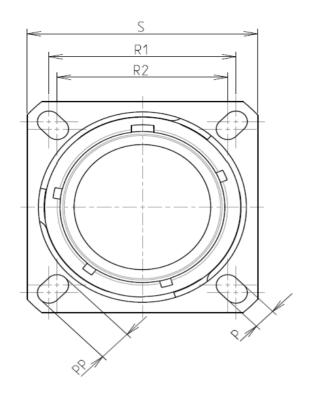

т	۵	н <b>п</b>	т	0







LAYOUT SHOWN AS

Keying Shown as example

## CHARACTERISTICS

BASIC SERIES:

SHELL SIZE : 11

PLATING : M = Nickel

Н

SHELL TYPE : Square Flange Receptacle

CONTACT TYPE : Standard Crimp Contact

ယ

-Standard : Based on MIL-DTL-38999 Series III

-			
	-Shell Material	: Composite	┢
	-Shell Plating	: Nickel	F
	-Insulator	: Thermoplastic	
	-Contacts	: Copper Alloy	⊢
	-Seals & Grommet	: Silicon Elastomer	┢
N	-Contact Plating	: Gold over copper Alloy 0.8μm minimum	E
	-Durability	: 500 Mating cycles	
	-Delivered with Souria	u contacts and Accessories	
	-Temperature Range	65°C to +200°C	
	-Salt Spray	: 2000 hours	
	-Mass	: 10.4 g ± 10%	

8D 0

G

11

Μ

01

Ρ

F

Е

P PP	3.25±0.2
PP	
	4.93±0.2
R1	20.62
R2	18.26
S	26.2±0.3
V'	19.5+1.4/-0
W'	2.1/3.65
Ζ'	32 Max
VV THREAD	M15x1-6g


ORIENTATION : E

CONTACT TYPE : PIN(500 Matings)

Е

CONTACT LAYOUT : 11-01

SOURIAU shall not be liable for a due to a use of the Products the Specifications issued by either (professional recommend



	Φ		A			
					4	
AS EXA	AMPLE				3	
whic er of t	non-conformit h does not co he Parties or b on, technical no Jurisd	mply with by a third part			2	
1M	01PE					
				MOD N°		
customer drawing						
ar	NPRDS / PROJECT 859					
J.CC	COM This document is the property of SOURIAU it must not be reproduced or communicated without permission					
	DRG N° 1PE-C			SHEET 1/2		
	B		A		J	

		۵	нт — — — — — — — — — — — — — — — — — — —	m		0
		Contact Layout				Panel Cutout
4		01			ħ	SQUARE FLANGE RECEPTACLE (TYPE 0) REAR MOUNTING
	Ctc	1#12 11-01 X Y	]		α - -	
ယ	A	0 0	]			Dim ØA ØAA R1 ØT
						SOURIAU shall not be liable for any due to a use of the Products whi the Specifications issued by either of (professional recommendati
N						Country FR PN: 8D011N
					A 07-10-20 ISS DATE Designed By:	16 First Release
					TITLE SCALE NA	Composite General linear Tolerances: ±
					FORMAT A3	SOURIAU
l	H	G	F	E	D	8D011M0

