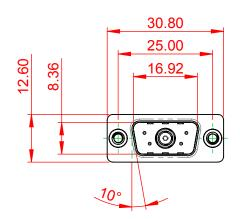


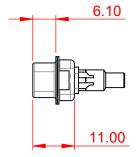
THIS IS A C.A.D. GENERATED DRAWING DO NOT MAKE MANUAL REVISIONS TO MASTER.



ISSUE NUMBER ORIGINAL

(1)









MATERIAL: HOUSING: THERMOPLASTIC POLYESTER, UL94V-0 SHELL: STEEL, Sn or Ni PLATED CONTACT: COPPER ALLOY SEE ORDERING GUIDE FOR PLATING

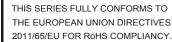
OPERATING TEMPERATURE: -55°C ~ 125°C

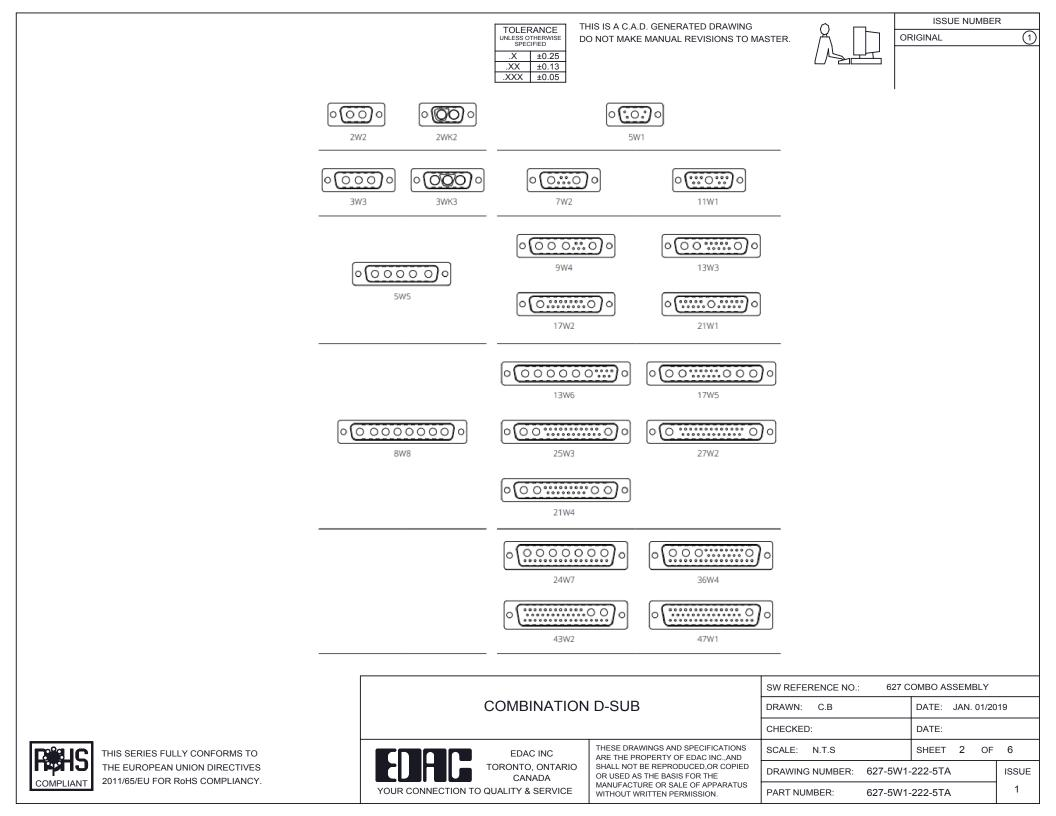
SIGNAL CONTACT CURRENT RATING: 5A PER CONTACT SIGNAL CONTACT RESISTANCE: 10mQ MAX. INSULATOR RESISTANCE: 5000MΩ min. DIELECTRIC WITHSTANDING VOLTAGE: 1000V AC rms

		SW REFERENCE NO.: 627 COMBO ASSEMBLY			
	COMBINATION	DRAWN: C.B	DATE: JAN. 01/20	19	
			CHECKED:	DATE:	
	EDAC INC	THESE DRAWINGS AND SPECIFICATIONS ARE THE PROPERTY OF EDAC INCAND	SCALE: (IN C.A.D. 1:1)	SHEET 1 OF	4
	TORONTO, ONTARIO CANADA	SHALL NOT BE REPRODUCED, OR COPIED OR USED AS THE BASIS FOR THE MANUFACTURE OR SALE OF APPARATUS WITHOUT WRITTEN PERMISSION.	DRAWING NUMBER: 627-5W1-222-5TA		ISSUE
Y	OUR CONNECTION TO QUALITY & SERVICE		PART NUMBER: 627-5W1-	-222-5TA	1



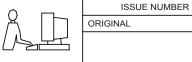
COMPLIANT





THIS IS A C.A.D. GENERATED DRAWING TOLERANCE UNLESS OTHERWISE SPECIFIED DO NOT MAKE MANUAL REVISIONS TO MASTER. .X ±0.25 .XX ±0.13 .XXX ±0.05

WITHOUT WRITTEN PERMISSION.





5W5 Male

5W5 Female

3W3 / 3WK3

5W1 Male/Female

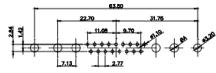
7W2 Male/Female





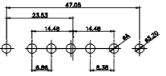
(1)

21W4 Male/Female



627-5W1-222-5TA

				63.50 31.75 00 + 0 0 0 0 0 0 0 0 0 0 0 0 0 0 0 0 0 0 0	ese	
	11W	1 Male/Female	27W2 Male/Femal	e		
47.06 14.46 14.46 90 90 90 90 90 90 90 90 90 90	Temale 31.73 72.04 72.03 72.04 72	33.30 10.05 10		63.50 31.75 16.24 +++++++ ++++++++++++++++++++++++++++	and the second s	
	17W	/2 Male/Female	21W1 Male/Femal	e		
CURRENT RATING / ØA 10A / 2.2 20A / 3.3 30A / 3.7 40A / 4.2			27W2 Male/Female 27W2 Male/Female 21W1 Male/Female SW REFERENCE NO:: 627 COMBO ASSEMBLY DRAWN: C.B. DATE: JAN. 01/2019 CHECKED: DATE: SCALE: N.T.S. SHEET 3 OF 4 DRAWING NUMBER: 627-5W1-222-5TA ISSUE FAPPARATUS			
			SW REFERENCE NO.: 627 COMBO ASSEMBLY			
	COMBINATION D-SUB		DRAWN: C.B	DATE: JAN. 01/20	1/2019	
				HECKED: DATE:		
THIS SERIES FULLY CONFORMS TO		THESE DRAWINGS AND SPECIFICATIONS ARE THE PROPERTY OF EDAC INC., AND SHALL NOT BE REPRODUCED, OR COPIED OR USED AS THE BASIS FOR THE	SCALE: N.T.S	SHEET 3 OF	4	
THE EUROPEAN UNION DIRECTIVES 2011/65/EU FOR RoHS COMPLIANCY.	TORONTO, ONTARIO CANADA		DRAWING NUMBER: 627-5W1	-222-5TA	ISSUE	
	YOUR CONNECTION TO QUALITY & SERVICE	MANUFACTURE OR SALE OF APPARATUS WITHOUT WRITTEN PERMISSION	PART NUMBER: 627-5W1	-222-5TA	1	



8W8 Male

2011/65/EU FOR RoHS COMPLIANCY. COMPLIANT

 TOLERANCE
 THIS IS A C.A.D. GENERATED DRAWING

 UNLESS OTHERWISE
 DO NOT MAKE MANUAL REVISIONS TO MASTER.

 .X
 ±0.25



25W3 Female

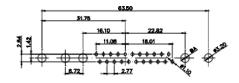
36W4 Female



9W4 Male



25W3 Male



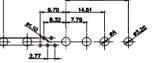
47.05

9W4 Female

김 영

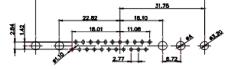
13W3 Female

.XX ±0.13 .XXX ±0.05

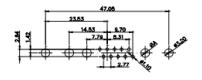


23.53

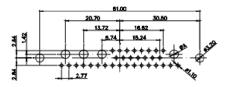
63.50

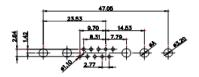


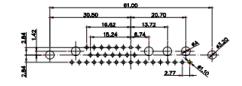
13W3 Male



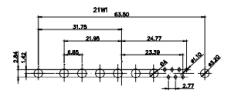
36W4 Male



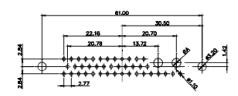




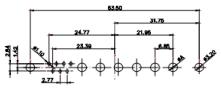
13W6 Male



43W2 Male







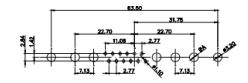
43W2 Female

47W1 Female

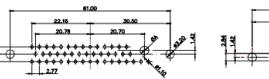


17W5 Male

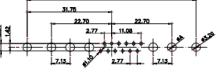
COMPLIANT

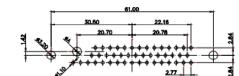


47W1 Male









	COMBINATION D-SUB		SW REFERENCE NO.: 627 COMBO ASSEMBLY		
			DRAWN: C.B	DATE: JAN. 01/20	19
			CHECKED:	DATE:	
THIS SERIES FULLY CONFORMS TO	EDAC INC	THESE DRAWINGS AND SPECIFICATIONS ARE THE PROPERTY OF EDAC INC., AND SHALL NOT BE REPRODUCED, OR COPIED OR USED AS THE BASIS FOR THE MANUFACTURE OR SALE OF APPARATUS WITHOUT WRITTEN PERMISSION.	SCALE: N.T.S	SHEET 4 OF	4
THE EUROPEAN UNION DIRECTIVES 2011/65/EU FOR R₀HS COMPLIANCY.	YOUR CONNECTION TO QUALITY & SERVICE		DRAWING NUMBER: 627-5W1-222-5TA		ISSUE
			PART NUMBER: 627-5W1	-222-5TA	1