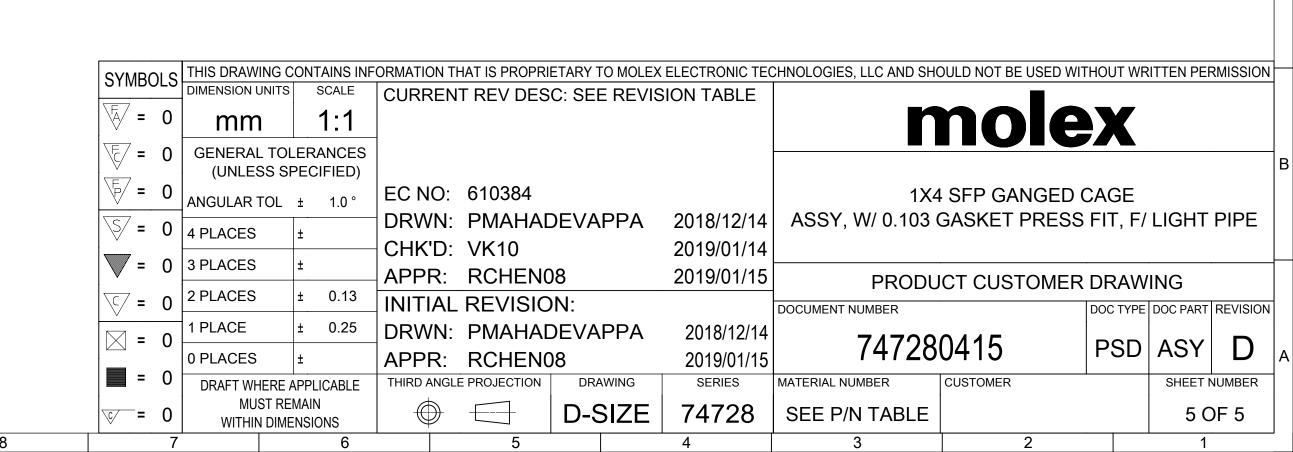
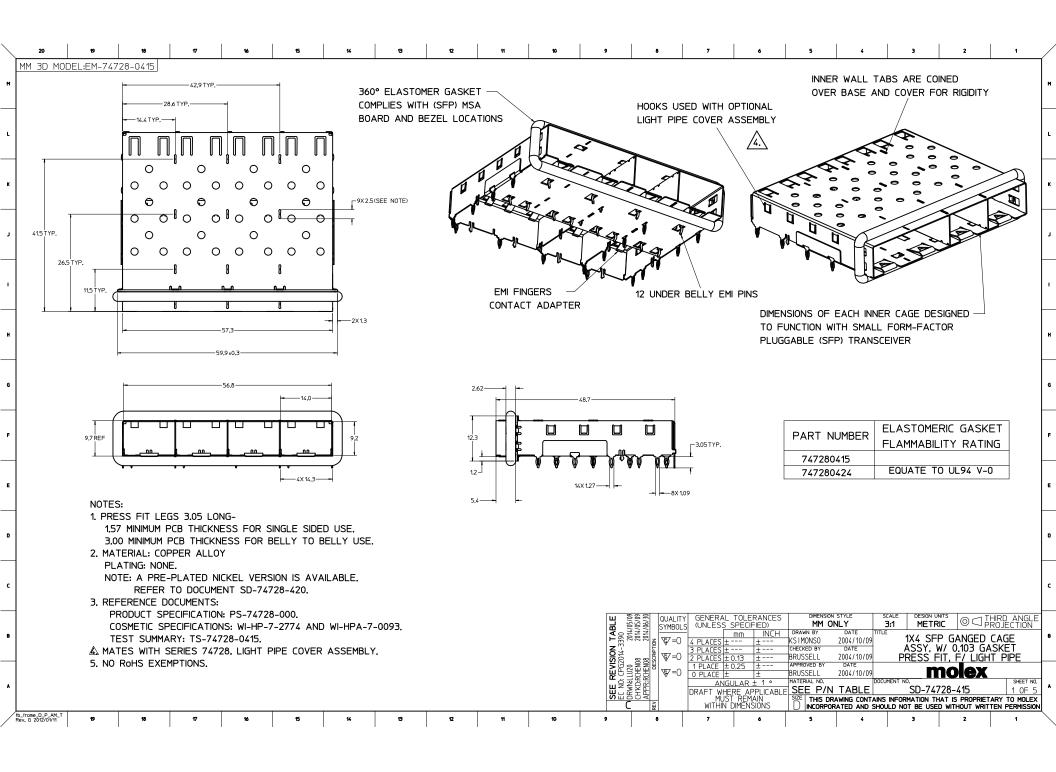


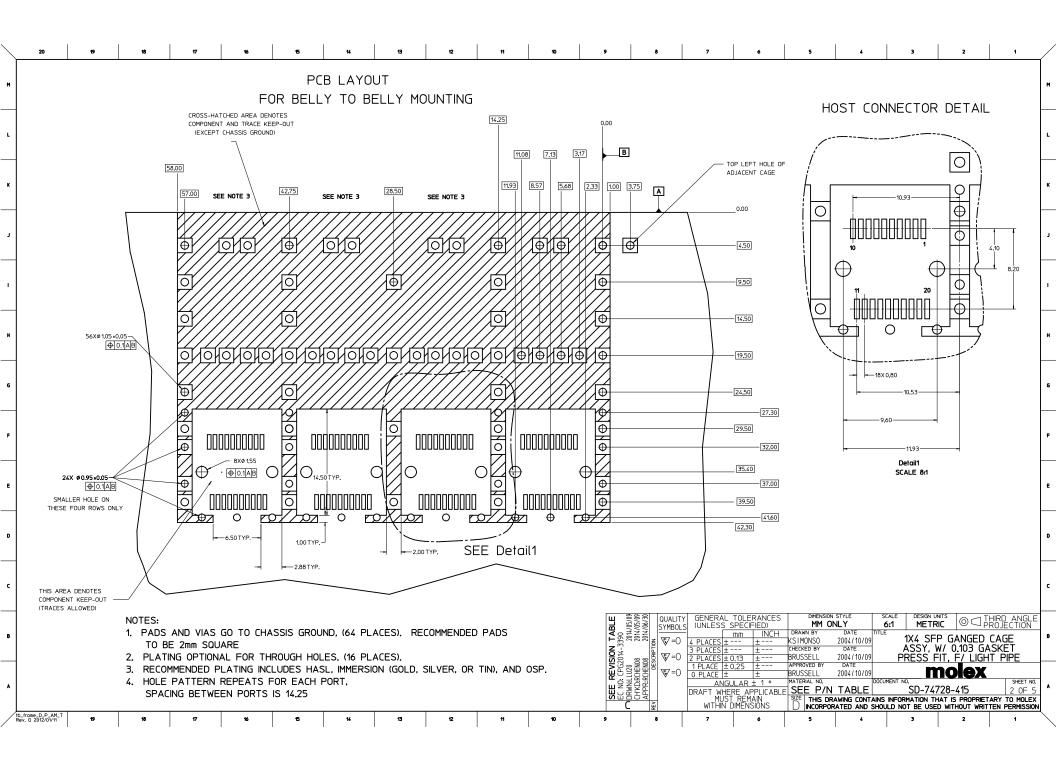
REVISION HISTORY

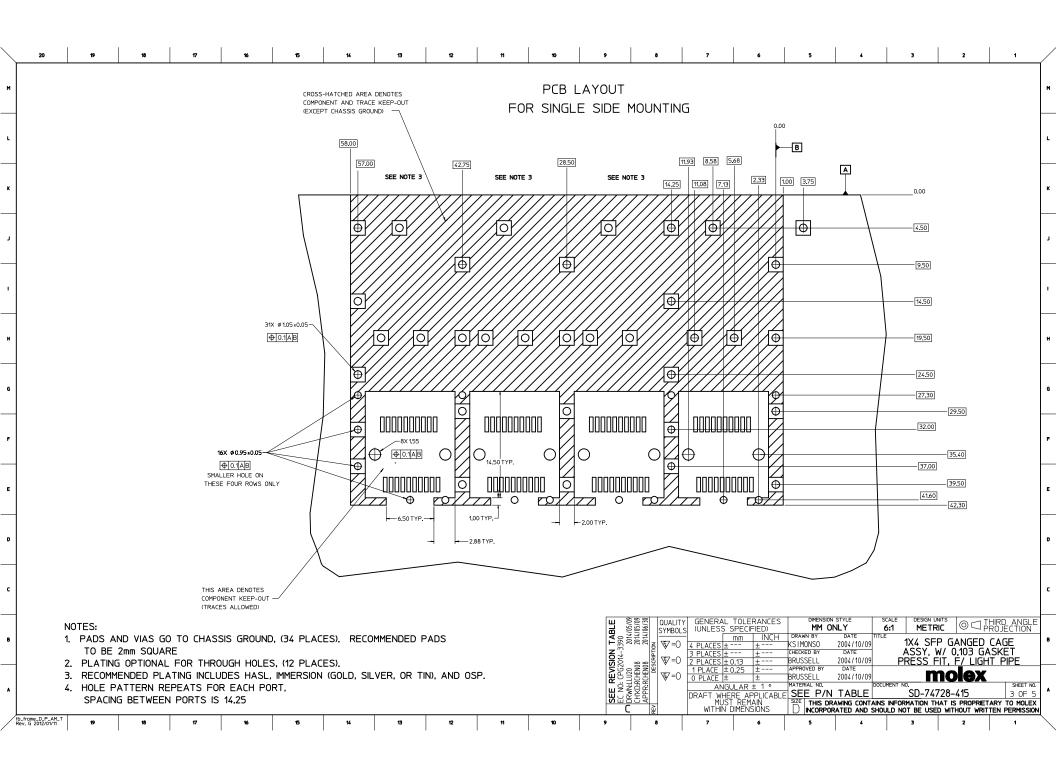
DATE	REV	DESCRIPTION
08/17/2004	1	PRELIMINARY DOCUMENT.
10/09/2004	А	INITIAL RELEASE.
01/20/2006	В	ADDED PCB AND BEZEL LAYOUT. UPDATED NOTES.
05/09/2014	С	1. ADDED P/N 747280424. [SHT 1] 2. ADDED "MM 3D MODEL: EM-74728-0415" ON LEFT TOP CORNER. [SHT 1] 3. NOTE 5 CHANGED AS "NO RoHS EXEMPTIONS". [SHT 1] 4. REMOVE ALL DIMENSIONS IN INCH. [SHT 1 TO 4]
12/13/2018	D	1. REMASTERED SD-74728-415REV_C TO 747280415 PSD ASY REV_D IN NX/ECTR. 2. SHEET 1: E3: VIEW ADDED FOR DATE CODE REPRESENTATION.

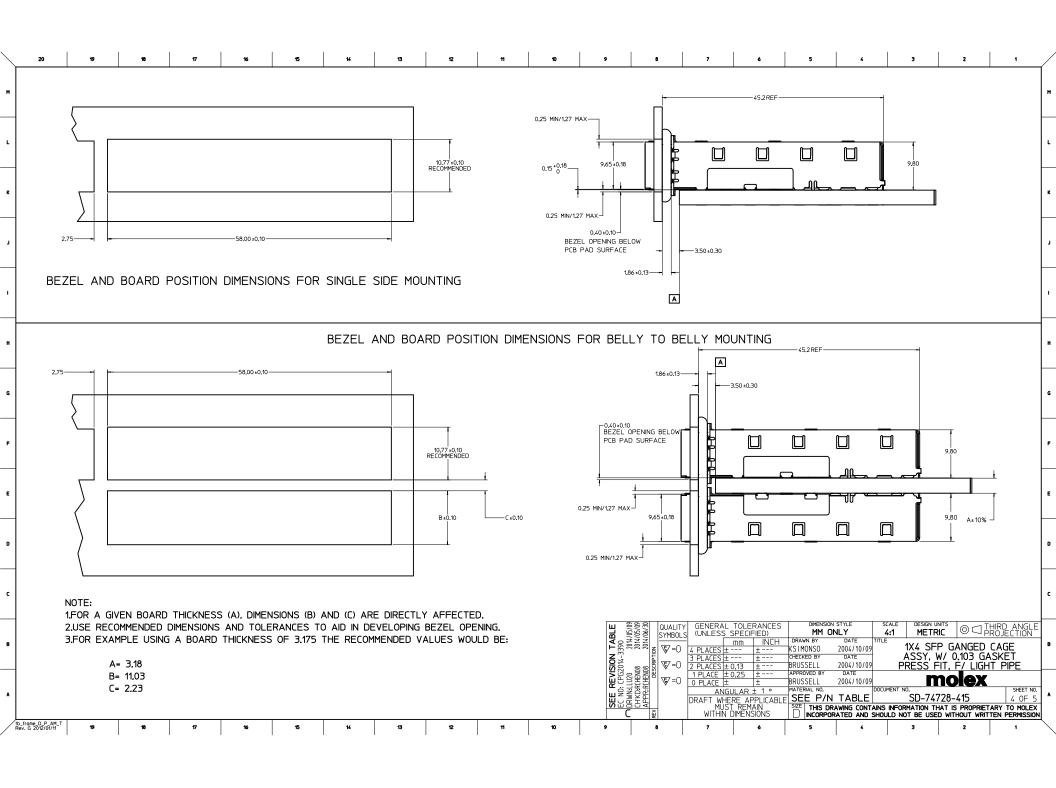
RELEASE DATE | 2019/01/15 04:24:05











## REVISION HISTORY

DATE	REV	DESCRIPTION									
08/17/2004	1	PRELIMINARY DOCUMENT.									
10/09/2004	Α	INITIAL RELEASE.									
01/20/2006	В	ADDED PCB AND BEZEL LAYOUT. UPDATED NOTES.									
05/09/2014											
	2. ADDED "MM 3D MODEL: EM-74728-0415" ON LEFT TOP CORNER. [SHT 1]										
	3. NOTE 5 CHANGED AS "NO RoHS EXEMPTIONS". [SHT 1]										
	4. REMOVE ALL DIMENSIONS IN INCH. [SHT 1 TO 4]										

		05/09	QUALITY SYMBOL:		TOLERANCES SPECIFIED)	DIMENSION MM O		SCALE	DESIGN UN	ic ©	HIRD ANGLE ROJECTION
	1 22	2014/ 2014/ 2014/	<b>₹</b> =0	4 PLACES ±	mm INCH	KSIMONSO	DATE 2004/10/09		1X4 SFF		
	VISION 9G2014-3	9	<b>₹=</b> 0	3 PLACES ± 1	± 0.13 ±	CHECKED BY BRUSSELL	DATE 2004/10/09		ASSY, V RESS F	V/ 0.103 G <i>A</i> IT, F/ LIGH	ASKET IT PIPE
	REVISION CPG2014		<b>₹</b> =0	1 PLACE ± 0	0.25 ± ±	BRUSSELL	DATE 2004/10/09			nolex	
		DRWN:LLUZ0 CH'KD:RCHEN08 APPR:RCHEN08 DESCF		DRAFT WHE	JLAR ± 1 ° RE APPLICABLE	SEE P/N	TABLE	DOCUMENT N		28-415	SHEET NO. 5 OF 5
	<u>и</u> (			MUST WITHIN [	REMAIN DIMENSIONS		AWING CONTA				ARY TO MOLEX TEN PERMISSION
9	ı		3	7	6	5	4		3	2	1