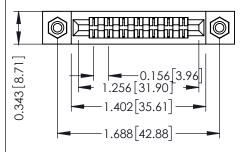
Mounting Option
#4-40 Unified Threaded Inserts

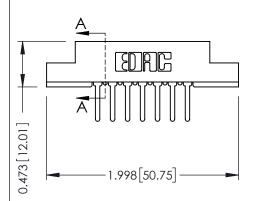
Contact Detail

PC Tail .046x.013(1.17x0.33) - Tail LG=.358(9.09) .156 [3.96] Contact Spacing x .200 [5.08] Row Spacing THIS IS A C.A.D. GENERATED DRAWING DO NOT MAKE MANUAL REVISIONS TO MAS CR.

ISSUE NUMBER

ORIGINAL





See Accompanying Pages for:

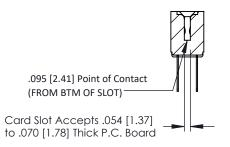
- Contact Bend Details
- Mounting Options

SECTION A-A

307 ENG MASTER

DATE: AUG. 11/09

SHEET 1 OF 3



307 / 357 Card Edge Connector Part Number: 307-014-422-208			ACAD REFERENCE NO.	
			DRAWN:	J.LEE
			CHECKED:	
EDAC INC TORONTO, ONTARIO CANADA	ADD THE DOODS	THESE DRAWINGS AND SPECIFICATIONS ARE THE PROPERTY OF EDAC INCAND	SCALE:	NTS
	ONTARIO	SHALL NOT BE REPRODUCED, OR COPIED OR USED AS THE BASIS FOR THE MANUFACTURE OR SALE OF APPARATUS WITHOUT WRITTEN PERMISSION.	DRAWING	NUMBER
	D7.		3	07 Assembly



