#### **Mounting Option**

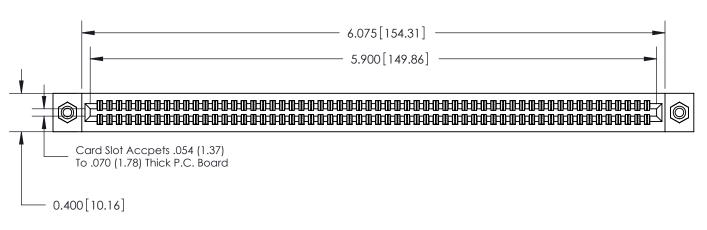
08-#4-40 Unified Threaded Inserts

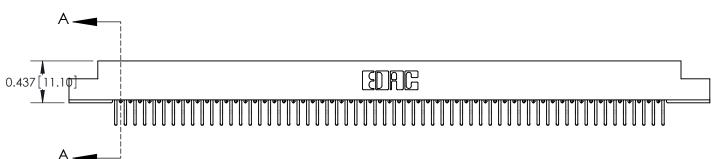
#### **Contact Detail**

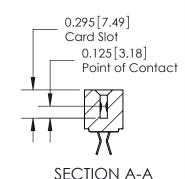
556-Extender Board Bend (Code 521 Contacts)

.100 [2.54] Contact Spacing x .140 [3.56] Row Spacing









### **See Accompanying Pages for:**

- **Contact Bend Details**
- **Mounting Options**
- **Features and Specifications**

341/391 Series Card Edge Connector Part Number: 341-116-556-208



	ACAD REFERENCE NO	. 341 ENG MASTE
	DRAWN: J.LEE	DATE: SEPT. 03/09
	CHECKED:	DATE:
	SCALE: NTS	SHEET 1 OF 3
D	DRAWING NUMBER	ISSUE

341 Assembly

DRIGINAL

1

## **Bend Detail**







# **Mounting Options**



341/391 Series Card Edge C	ACAD REFERENCE NO. 341 ENG MASTER				
Bend Detail and Mounting	DRAWN: J.LEE	DATE: SE	DATE: SEPT. 03/09		
bend bendil and Moorning Ophons		CHECKED:	DATE:		
EDAC INC			SHEET 2	2 OF 3	
	TORONTO, ONTARIO CANADA  NNECTION TO QUALITY & SERVICE  TORONTO, ONTARIO CANADA  ARE THE PROPERTY OF EDAC INC., AND SALL NOT BE REPRODUCED, OR COPIED OR USED AS THE BASIS FOR THE MANUFACTURE OR SALE OF APPARATUS WITHOUT WRITTEN PERMISSION.	DRAWING NUMBER		ISSUE	
		341 Assembly		1	

ISSUE NUME

ORIGINA

#### **Features**

- UL Recognized
- .100 (2.54) Contact Spacing x .140 (3.56) Row Spacing
- Accepts .062 (1.57) Nominal Thickness P.C. Board
- Low Profile Insulator Body .437 (12.01)
- Contact Termination Options include P.C. Tail, Wire Hole, and Extender Board Bends
- Single or Dual Row Configurations
- Variety of Mounting Options
- Accepts Between Contact and In-Contact Polarizing Keys

## **Specifications**

- Insulator Material: Thermoplastic Polyester, UL 94V-0
- Contact Material: Copper, Nickel, Tin Alloy CA-725
- Contact Plating: Gold on the Mating Area, Tin on the Contact Tails, Nickel Underplate
- Current Rating: 3 Amperes Continuous
- Contact Resistance: 10 Milliohms Maximum
- Dielectric Withstanding Voltage: 1200 V AC rms at Sea Level Between Adjacent Contacts
- Insulation Resistance: 5000 Megohms Minimum
- Operating Temperature: -65 to +105 Degrees C
- Insertion Force: 16 oz (4.45 N) Maximum per Contact Pair when Tested with a .070 (1.78) Thick Gauge
- Withdrawal Force: 1 oz (0.28 N) Minimum per Contact Pair when Tested with a .054 (1.37) Thick Gauge

341/391 Series Card Edae C	341/391 Series Card Edge Connector		ACAD REFERENCE NO. 341 ENG MASTER			
Features and Specifications		DRAWN:	J.LEE	DATE: <b>SEPT. 03/09</b>		
		CHECKED:		DATE:		
EDAC INC	THESE DRAWINGS AND SPECIFICATIONS	SCALE:	NTS	SHEET :	3 OF 3	
TORONTO, ONTARIO	DA OR USED AS THE BASIS FOR THE MANUFACTURE OR SALE OF APPARATUS	DRAWING	NUMBER		ISSUE	
YOUR CONNECTION TO QUALITY & SERVICE		3	41 Assembly		1	