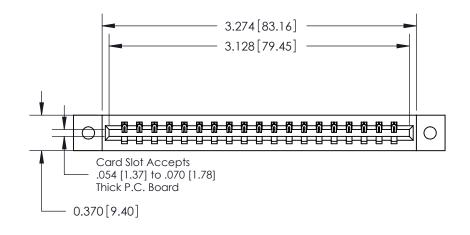
Mounting Option

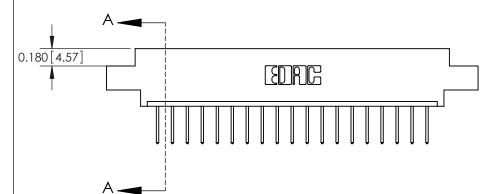
02-.128 (3.25) Dia. Mounting Holes

Contact Detail

523-P.C. Tail .025 Sq.(0.64 Sq.) - Tail LG=.390(9.91)

.156 [3.96] Contact Spacing x .200 [5.08] Row Spacing



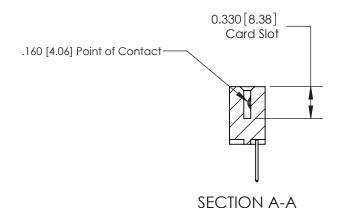


THIS IS A C.A.D. GENERATED DRAWING DO NOT MAKE MANUAL REVISIONS TO MASTER.



ISSUE NUMBER

ORIGINAL



See Accompanying Pages for:

Contact Bend Details

837/887 Series High Temp Card Edge Connector Part Number: 887-019-523-602

| | EDAC INC | | |
|--------------------|-------------------|--|--|
| | TORONTO, ONTARIO | | |
| | CANADA | | |
| YOUR CONNECTION TO | QUALITY & SERVICE | | |

EDAC INC TORONTO, ONTARIO CANADA

THESE DRAWINGS AND SPECIFICATIONS ARE THE PROPERTY OF EDAC INC., AND SHALL NOT BE REPRODUCED, OR COPIED OR USED AS THE BASIS FOR THE MANUFACTURE OR SALE OF APPARATUS WITHOUT WRITTEN PERMISSION.

| ACAD REFERENCE NO. | 837 ENG MASTER | | |
|--------------------|------------------|--|--|
| DRAWN: J.LEE | DATE: OCT. 06/09 | | |
| CHECKED: | DATE: | | |
| SCALE: NTS | SHEET 1 OF 2 | | |
| DRAWING NUMBER | ISSUE | | |
| 837 Assembly | 1 | | |



ISSUE NUMBER

ORIGINAL

1



| | 837/887 Series High Temp Card Edge Connector | | ACAD REFERENCE | NO. 837 EN | 837 ENG MASTER | |
|-------------------------|---|----------------------------------|----------------|------------------|----------------|--|
| Contact Bend Detail | | DRAWN: J.LEE | DATE: OC | DATE: OCT. 06/09 | | |
| | Confact Bend Defail | | CHECKED: | DATE: | DATE: | |
| EDAC INC THESE DRAWINGS | THESE DRAWINGS AND SPECIFICATIONS | SCALE: NTS | SHEET | 2 OF 2 | | |
| | TORONTO, ONTARIO CANADA YOUR CONNECTION TO QUALITY & SERVICE ARE THE PROPERTY OF EDAC INC., AND SHALL NOT BE REPRODUCED, OR COPIED OR USED AS THE BASIS FOR THE MANUFACTURE OR SALE OF APPARATUS WITHOUT WRITTEN PERMISSION. | DRAWING NUMBER | | ISSUE | | |
| | | MANUFACTURE OR SALE OF APPARATUS | 837 Assembly | | 1 | |