Mounting Option
.128 (3.25) Dia. Mounting Holes

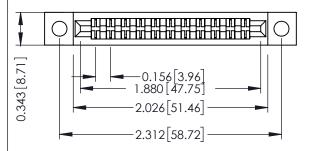
Contact Detail

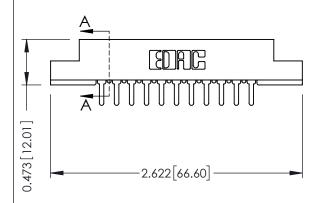
PC Tail .046x.013(1.17x0.33) - Tail LG=.213(5.41) .156 [3.96] Contact Spacing x .200 [5.08] Row Spacing THIS IS A C.A.D. GENERATED DRAWING
DO NOT MAKE MANUAL REVISIONS TO MAS

ER.

10001 110111011

ORIGINAL





See Accompanying Pages for:

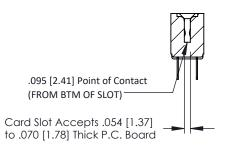
- Contact Bend Details
- Mounting Options

SECTION A-A

307 ENG MASTER

DATE: AUG. 11/09

SHEET 1 OF 3



J.LEE

307 Assembly

NTS

307 / 357 Card Edge Connector			ACAD RE
Part Number: 307-022-420-202			DRAWN:
Pari Number: 307-022-420-202			CHECKE
EDPF	EDAC INC	THESE DRAWINGS AND SPECIFICATIONS ARE THE PROPERTY OF EDAC INC. AND SHALL NOT BE REPRODUCED,OR COPIED OR USED AS THE BASIS FOR THE	SCALE:
	TORONTO, ONTARIO		DRAWING
	OHALITY & SERVICE	MANUFACTURE OR SALE OF APPARATUS	(



