



#### www.lemo.com

## **SUMMARY**

#### # Wires

Low voltage 2



Image is for illustrative purpose only

Series 1P

Termination type Female solder

IP rating 50

AWG wire size 20.00 - 0.00

Cable Ø 0.00 - 0.00 mm

**Status** active

#### **Download**

Request a quote

Catalog

## **TECHNICAL DETAILS**

#### **Mechanics**

Shell Style/Model PL\*: Fixed receptacle, nut fixing

Keying 2 keys (alpha=40; Plug: male contacts; Receptacle: female contacts)

Housing Material PEI (Polyetherimide), gray

**Variant** G: Gray front nut

Weight 4.74 g

#### **Performance**

Configuration 1P.M02 : 2 Low Voltage Insulator L: PEEK (UL 94 / V-0/1.5)

Rated Current 10 Amps

## **Specifications**

Contact Type: Solder

Contact Dia.: 1.3 mm (0.0512in) Bucket Dia.: 1.1 mm (0.04in)

Max. Solid Conductor: 0.5 mm^2 (AWG 20) Max. Stranded Conductor: 0.5 mm^2 (AWG 20)

R (max): 3.5 mOhm

Test voltage (kV rms) Contact-contact: 1.2

LEMO products and services are provided "as is". LEMO makes no warranties or representations with regard to LEMO product & services or use of them, express, implied or statutory, including for accuracy, completeness, or security. The user is fully responsible for his products and applications using LEMO components.

Air clearance min.: 1.3 mm Creepage distance min.: 1.3 mm

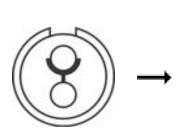
## **Others**

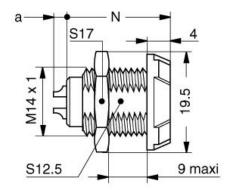
Endurance (Shell): >2000 mating cycles Temp (min / max): -50°C / +170°C

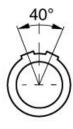
F ret (min): 50 N F ret (max): 150 N

Steam sterilization: > 100 times (with potting on rear connection)

## **DRAWINGS**







## **Dimensions**

	А	L	N
mm.	19.5	25	20.5
in.	0,77	0,98	0,81

# **RECOMMENDED BY LEMO**

### **Tools**

LEMO products and services are provided "as is". LEMO makes no warranties or representations with regard to LEMO product & services or use of them, express, implied or statutory, including for accuracy, completeness, or security. The user is fully responsible for his products and applications using LEMO components.

