

2A, 600V Ultra Fast Surface Mount Rectifier

FEATURES

- Planar technology
- Low power loss, high efficiency
- Ideal for automated placement
- Moisture sensitivity level: level 1, per J-STD-020
- RoHS Compliant
- Halogen-free according to IEC 61249-2-21

APPLICATIONS

- DC to DC converter
- Switching mode converters and inverters
- Lighting application
- Snubber
- Freewheeling application

MECHANICAL DATA

- Case: SOD-123W
- Molding compound meets UL 94V-0 flammability rating
- Terminal: Matte tin plated leads, solderable per J-STD-002
- Meet JESD 201 class 2 whisker test
- Polarity: Indicated by cathode band
- Weight: 0.015g (approximately)

KEY PARAMETERS			
PARAMETER	VALUE	UNIT	
I _F	2	Α	
V_{RRM}	600	V	
I _{FSM}	35	Α	
T _{J MAX}	150 °C		
Package	SOD-123W		
Configuration	Single die		







SOD-123W



PARAMETER		SYMBOL	PU2JLW	UNIT
Marking code on the device			U2JLW	
Repetitive peak reverse voltage		V _{RRM}	600	V
Reverse voltage, total rms value		V _{R(RMS)}	420	V
Forward current		I _F	2	А
Surge peak forward current single half sine-wave superimposed on rated load	t = 8.3ms		35	^
	t = 1.0ms	I _{FSM}	75	A
Junction temperature	•	TJ	-55 to +150	°C
Storage temperature		T _{STG}	-55 to +150	°C

1





THERMAL PERFORMANCE				
PARAMETER	SYMBOL	TYP	UNIT	
Junction-to-lead thermal resistance	R _{eJL}	14	°C/W	
Junction-to-ambient thermal resistance	$R_{\Theta JA}$	71	°C/W	
Junction-to-case thermal resistance	R _{eJC}	14	°C/W	

Thermal Performance Note: Units mounted on PCB (5mm x 5mm Cu pad test board)

ELECTRICAL SPECIFICATIONS (T _A = 25°C unless otherwise noted)					
PARAMETER	CONDITIONS	SYMBOL	TYP	MAX	UNIT
Forward voltage ⁽¹⁾	I _F = 1A, T _J = 25°C	V _F	1.24	-	V
	I _F = 2A, T _J = 25°C		1.39	1.5	V
	I _F = 1A, T _J = 125°C		0.98	-	V
	I _F = 2A, T _J = 125°C		1.14	-	V
Deverse everent @ reted V (2)	T _J = 25°C	I _R	-	2	μA
Reverse current @ rated V _R ⁽²⁾	T _J = 125°C		7	-	μA
Junction capacitance	1MHz, V _R = 4.0V	CJ	22	-	pF
Dayoraa raaayary tima	$I_F = 0.5A, I_R = 1.0A, I_{rr} = 0.25A$	4	-	25	ns
Reverse recovery time	$I_F = 1.0A$, di/dt = 50A/ μ s, $V_R = 30V$	t _{rr}	26	-	
Reverse recovery current		I _{RM}	2.4	-	Α
Reverse recovery charge	$I_F = 2.0A$, di/dt = 200A/ μ s, $V_R = 400V$	Q _{rr}	48	-	nC
Reverse recovery time	covery time		41	-	ns

Notes:

- 1. Pulse test with PW = 0.3ms
- 2. Pulse test with PW = 30ms

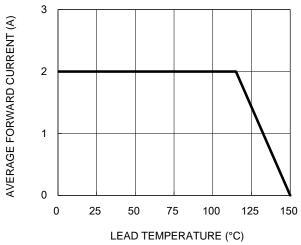
ORDERING INFORMATION			
ORDERING CODE	PACKAGE	PACKING	
PU2JLW	SOD-123W	10,000/ Tape & Reel	

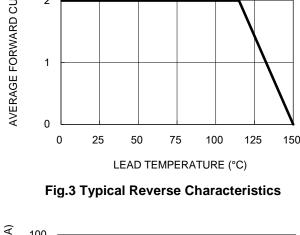


CHARACTERISTICS CURVES

 $(T_A = 25^{\circ}C \text{ unless otherwise noted})$

Fig.1 Forward Current Derating Curve







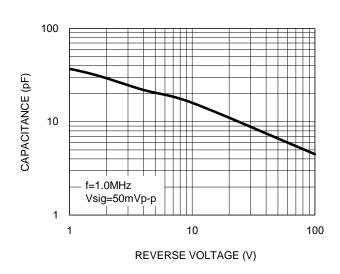
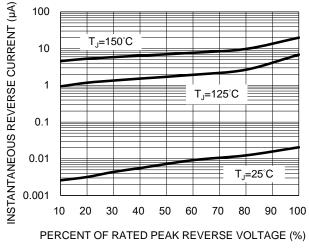


Fig.4 Typical Forward Characteristics



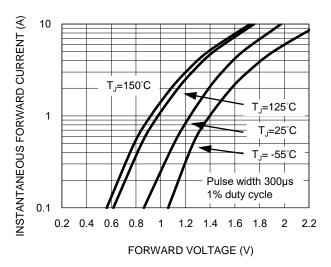
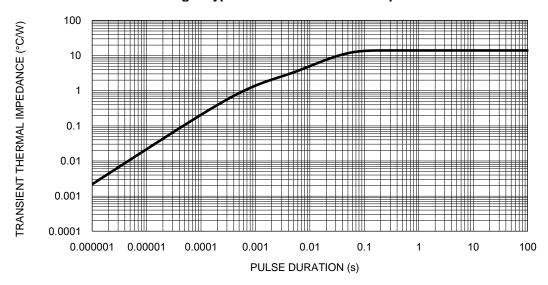


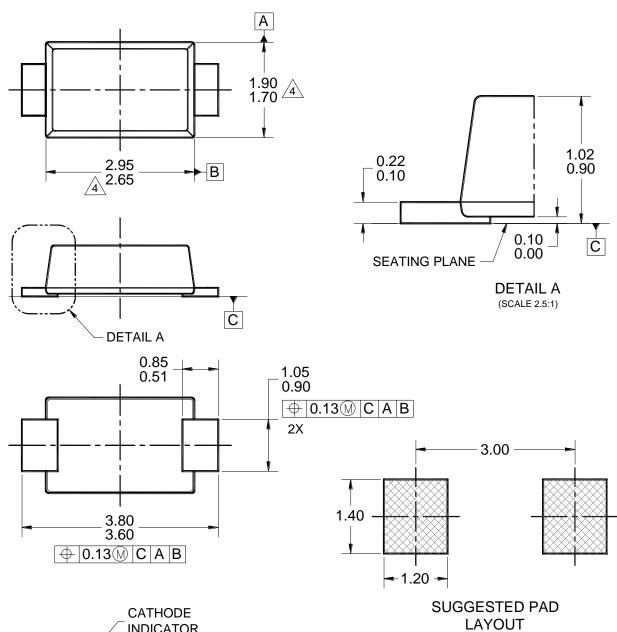
Fig.5 Typical Transient Thermal Impedance

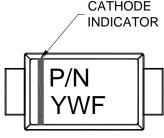




PACKAGE OUTLINE DIMENSIONS

SOD-123W





MARKING DIAGRAM

P/N = MARKING CODE YW = DATE CODE F = FACTORY CODE

NOTES: UNLESS OTHERWISE SPECIFIED

- 1. ALL DIMENSIONS ARE IN MILLIMETERS.
- 2. DIMENSIONING AND TOLERANCING PER ASME Y14.5M-2009.
- 3. PACKAGE OUTLINE REFERENCE: JEDEC DO-219, VARIATION AB, ISSUE C.
- MODED PLASTIC BODY DIMENSIONS DO NOT INCLUDE MOLD FLASH.
- 5. DWG NO. REF: HQ2SD07-SOD123W-037 REV A.



Notice

Specifications of the products displayed herein are subject to change without notice. TSC or anyone on its behalf, assumes no responsibility or liability for any errors or inaccuracies.

Purchasers are solely responsible for the choice, selection, and use of TSC products and TSC assumes no liability for application assistance or the design of Purchasers' products.

Information contained herein is intended to provide a product description only. No license, express or implied, to any intellectual property rights is granted by this document. Except as provided in TSC's terms and conditions of sale for such products, TSC assumes no liability whatsoever, and disclaims any express or implied warranty, relating to sale and/or use of TSC products including liability or warranties relating to fitness for a particular purpose, merchantability, or infringement of any patent, copyright, or other intellectual property right.

The products shown herein are not designed for use in medical, life-saving, or life-sustaining applications. Customers using or selling these products for use in such applications do so at their own risk and agree to fully indemnify TSC for any damages resulting from such improper use or sale.