SMD Aluminum Hybrid Electrolytic Capacitors

AHC Series



LEAD-FREE LEAD-FREE COMPATIBLE COMPONENT

RoHS

COMPLIANT



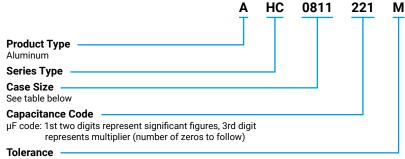
FEATURES


- Low ESR
- High Ripple Current Resistance
- 125°C, 4000 hours
- · RoHS compliant

APPLICATIONS

 Commercial/Industrial power supply applications requiring high capacitance in energy-dense, in small-volume packages with a low ESR

HOW TO ORDER





M = ±20%

CASE DIMENSIONS millimeters (inches)

Code	D±0.50 (0.020)	L±0.50 (0.020)	A±0.20 (0.008)	B±0.20 (0.008)	C±0.20 (0.008)	R	P±0.30 (0.012)	V max
0609	6.30	9.30	6.60	6.60	7.30	0.50-0.80	2.00	0.30
	(0.248)	(0.366)	(0.260)	(0.260)	(0.287)	(0.020-0.031)	(0.080)	(0.012)
0811	8.00	11.50	8.30	8.30	9.00	0.70-1.10	3.20	0.30
	(0.315)	(0.453)	(0.327)	(0.327)	(0.354)	(0.028-0.043)	(0.126)	(0.012)
0812	8.00	12.00	8.30	8.30	9.00	0.70-1.10	3.20	0.30
	(0.315)	(0.472)	(0.327)	(0.327)	(0.354)	(0.028-0.043)	(0.126)	(0.012)
1012	10.00	12.50	10.30	10.30	11.00	0.70-1.30	4.50	0.30
	(0.394)	(0.492)	(0.406)	(0.406)	(0.433)	(0.028-0.051)	(0.177)	(0.012)

TECHNICAL SPECIFICATIONS

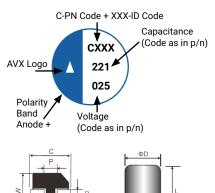
Category Temperature Range:	-55°C to +125°C	
Capacitance Range:	At 20°C,120Hz	15µF to 470µF
Capacitance Tolerance:	At 20°C,120Hz	±20%
Dissipation Factor (%)	Measurement Frequency: 120Hz at 20°C	Please see the ratings and part number reference table below
Leakage Current:	After 2 minutes at rated working voltage at 20°C*	$I \leq 0.01$ CV or 3µA, whichever is greater

* Note: In the case of an anomalous reading, re-measure the leakage current after following voltage treatment: Voltage treatment: DC rated voltage to be applied to the capacitors for 120 minutes at 125°C.



061121





SMD Aluminum Hybrid Electrolytic Capacitors AHC Series



CAPACITANCE AND RATED VOLTAGE RANGE (FIGURES DENOTES CASE SIZE)

Capacitance		Rated Voltage DC (V _R)						
μF	Code	25V	35V	50V	63V	80V		
15	150				0609			
22	220			0609	0609			
33	330			0609				
47	470		0609	0811		0812		
68	680		0609					
100	101	0609						
220	221	0811	1012					
470	471	1012						

Released ratings

RATINGS & PART NUMBER REFERENCE

AVX Part No.	Case Size	Capacitance (µF)	Rated Voltage (V)	DCL Max. (µA)	DF Max. (%)	ESR Max. @ 100kHz (mΩ)	100kHz RMS Current (mA)/125°C	
25 Volt								
AHC0609101M025R	0609	100	25	25	12	30	1400	
AHC0811221M025R	0811	220	25	55	12	27	1400	
AHC1012471M025R	1012	470	25	117.5	12	20	2000	
	35 Volt							
AHC0609470M035R	0609	47	35	16.5	12	60	900	
AHC0609680M035R	0609	68	35	23.8	12	40	1200	
AHC1012221M035R	1012	220	35	77	12	30	1800	
			50 Vo	olt				
AHC0609220M050R	0609	22	50	11	12	90	900	
AHC0609330M050R	0609	33	50	16.5	12	40	1100	
AHC0811470M050R	0811	47	50	23.5	12	35	1100	
			63 Vo	olt				
AHC0609150M063R	0609	15	63	9.5	12	100	800	
AHC0609220M063R	0609	22	63	13.9	12	80	800	
			80 Vo	olt				
AHC0812470M080R	0812	47	80	37.6	12	40	1000	

All technical data relates to an ambient temperature of +25C. Capacitance and DF are measured at 120Hz, 0.5RMS with DC bias of 2.2 volts. DCL is measured at rated voltage after 5 minutes.

FREQUENCY COEFFICIENT OF PERMISSIBLE RIPPLE CURRENT

Frequen	су	120Hz ≦ F(Hz) < 1K	1K ≦ F(Hz) < 10K	10K ≦ F(Hz) < 100K	100K(Hz) ≦ F
Coefficie	ent	0.05	0.30	0.70	1.00

QUALIFICATION TABLE

Test	AHC series (Temperature range -55°C to +125°C)						
Test	Condition		Characteristics				
	The following specifications shall be satisfied when the	Visual Examination	no visible damage				
	capacitors are restored to normal temperature after storing	ΔC/C	\leq ±30% of the initial limit				
Endurance	them for 2000 hours under no-load at $125\pm2^{\circ}$ C. The rated voltage with ripple current is applied for 4000 hours at 125° C.	DF	\leq 200% of the initial specified limit				
		ESR	\leq 200% of the initial specified limit				
	4000 hours at 125 C.	DCL	≦ Initial specified limit or less				
		Visual Examination	\leq no visible damage				
Humidity		ΔC/C	\leq ±30% of the initial limit				
Resistance	The following specifications shall be satisfied when the rated voltage is applied for 2000 hours at 85±2°C and 85 to 90% RH.	DF	\leq 200% of the initial specified limit				
(On-Load)		ESR	\leq 200% of the initial specified limit				
		DCL	\leq Initial specified limit or less				



081621

SMD Aluminum Hybrid Electrolytic Capacitors AHC Series

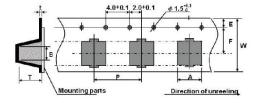


STORAGE

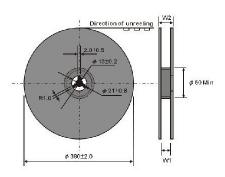
- 1. It is recommended to keep capacitors between the ambient temperatures of 5°C to 35°C (If between 35 to 85°C, it should be less than three months), and the relative humidity of 75% or below.
- 2. Confirm that the environment does not have any of the following conditions:
 - Damp conditions such as water, saltwater spray, or oil spray or fumes. High humidity or humidity condensation situations.
 - In an atmosphere filled with toxic gasses (such as hydrogen sulfide, sulfurous acid, nitrous acid, chlorine, ammonia, etc.).
 - Being exposed to direct sunlight, ozone, ultraviolet ray, or radiation.
 - · Being exposed to acidic or alkaline solutions.
 - Under severe conditions where vibration and / or mechanical shock exceed the applicable ranges of the specification.
- 3. Storage time:
 - · Before unseal: within 1 year after delivery
 - After seal: within 1 month from opening

1									
	Size Code	A±0.20	B±0.20	W±0.30	F±0.10	E±0.10	P±0.10	t±0.10	T±0.20
	0609	7.0	7.0	16.0	7.5	1.75	12.0	0.4	10.0
	0811	8.7	8.7	24.0	11.5	1.75	16.0	0.4	12.0
	0812	8.7	8.7	24.0	11.5	1.75	16.0	0.4	13.0
	1012	10.7	10.7	24.0	11.5	1.75	16.0	0.4	13.0-13.5





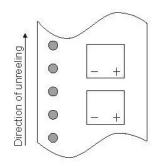
REEL



DIMENSIONS units (mm)

Size Code	W1±1.00	W2±1.00	Qty./Reel
0609	18.0	22.0	800
0811	26.0	31.0	500
0812	26.0	31.0	500
1012	26.0	31.0	500

POLARITY





061421