Mounting Option
.128 (3.25) Dia. Mounting Holes

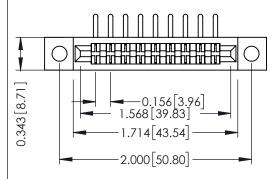
**Contact Detail** 

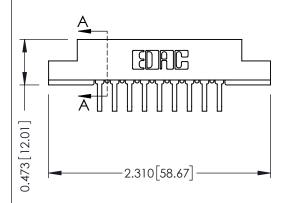
90 Degree Bend (Code 422 and 440 Contacts) .156 [3.96] Contact Spacing x .200 [5.08] Row Spacing THIS IS A C.A.D. GENERATED DRAWING DO NOT MAKE MANUAL REVISIONS TO MAS

ER.

1220E NOMBER

ORIGINAL





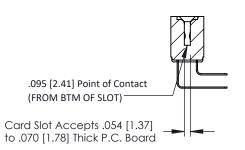
## **See Accompanying Pages for:**

- Contact Bend Details
- Mounting Options

## SECTION A-A

307 ENG MASTER
DATE: AUG. 11/09

SHEET 1 OF 3



J.LEE

307 Assembly

NTS

307 / 357 Card Edge Connector Part Number: 357-018-458-202			А
			D
			С
	EDAC INC	THESE DRAWINGS AND SPECIFICATIONS ARE THE PROPERTY OF EDAC INCAND	S
	TORONTO, ONTARIO	SHALL NOT BE REPRODUCED, OR COPIED OR LISED AS THE BASIS FOR THE	D
YOUR CONNECTION TO	QUALITY & SERVICE	MANUFACTURE OR SALE OF APPARATUS WITHOUT WRITTEN PERMISSION.	



