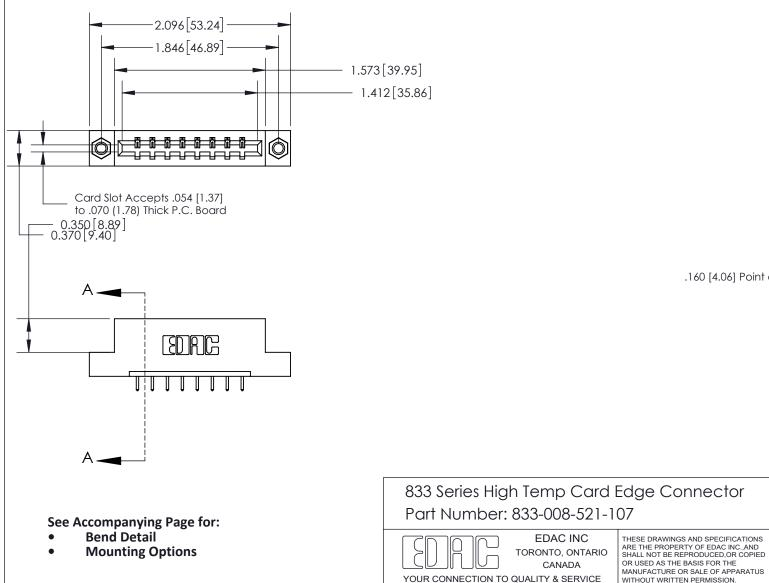
Mounting Option


07-M3-0.5 Metric Threaded Inserts

Contact Detail

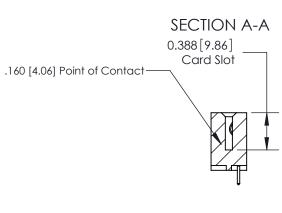
521-P.C. Tail .025 Sq.(0.64 Sq.) - Tail LG=.150(3.81) .156 [3.96] Contact Spacing x .200 [5.08] Row Spacing



THIS IS A C.A.D. GENERATED DRAWING DO NOT MAKE MANUAL REVISIONS TO MASTER.



1



or	ACAD REFERENCE NO.	833 ENG MASTER	
	DRAWN: J.LEE	DATE: OCT. 14/09	
	CHECKED:	DATE:	
ICATIONS INC.,AND DR COPIED HE PPARATUS N.	SCALE: NTS	SHEET	1 OF 3
	DRAWING NUMBER		ISSUE
	833 Assembly		1



