
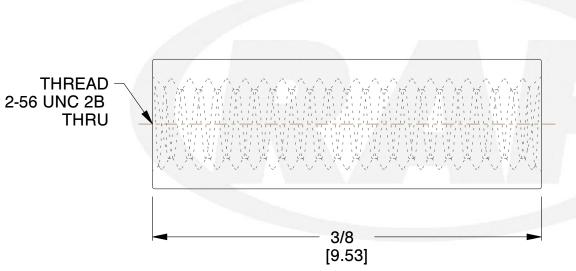
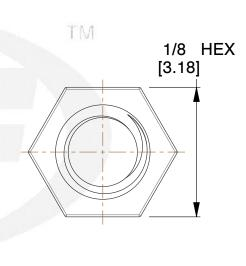
REV	CHANGE	DATE	DRN	СНК
	Drawn	01/31/16	SJ	Т







NOTES:

- 1. Material: Stainless Steel
- 2. Finish:
- 3. ASME Y14.5M 2009
- 4. All Drawing Dimensions are in Inches [mm]5. Unless otherwise specified; Edge Breaks, Radii or Countersinks 0.005-0.015



95 Silvermine Rd.,Seymour CT 06483 Tel: 203-888-2133,Fax: 203-888-9860

This Drawing is the Property of RAF. It contains confidential, proprietary information that is RAF property. Do not disclose to or duplicate for others except as authorized by RAF.

TOLERANCES				
ALL DIMENSIONS ARE INCHES				
(UNLESS OTHERWISE SPECIFIED)				
METALLIC				
LENGTHS =: 6 INCHES ± 0.005</td				
LENGTH >: 6 INCHES ± 0.010				
DIAMETERS: ± 0.005				

NON-METALLIC LENGTH: ±0.010 DIAMETERS: ± 0.010 INTERNAL THREADS:
MINIMUM THREAD DEPTH

COMPONENT	STANE	STANDOFFS		
		SCALE		
		9.00		
1/8 HEX FEMALE STAN	NDOFFS	SHEET		
	150110	1 of 1		