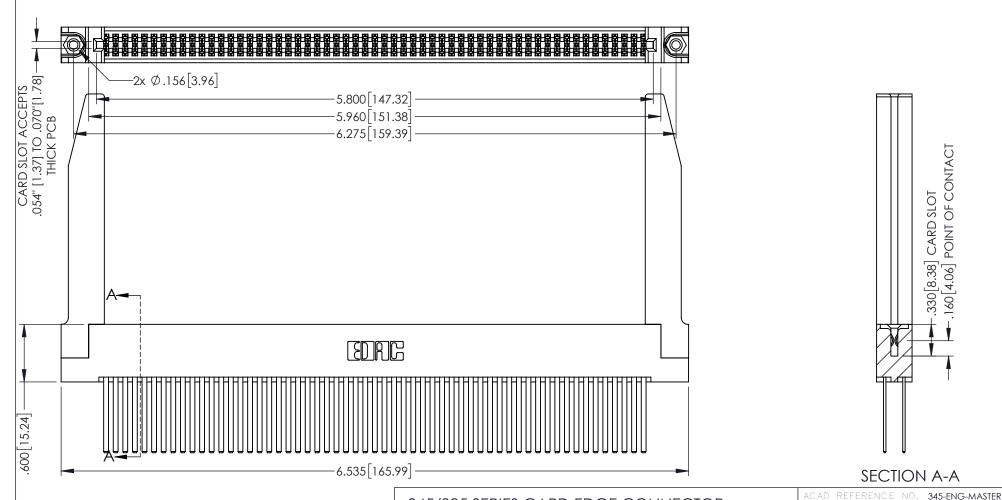
<u>Contact Dimensions:</u>
544-Wire Wrap .050x.025(1.27x0.64) - Tail LG=.750(19.05)
.100 (2.54) Contact Spacing x .200 (5.08) Row Spacing

160 [4.06] POINT OF CONTACT

330[8.38] CARD SLOT

1



345/395 SERIES CARD EDGE CONNECTOR PART NUMBER: 345-114-544-278

YOUR CONNECTION TO QUALITY & SERVICE

|   | DRAWN: R.STA.MONICA | DATE: <b>MA</b> | Y.16/2017 |
|---|---------------------|-----------------|-----------|
|   | CHECKED:            | DATE:           |           |
|   | SCALE: 1:1          | SHEET 1         | OF 2      |
| 0 | DRAWING NUMBER      |                 | ISSUE     |
|   | 345-ENG-MASTER      |                 | 1         |

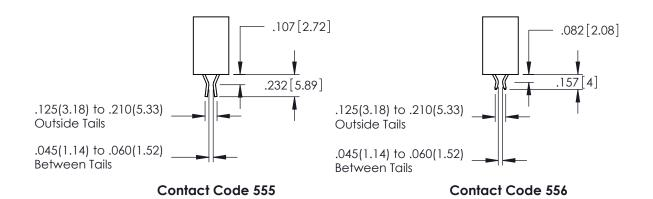
**SECTION A-A** 

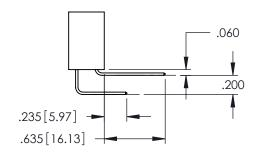
CONTACT MATERIAL; COPPER TIN ALLOY

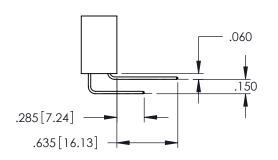
CONTACT PLATING: GOLD ON THE MATING AREA, TIN PLATING ON THE CONTACT TAILS, NICKEL UNDERPLATE

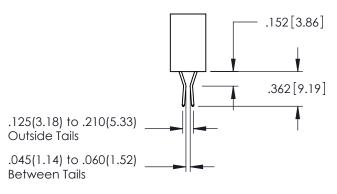
INSULATOR MATERIAL: THERMOPLASTIC PBT BLACK, UL 94V-0











**Contact Code 558** 

Contact Code 559

**Contact Code 560** 

INSULATOR MATERIAL: THERMOPLASTIC POLYESTER, UL 94V-0

DAP MATERIAL AVAILABLE UPON REQUEST

CONTACT MATERIAL; COPPER ALLOY CONTACT PLATING: GOLD ON THE MATING AREA, TIN PLATING ON THE CONTACT TAILS, NICKEL UNDERPLATE

## 345/395 SERIES CARD EDGE CONNECTOR CONTACT CODE 555,556,558,559,560 DIMENSIONS

YOUR CONNECTION TO QUALITY & SERVICE

|    | THE |                  |  |
|----|---|------------------|--|
| c  | DRAWN: R.STA.MONICA                     | DATE:MAY.16/2017 |  |
| ٥  | CHECKED:                                | DATE:            |  |
|    | SCALE: 1:1                              | SHEET 2 OF 2     |  |
| ED | DRAWING NUMBER                          | ISSUE            |  |
| S  | 345-ENG-MASTER                          | 1                |  |

ACAD REFERENCE NO 345-ENG-MASTER